IMPROVING THE PRIVATE RENTED SECTOR: THE IMPACT OF CHANGES IN OWNERSHIP AND OF LOCAL AUTHORITY POLICIES

VOL III

Anthony Derek Howell Crook BA, MPhil, MRTPI

Thesis submitted for the degree of PhD in the Department of Town and Regional Planning, University of Sheffield, June 1989



IMAGING SERVICES NORTH

Boston Spa, Wetherby West Yorkshire, LS23 7BQ www.bl.uk

BEST COPY AVAILABLE.

VARIABLE PRINT QUALITY



IMAGING SERVICES NORTH

Boston Spa, Wetherby West Yorkshire, LS23 7BQ www.bl.uk

ORIGINAL COPY TIGHTLY BOUND



IMAGING SERVICES NORTH

Boston Spa, Wetherby West Yorkshire, LS23 7BQ www.bl.uk

TEXT CUT OFF IN THE ORIGINAL

THE DESIGN OF THE 1979 SURVEY OF PRIVATE RENTED ADDRESSES The Objectives of the Survey

Before the interview studies in 1980 with landlords and mobile households could be undertaken it was necessary, as an essential preliminary, to carry out a major sample survey of residential addresses throughout inner Sheffield in 1979 to identify private rented properties and to interview tenant households living in them. There were a number of reasons for this.

First a representative sample of private rented addresses, together with details of the ownership of these was required before the landlord survey could be done. A list of inner city landlords alone was insufficient, since the purpose of the interviews was to gather information from landlords about improvements they had carried out at, and their future letting policies towards, specific addresses, so that their actions and intended actions could be placed in the context of each individual There is however no adequate property in the sample that they owned. sample frame which provides a complete list of all private rented addresses. A number of existing sample frames were available, but their use was rejected because neither alone, nor in combination, would they have provided a list of all private rented addresses and would have been deficient to some extent in the information they contained about the landlords who owned the addresses. Amongst the partial lists considered were the records held by the Rent Officer of the addresses of regulated tenancies for which Fair Rents had been registered, records held by the Local Authority of the addresses of private tenants who claim a Rent Allowance, the register maintained by the Local Authority of Houses in Multiple Occupation, and the Local Authority's Rating Records.

Both of the first two would have yielded an incomplete list since the first did not embrace tenancies which were still controlled in 1979 (except in so far as rents were initially registered when any of these were decontrolled) and in any case the registration of rents for regulated tenancies is by no means universal, whilst the second covered only those addresses containing tenants who were both eligible and applied for a rent allowance. Not only would these lists have been incomplete as a frame of addresses but they were also likely to be biased.

Similarly the Register of Houses in Multiple Occupation covered only those multiply occupied addresses which had to be registered (the Local Authority did not require the registration of houses with a low level of multiple occupancy), and of those, it covered only those where the landlord had applied for the address to be entered on the Register. addition the Register contained houses which were no longer in multiple occupancy, whilst the ownership details recorded at the time of registration were not always up-to-date. Although the Rating Records do not identify the tenure of addresses as such (apart from those belonging to the Local Authority itself), a possible way of pinpointing private rented addresses, where the tenant is responsible for paying the rates, is to pick out those domestic rating hereditaments where the records contain different names for the owner and the person responsible for paying the rate demand. The Sheffield City Treasury however record only the name of the individual responsible for payment - sometimes a tenant, sometimes the owner and there is no way of distinguishing private rented hereditaments from owner occupied and others, using this as a sampling frame. it is possible to use the list of compounded schedules (i.e. lists of several properties held by one owner to whom one combined rate demand is submitted covering all properties in the same ownership), these only cover domestic hereditaments where the ratable value is less than £77 and for other properties the rate demands are only compounded at the request of the responsible person or organisation.

There was (and still is), therefore, in Sheffield, no sample frame which satisfactorily distinguished at the outset addresses containing private renting tenants, from addresses in all other tenures and which also included information about their ownership. In view of this, it was decided that the only way to obtain a representative sample of all private rented addresses was to carry out a 'sieve' survey, that is, to select a sample of addresses throughout the inner area, using doorstep interviews to establish the tenure of the addresses in this sample, and sufficient in size so that, after eliminating addresses in all other tenures, the sample would yield, allowing for non response, the number of addresses required. The ownership of the eligible addresses was ascertained by asking tenants to provide the interviewer with the name and address of their landlord or his or her managing agent, and whether the landlord was a relative or an

employer (and, if so, whether the tenant was required to occupy the address in order to carry out his or her job). It was made clear to the tenants in these interviews that they were being asked to give these details so that the author could get in touch with their landlords. When tenants said that they would prefer that this was not done, it was agreed that no contact would be made with the owner. No supplementary sources of information were used to identify ownership in cases where tenants either did not know or refused to divulge the name of their landlord.

For the purposes of this survey, addresses were defined as eligible if they were rented from, or provided rent free by, a private individual or company. Rented addresses which were excluded were those rented from the local authority, from Housing Associations or Charitable Trusts, from Co-ownership or Co-operative Housing Societies, from the University or Polytechnic, from the Area Health Authority, and those which, although rented privately, contained six or more boarders.

One of the primary objectives of the initial tenant household survey therefore was to select a representative sample of private rented addresses. In addition to simply collecting information about the owners of the sample, the survey was used to gather data for each sample address under a number of headings: the number of rented accommodation units; the number of households present at the time of the fieldwork; the state of repair of the address, measured by a survey of deficiencies to its external condition (in addition certain environmental attributes of the address's immediate location were measured); the number of rooms amenities available to each household and in multiply occupied houses the extent to which rooms, amenities and circulation space were shared, together with an assessment of the degree to which amenity provision matched local authority standards; the composition and type of each household present at an address, together with data on the economic activity status and occupation of each household member, the previous housing history of those members of a household who had moved together to an address in the previous five years; the income of the head of the household and the total income of all household members; the rent paid by the household; the nature of the tenancy - furnished or unfurnished, controlled or regulated; for regulated tenancies the basis upon which the rent was fixed and for those which had previously been controlled tenancies, the basis upon which the tenancy had been decontrolled.

The need for this initial survey was also dictated by the requirements of the studies of households moving into and out of the stock of private rented accommodation. If the follow-up study of a sample of tenants quitting their houses was to be successfully carried out, it was necessary, first of all, to establish an initial panel of tenants sufficient in size to 'generate' an adequate number of moves over the study period for the purposes of the exercise. Information subsequently collected about those who moved could then be placed in the context of the data previously gathered in an initial survey from all panel members about their previous housing history and their preferences for alternative tenure and plans for moving, thus enabling, inter alia, the identification of constraints placed in the path of those unable to realise their preferences. Accordingly, tenants were also asked about their preferences during the course of the initial household survey.

It was equally important that the initial panel was large enough to ensure an adequate number of vacancies in the sample of addresses over the study period, for the purposes of the survey of households moving into these properties. Moreover, it was essential to collect information from tenants on an initial survey which would subsequently allow these vacancies to be identified as they occurred (thus reducing the need to rely solely on a complete call back at all addresses at a later stage in order to identify households who were new to the address) and to enable the addresses to which the original tenants had moved to be traced.

A variety of 'vacancy alert signals' and 'tracing systems' were employed in these studies. They relied to a large extent on information provided by the members of the initial panel and included the use of electricity board records, tracing those who moved into local authority housing by 'flagging' the files of panel members who were on the Council Waiting List, using student records for members of the panel who were University

or Polytechnic students, using City Treasury records of changes in the names of persons responsible for paying rates, and contact names given by panel members who had agreed that such third parties could be approached for forwarding addresses.

Above all, in addition to its importance for the identification of a sample of addresses and its owners, establishing the panel for the movers surveys and setting up the associated systems for pinpointing vacancies and tracing panel members who moved, the survey was designed to collect information which could be used in conjunction with the results of the subsequent surveys. To give just one example: information from the initial survey about rents, the provision of amenities and the state of repair of a property could be linked with information provided by the owner about past investment in repairs and improvements and stated intentions about future letting policy; the study of households moving into a property when a vacancy occurred disclosed exactly what the owner actually did do with the property if it became vacant, as well as showing what changes took place to the address in terms of improvements and repairs prior to being sold or relet as well as any changes to the rent charged for the accommodation if the owner decided to take on a new tenant.

Survey Area

The sample of households was drawn from the inner area of Sheffield. The inner area defined by the Local Authority (LA) for the purposes of planning its own Inner Area Programme was adopted for the purposes of the survey. The boundaries of this area were defined by the LA from an analysis of data gathered by its Corporate Management Unit about household deprivation throughout the City (See Figure 3.1 in Chapter 3). This information was collected by a postal survey sent to all addresses in the City when electoral registration forms were delivered in 1977. The area delineated by the LA is extensive, containing, on 1977 estimates, 53% of all households in Sheffield, although higher proportions than this of deprived households live within it, e.g. 79% of households lacking a bath at the time of the 1977 survey.

Taking such a large area meant that the scale of the 'sieve survey' approach used to identify private rented addresses and households, was a substantial one, simply because it includes areas where private rented housing is in a substantial minority, compared with other tenures. alternative approach would have been to limit the survey to areas where the size of the private rented sector was such that it was the majority tenure amongst the private sector, given that effective ways of identifying addresses rented from the local authority could be found, and those addresses eliminated from the sampling frame in advance of the fieldwork. If the survey had been confirmed to such areas, it would have reduced the amount of interviewing required in total in order to identify just those in the private rented sector. Such an approach was adopted by the Office of Population Censuses and Surveys in the 1976 Attitudes to Letting Survey which sampled addresses in Wards, where in 1971 the private rented sector accounted for over half the private sector and where at least 5% of all households were in the private sector (Paley, 1978).

This approach was rejected on two grounds. First, a sample drawn from these Wards in Sheffield would, on the evidence of 1971 Census data, not have contained a sample representative of all private rented households. For example the four wards in Sheffield defined on this basis contained only 25% of all such households, and only 20% of these rented furnished accommodation. In fact the majority of furnished rented households were be found outside these Wards in the rest of the particularly concentrated in the inner western suburbs where there exists a concentration of large Victorian and Edwardian houses, which readily lend themselves to conversion into bedsitters and flats. There were also contrasts between these Wards and the rest of the inner area in the level basic amenities possessed by households. For example. households renting unfurnished accommodation in the four Wards lacked or shared a bath in 1971, compared with 61% in the rest of the inner area. It was because of the existence of contrasts like this, that it was felt that a sample of addresses representative of the rented sector in the inner city as a whole would have to be drawn from the entire area, and not just from those parts of it where private renting, in 1971 at least, predominated.

Second, if the full range of hypotheses about the effects of local authority policies on landlords' actions and intended actions was to be tested, it was essential for the sample to contain addresses subject to different types of local authority policy. Had the survey been restricted to the 'core' renting Wards it would, for example, have excluded t he majority of addresses let as bedsitters and flats, whose owners have had, potentially at least, to comply with local planning and housing policies towards the control of, and standards within multiply occupied houses. had the survey been restricted to 'core' areas it would have excluded two of the four Housing Action Areas and six of the nine General Improvement Areas declared by June 1979. It would also have meant that the sample would have been drawn from areas where the LA's slum clearance programme had been concentrated - 70% of families rehoused by the LA from clearance areas between 1971 and 1975 came from the four Wards - and a sample of addresses drawn from this area would therefore have been taken from a part of the inner area still undergoing significant clearance and redevelopment action, suffering from the blight associated with this and an area with a lower environmental standard.

Since one of the main objectives of this research was to examine the effects which local authority policies have on landlords' decisions about improvement and reletting a representative sample of addresses it was essential, if the impacts of all the different policies concerned were to be investigated, to ensure that the sample contained sufficient addresses subject to each of these policies, e.g. that it included addresses in General Improvement Areas and these subject to regulations about Houses in Multiple Occupation. It was also important that the sample addresses were representative of the different house type and house conditions to be found in the private rented sector and also that they were drawn from an area wide enough to reflect the variations in environmental conditions and in the balance between private rented and other tenures which are to be found within the inner city and which provide a context within which landlords' decisions are made.

By taking the inner area defined by the LA these conditions could be satisified. For example, the area contains all declared General Improvement Areas (GIAs) and Housing Action Areas (HAAs), a large number of the

addresses removed by the local authority in 1975 from its slum clearance programme, and covers those parts of the city where most furnished lettings and multiply occupied houses are located.

The area from which the sample was drawn contains a substantial number of local authority housing estates - addresses which it was, however. possible to exclude from the sample frame at the outset. contained addresses in the LHA's slum clearance programme - addresses either already the subject of compulsory purchase orders, or included in programmed clearance areas. It was decided to exclude these addresses for two reasons. First, private rented addresses within clearance areas have only a limited life; information about landlords! attitudes towards letting and improvement of this short life property was not therefore of central interest to the research. Second, since the addresses concerned did not form part of the long term private rented stock and since the majority of tenants in them were to be rehoused by the LA. any work carried out to examine the pattern of household movement into and out of these addresses was likely to provide information of only marginal interest in relation to the key concerns of the movers surveys. In 1979 the LHA was completing its fifth five year clearance programme. Analysis of LHA files showed that, at June 1979, there were 3,340 addresses within the inner area which had either already been the subject of compulsory purchase, or were included in the programme for representation up to 1981. Apart from selective clearance in isolated cases no further clearance programmes in the private sector were envisaged at the time. It was estimated that 1,140 of these were privately rented. It is important to emphasise that it is only the addresses concerned that were eliminated from the survey - houses to be left standing where only part or (more usually) one side of a street was to be cleared were included in the sample frame from which the survey addresses were drawn.

Sample Frame

Given that the object of this initial survey was to identify a representative sample of private rented households for the panel for the movers surveys and a representative sample of lettings for the survey of landlords, the procedure adopted was to select a sample of rating

hereditaments and to interview <u>all</u> households present in the hereditaments sampled in order to obtain an unbiased sample of households, as well as a representative sample of lettings.

In deciding upon a sample frame of addresses there was a choice between the published Electoral Register and the Valuation Lists. The Electoral Register can, with care, be used to draw a sample of addresses, for although it is a list of persons eligible to vote, it is more complete as a frame of addresses than of such individuals. Nevertheless it is still an incomplete list of addresses. It omits those in which no members of the household or households present are eligible to vote, those in which all members of the household who are eligible have failed to register, and those which were empty or under construction at the time the register was but into which people subsequently move. It is likely that these missing elements in the frame are more likely to arise in areas of the inner city where there are considerable numbers of households in multiple occupation. Thus using the Register as a frame could potentially have biased the sample against such households. Permission was not however sought to use the records of the Electoral Registration Officer which include details of such empty addresses, etc. One of the strengths of the Register as a sampling frame is that the addresses within it are listed by Ward and Polling Districts. Had the sample design adopted been a multi-stage cluster design, based on these as primary sampling units, the the fact that addresses are listed in this manner would have been an argument in favour of its use, despite its other disadvantages. A cluster design was not, however, chosen. Finally, the Register contains no details of the tenure of an address. It would therefore have been possible to eliminate addresses belonging to the local indirectly, only by a combination of omitting Polling Districts falling entirely within local authority housing estates and comparing addresses on the Register, with the LHA's records of Council houses in all other cases.

The Valuation List is the main record of property within the LA's area and is open to public inspection. A number of, largely practical, issues stood in the way of using this. First the List is not compiled annually: deletions and additions of hereditaments are recorded on separate additional pages as information about these changes is received by the LA from the Inland Revenue. In addition there is some time lag between the

change actually occurring (i.e. new building or demolition of property) and an insertion or deletion of records on the List. Second addresses are arranged by alphabetical order of street names within each of the nine of the LA's rating districts (one for the central area and eight segments each reaching out to the City boundary from the centre). Since the sample was to be drawn from only the inner area of the City, both the geographical arrangement of the list and the fact that amendments are separately listed meant that sampling from the list would have posed considerable practical difficulties.

It was however possible to devise a suitable method of surmounting these difficulties. The City Treasury have a computerised list of all rating hereditaments and this Property Record File is an up-to-date list of all such rating units. Therefore new properties are inserted into the file in the correct address sequence and demolished property is excluded from the file. The City Treasurer agreed to extract a list of all domestic addresses falling within the sample area from the File, together with all the non-confidential information about these addresses held on it. In extracting these addresses from the record it was automatically possible to exclude from this frame all domestic hereditaments belonging to the LA as well as other residential hereditaments which were closed, i.e. empty and not subject to rating, since the file contained codes indicating local authority ownership and closed properties.

In order to restrict the extraction of addresses to the sample area, the following procedure was followed. There are two geographical codes in the file - the postcode and a code for each street. It was only feasible to use the latter to identify addresses falling within the sample area, since not all records had a postcode attached to them. The City Treasury provided a list of the computer codes for all the streets within the City This listing was used in conjunction with street maps of the inner area to produce two lists of the codes for the streets which are within the sample area. The first was a list of streets which contained addresses within GIAs, HAAs and addresses removed from the slum clearance programme since 1975. The second was a list of the remaining streets within the inner area. The City Treasury used these lists to produce two magnetic tapes, one for the streets in each list containing the records of all residential hereditaments which were neither in local ownership nor closed. The records on each tape were listed by alphabetical order of street within each of the nine rating districts. The tapes contained the records of residential hereditaments only. They excluded the records of mixed hereditaments, i.e. those where commercial and residential uses are combined in one rating unit - flats above shops, for example. These were thus excluded from the sample, but where flats over shops are separately rated then they were automatically included in the sample frame.

The use of hereditaments as a sampling frame poses a number of issues for a sample survey, and these arise from the fact that a large old house may be classified as more than one hereditament. This decision is a matter for the rating authorities and whilst, in most cases, a hereditament will be the same as a dwelling (as defined in the censuses), this will not always be the case. There will be some circumstances where a household occupies more than one hereditament and in these cases such households have a more than equal chance of getting into the sample. Where a large house is split into more than one dwelling and occupied by more than one household the house can contain one or more rating hereditament, depending on the rating authority's decision in the particular case. Consequently an old house converted into three flats could comprise one, two or three hereditaments.

Because of this, it was essential, if the survey was to obtain an unbiased sample of households, for all households present in a sampled hereditament to be interviewed. When a house contained flats which were separately rated then each had its own chance of being picked in the sample. When such flats appeared in the sample then an interview was conducted only with the household (or households) occupying the sampled flat, and not with households present in other flats within the building. Where a house contained flats which were not separately rated, then the only chance a flat in such a house had of appearing in the sample occurred when the hereditament was sampled in the whole house. Consequently when a hereditament contained a number of flats within it, the households present in all the flats in the house were interviewed. In this way it was possible to ensure that each flat and bedsitter had an equal chance of into the sample. Interviewers were given very precise getting instructions about this. In most cases, where flats were separately rated the Property Record File contained an exact description e.g. 'Flat 1, 107

Blank Street', but there were cases where three separately rated flats would all be labelled '107 Blank Street'. When such a hereditament was picked in the sample, the adjacent records were therefore similarly labelled. This was noted and interviewers were instructed to call at only one of the flats. Thus when the flat was separately listed and described the interviewers were explictly told not to include the other flats, when they were separately listed, but not separately labelled, in the Record, interviewers were instructed to call at one of the flats, but where flats were part of a larger hereditament, and therefore not separately listed, interviewers were instructed to carry out interviews at all flats within To make quite sure that this happened, interviewers the hereditament. were instructed to contact the author and assistants, when they were out in the field and found that one of their quota addresses labelled simply as '107 Blank Street' contained a number of bedsitters or flats, to find out whether or not they should conduct interviews at all the flats. records were then checked to see if these were separately listed or not, and instructions given to interviewers accordingly.

Sample Design

Given that the sample was to be drawn from the whole of the inner area and not restricted to the 'core renting areas', consideration was initially given to adopting a multi-stage design based on geographical clusters. This would have involved using Enumeration Districts, or groups of districts, within the sample area as primary sampling units, selecting 'n' of these with probability proportionate to the size of the total private sector in 1971 and sampling a constant number of addresses from each sample district, thereby giving each address an equal chance of selection. One of the benefits of 'cluster designs', compared with systematic designs is that sampled addresses are taken from a few selected parts of the study area, rather than taken systematically, using a uniform sampling fraction from throughout the whole of it, thus permitting, for a given sample size, a reduction in time fieldworkers spend in travelling between scattered addresses, and returning to carry out call backs at even fewer locations on occasions where contact has not been established at the first or a subsequent call. In this way each interviewer has a substantial batch of addresses in a single area and costs in time, money and inconvenience in travelling between addresses can be kept within acceptable limits.

Two considerations prevailed ultimately against the adoption of such a First a cluster or multi-stage design which had the objective of reducing interviewers' costs would have a few clusters, with a large sample taken from each one. This in itself would be likely to impair the precision of the sample and increase sampling error. This is because the addresses and households in any one cluster are likely to be homogeneous. By selecting only a few clusters there is a risk, therefore, sample would exclude addresses and households in parts of the inner area which had different characteristics, compared with those in the areas selected by a cluster or multi-stage design, in a way which would not systematic sample throughout the study fieldworkers' costs been a major factor, it was recognised that a design on such lines would, however, have permitted a larger sample size to be achieved within budget constraints than with a systematic sample, and that this, in itself, could have increased the precision of the sample. was, nevertheless, concluded that, in order to avoid the risk that a sample taken from a few clusters would not be representative of the inner area as a whole, an efficient design would have to involve the selection of a larger number of small clusters with a compensatingly lower number of addresses taken from each one. This would have reduced the benefit of savings in fieldworkers' costs that such a design can achieve.

The second consideration, however, was that fieldworkers' costs and inconvenience in reaching sampled addressees would not be a Subsequent calculations of the size of the sample required constraint. for the 'sieve survey', confirmed that the sampling fraction involved meant that addressees in interviewers' quotas would be close together if a systematic sample were adopted and that, as a result, travelling to them be quite manageable. As a later section of the Appendix demonstrates, the fraction used throughout most of the inner city survey area was 1 in 11 of the hereditaments. Since it was concluded therefore that these costs were not going to be a crucial issue the choice between a or multi-stage design (whatever the number of clusters cluster, selected), with a larger sample and a systematic sample with a smaller sample did not arise, and it was decided, therefore, to dispense with a multi-stage design, to draw a systematic sample from throughout the survey area and so avoid the risk that the potential unrepresentativeness of a multi-stage sample would pose.

Attention was also given to questions of stratification and of disproportionate sampling between strata. In considering the necessity for stratification, the aim was to ensure that addresses subject to different LHA policies were correctly represented in the sample. In considering the necessity for variable sampling fractions, the aim was to ensure that addresses subject to certain kinds of LA policy were represented in adequate numbers to give efficient cell sizes for subsequent statistical analyses when making comparisons between strata.

Thought was given to stratifying the sample frame into strata of addresses, each stratum subject to different LHA policies. This could be achieved by classifying addresses according to whether or not they had been affected by particular policies, e.g. whether or not the address was a registered House in Multiple Occupation; was in an improvement area; was an address on which an improvement grant had been paid for works carried out; was an address on whose owner a compulsory improvement notice had been served. Addresses in each classification would form a stratum. A sample would then have been taken from each stratum. If the same sampling fraction were used in taking the sample from each stratum, this would ensure that the different strata (registered HIMO's, addresses in GIA's and the like) were correctly represented in the sample as a whole. This approach was partly, though not entirely, rejected. A number of factors were relevant to the decision.

First, a systematic design based on a sample frame of address is automatically stratified for certain types of local authority policy - those that are geographically defined, like GIAs and HAAs. A sample drawn from a frame of addresses listed by streets will therefore, subject to the absolute number of addresses in these areas and the sampling interval, contain properties in improvement areas in their correct proportion since the effect of the play of chance on their appearance in the sample is minimised.

But other policies are not spatially defined in this manner, restricted in their application to particular streets. They apply to properties throughout the whole of the inner area and, although in their application, they may have an effect only on properties in a certain locality, their implementation is not dependent on the property's location as such, but rather on a whole host of considerations related to the property, tenants and owner. Stratification can therefore be used to ensure that properties which have been, for example, the subject of compulsory improvement notices, form one particular stratum so that, in drawing the sample, the effect of chance on their appearance in the sample is reduced and thus they are therefore represented in the sample in their correct proportion. This may be particularly important for policies which have been applied to only a limited number of properties for, without stratification, there will be a chance that these addresses will not appear in the sample correctly.

Despite this consideration, the second reason for not stratifying the sample in this manner, was the practical difficulty of doing so. The sample frame contained no information relevant to such a stratification and it would have been necessary to specially 'flag' the addresses to indicate whether or not they had been the subject of a particular policy. Initial investigation of the time taken to identify from LHA records specific addresses which had received improvement grants or on which compulsory improvement notices had been served since 1963, confirmed that this would have been an extremely time consuming task. It would have meant that the hereditament codes on the copy of the LA's Property Record File for each address affected would have to be identified, additional codes added to the file indicating the relevant policy which had affected the address, and a new file created, stratifying addresses by policy type. Since any one address can be the subject of more than one policy this would have had to involve combinations of stratification factors to produce multiple stratification.

Nevertheless, notwithstanding these practical problems, it was recognised that it would have been necessary to do this if the sample size for the survey had been lower than that intended and if the number of 'cases' for particularly policies had been small. In either case there was a risk that, without stratification, the play of chance would have yielded a

sample where addresses subject to each of these different policies were not correctly represented. In fact, as later paragraphs describe in greater detail, a sample of just over 2,000 households was required for the survey, being approximately 13% of private renting households in the In addition the examination of case records from LHA files demonstrated that the number of addresses which had been affected by LHA policy was considerable for all types of policy. There were, for example, 10,700 notices issued under the Public Health Acts between 1970 and 1977, 560 compulsory improvement notices served between 1976 and 1979 alone. 1.340 notices served on owners of Houses in Multiple Occupation between 1962 and 1977, over 900 registered Houses in Multiple Occupation, and 5.500 improvement grants paid to private landlords between 1970 and 1978. (Extracted from files of the City's Housing and Environmental Health Departments). The third reason therefore for rejecting stratification on these lines, was that, given the sample size, and sampling fraction and given the number of cases where an address had been the subject of LHA policy, it was felt that a systematic sample would furnish a sample of addresses correctly representative, not only of all types of households, properties, and their environmental contexts, but also of addresses subject to different policies.

It was however considered essential to stratify the sample frame in order to permit disproportionate sampling of addresses in GIAs, HAAs and addresses removed by the LHA from its slum clearance programme and to draw a proportionately larger sample from these strata than from addresses in the rest of the inner city. It was possible to stratify the Property Record File quite simply for this purpose, since it did not involve quite the same exhaustive process of searching LA records and then manipulating the sample frame, as would have been necessary had the frame been stratified for a more extensive range of LHA policies. The stratification was readily carried out, first by the prior identification of streets which contained addresses in improvement areas and those inner city addresses taken out of the clearance programme since 1975, when a major review of the programme was undertaken by the LHA. The rating records of all the addresses in these streets were copied from the City Treasury's Property Record File onto one of the two magnetic tapes provided by the City Treasurer. Second, the specific hereditaments which made up these strata were then identified and the sample drawn accordingly - the details are described in subsequent paragraphs.

Disproportionate sample of these addresses was necessary to ensure that the achieved sample contained an adequate number of addresses in each of strata, thus yielding efficient cell sizes for differences between them. One of the objects of the survey of landlords was to investigate the impact of area improvement policies on their decisions and to find out, for example, what effect these have had on the improvement of private rented property. One of the methods which was adopted for examining the impact of area improvement policies was to compare the scale of improvement carried out to properties in HAAs by their owners, with that done to properties which were at one time, but no longer, in the LHA's slum clearance programme, i.e. to use the findings from the landlord survey about improvements undertaken by owners to 'ex clearance' property as a control, when testing the impact of HAA policy on improvement work. All the addresses concerned - both HAA and 'ex clearance' were, until 1975, included in the clearance programme. After 1975, these properties had been excluded from the programme and some subsequently declared as HAAs. Comparison between the extent of subsequent improvement done by landlords to properties in HAAs and to properties exempted from clearance, but not included in HAA declarations, was used to test the hypothesis that HAA policies led to more improvement being undertaken than would otherwise be the case, using the information provided by the household survey and by landlords about improvements to 'ex clearance' properties as a control. Thus, addresses in HAAs form an experimental group and ex clearance ones form a control group, with addresses and owners matched, the essential difference being that the benefits of HAA policies (at the time of the 1979 survey) such as 75% grants, applied to the former but not the latter. The effect of the policy can be tested by comparing the two strata.

For this and other tests to be done, however, it was necessary to ensure that the sample contained enough HAA and 'ex clearance' properties. subsequent section discusses the reasoning behind the total sample size chosen for the initial survey of private rented addresses. This was very much determined by the panel size required for the movers surveys. achieve this a sample of 1 in 6 hereditaments would have been necessary. Had this been adopted for all addresses, then insufficient private rented addresses would have been identified in HAAs and amongst 'ex clearance' properties for the purposes of the types of tests envisaged. details of the number of addresses involved is discussed below. If. however, a l in 6 sample had been drawn for all strata this would have vielded, given non response, only 60 addresses in HAAs and 50 which were 'ex clearance', and since some of the latter would have been excluded more recently than 1975, they will be less suitable candidates for inclusion in It was considered unlikely that tenants at all the the control group. addresses identified would divulge or know the name and address of their landlords. There would also be a degree of non reponse in the subsequent survey of the landlord owning these properties. Both of these were likely to reduce the number of addresses about which information would be obtained from landlords. It was also necessary to control, in the analysis, for variables which are not automatically controlled in the matching of the experimental and control groups, and therefore to test whether any differences between them were explained by these and not by the HAA policy itself (for example, by any difference between the grouped sizes of landlords, which itself is correlated with improvement activity, or by any difference in the degree to which compulsory powers were used by the LHA between the two areas). In view of these factors, it was considered that the number of observations obtained from a 1 in 6 sample would be insufficient and that a higher sample should be drawn from these strata if there were to be sufficient addresses for analytical purposes.

Similar arguments prevailed in the context of addresses in GIAs. It was decided therefore to stratify the frame into four strata: addresses removed from clearaace since 1975, in GIAs, in HAAs and in the rest of the Inner City, and to adopt a disproportionate sampling design, by drawing a larger sample proportionately from the first three than from the rest of the Inner City. It was considered safe, and also more practical, for the

reasons explained above, not to define separate strata for the rest of the Inner City in terms of LHA policy because the survey would identify, for example, addresses which were registered Houses in Multiple Occupation not only in their correct proportion but in sufficient numbers for the purposes of the subsequent landlord survey. The next section describes in more detail the sample sizes involved.

Sample Size

The number of sample hereditaments required for the initial tenant survey was dependent on five factors:

- (i) the number of achieved interviews needed with tenant households in order to set up a panel sufficient in size for the purpose of the movers surveys.
- (ii) the number of lettings required for the landlord survey was based, not on a sample of landlords irrespective of the number of properties they owned, but on a sample of lettings identified in the course of the tenant survey; subsequently the owners of these lettings were to be interviewed about their policies and attitudes towards improvement and letting in respect of each of the lettings in the sample that they owned, thus enabling evidence about policies and opinions to be set in the context of the proportion of lettings owned by landlords expressing these views.
- (iii) the degree of non response in the initial tenant survey, movers surveys and landlord survey and the anticipated degree of success in identifying ownership of sampled lettings prior to the interviews with landlords and in identifying vacancies and tracing movers during the movers' surveys.
- (iv) the ratio of households to addresses.
- (v) the proportion of privately rented to other tenures within the study area.

The last factor was crucial in determining the scale of the initial survey. Once decisions were taken about factors (i) and (ii) above, the tenure balance determined the number of addresses in total which had to be visited by interviewers, in order to ascertain which ones contained private tenants eligible for interviews as tenant households. The critical ratio was in fact that of private renting households to other private sector households, since the sample frame of residential rating hereditaments obtained from the City Treasury excluded all domestic rated addresses owned by the local authority, both those on Council estates and isolated sundry properties elsewhere in the inner city. This meant that interviewers would be calling only at private sector addresses and 'eliminating' from the survey owner occupied, and a limited number of other rented, but not eligible, (Housing Association, etc) addresses.

Information on the tenure of households for the study area at the time of the survey did not exist. The boundaries of the LA's definition of the inner area does not correspond with Ward boundaries, enumeration districts or polling districts and it was possible only to assemble information about tenure for the Wards which fall wholly or largely within the inner area. Prior to the start of the research, the only reliable information about tenure was that from the 1971 Census Ward Library, since the 1977 Household Survey carried out by the LA had not included questions about tenure. Fortunately the unpublished Ward tabulations for Sheffield from the 1977/78 National Dwelling and Housing Survey (NDHS) became available before the survey was undertaken and this made it possible to base the survey's assumptions about tenure on reasonably up-to-date evidence.

At the time of the 1971 Census, the ratio between private renting households and owner occupiers was approximately unity (0.86:1). Before the NHDS data was obtained, an estimate of the change which had taken place to this ratio was made on the basis of data on demolitions extracted from LA records and national estimates of the trend in sales of privately rented housing. A ratio of 1:2 in 1978 was projected. The NDHS data for Sheffield's inner area Wards confirmed this estimate (0.92:2).

Appendix Table 1 shows that the numbers of households renting from private landlords had dropped considerably from the time of the 1971 Census to the time of the 1977/78 NDHS sample survey. The figures for the row in the

Table labelled 'Inner Area' are for Wards which are entirely or largely within the area. The 1978 data (the NDHS data approximates to end of 1977) has been extracted from the special tabulations provided for the LA from the NDHS. These are grossed up sample figures, which allow for non response in the survey, and are subject to sampling error. There are also some differences in the definition of 'household' adopted by the Census and the NDHS and this, together with the sample error should be borne in mind in looking for trends. In effect the NDHS defintion of a household is wider with respect to eating arrangements than the 1981 Census and it is likely that this approach classifies the population into fewer (and larger) households. Nevertheless, having said that, the figures do indicate that a substantial drop in the number of unfurnished tenancies had occurred.

APPENDIX TABLE 1

HOUSEHOLDS IN SHEFFIELD 1971 AND 1978; OWNER OCCUPIERS AND PRIVATE RENTING

•	1971			1978		
Area	Owner Private Renters Occupiers Unfurnished Furnished		Owner Private Renters Occupiers Unfurnished Furnished			
Inner Area	37,995	26,995	5,742	38,036	12,356	5,036
Rest of Sheffic	eld 42,611	9,440	666	46,064	6,444	1,064
Sheffie	eld 80,606	36,435	6,408	84,100	16,800	6,100

Sources:

1971 Census: Extracted from Ward Library for Sheffield MDC

1978 National Dwelling and Housing Survey: Extracted from Special Tabulations for Sheffield MDC

The private rented sector had declined by nearly 50% in the seven year period in the inner area, but the fall occurred almost exclusively, for sampling error, amongst unfurnished Consequently, whilst furnished accommodation accounted for only 21% of households in 1971, the proportion had risen to 41% by 1978. The decline in unfurnished accommodation is not only due to the sale of property by landlords to owner occupiers, or to the LHA and Housing Associations, but also to demolitions under slum clearance programmes. To obtain an estimate of this, the number of households rehoused from inner city clearance areas since 1971 was extracted from the LHA's monthly clearance rehousing records. Unfortunately, these do not contain any information on the previous tenure of those rehoused and the LHA themselves relied on census (and NDHS) data to make estimates and projections. On this basis approximately 7,000 households who rented their dwellings from private landlords were rehoused between 1971 and 1978, and their dwellings subse-This would suggest, as a rough approximation, that quently demolished. about half the decline in 14,000 households renting unfurnished accommodation privately between 1971 and 1978 can be attributed to slum clearance.

At the time of the NDHS, therefore, there were 55,428 households in the In order to make an estimate of the population of private sector. households, and the balance of tenure in the survey area for the period just prior to the initial survey, it was necessary to make some adjustments to the NDHS figures: this was done for two reasons. First, to take account of trends since the time of the NDHS fieldwork. Second, the NDHS data embraced the whole inner area; whilst the study area defined for the survey was to exclude addresses in active and programmed clearance areas. The number of renting households declined from the time of the NDHS because of continued clearance and because of sales by landlords. estimate only of the number of households involved in clearance up to July 1979 was made based on the LHA's clearance rehousing records. assumed that all households left the private sector. On this basis, 1,773 households were rehoused, leaving 53,655 private sector households in the survey area in July 1979. Of these it was estimated that 3,340 were living in addresses which had either already been represented for slum clearance or were on the future clearance programme, and of these, 1,140 rented from private landlords. It was estimated, therefore, that the

total households in addresses in the the private sector in the Wards which fell largely or wholly within the inner area was 50,314. Appendix Table 2 summarises the calculations involved.

It should be stressed that, despite the apparent accuracy of the figures, they are only approximations of the proportions of the two tenures within the private sector in 1978. Account was not taken of the reduction in rented households as a result of sales of properties by their owners either to sitting tenants or as a result of the sale of vacant properties and the transfer of the property to purchasing owner occupiers upon the death or move of an existing tenant. Furthermore, the area covered by the NDHS is larger than the survey area. Consequently the absolute size of the population of households shown in Table 2 is greater than that for the (slightly) smaller area covered by the survey, since they include the totals for wards which fall only partly within the study area. Moreover, the parts of the Wards, for which the totals are included, but which lie outside the survey area are almost exclusively areas of owner occupation and this has the effect of overstating the number of owner occupied households in the survey area. In view of this it was decided to assume that the ratio of private renting households to other private sector households was 1:2.

APPENDIX TABLE 2

EFFECT OF CLEARANCE ON SURVEY AREA HOUSEHOLDS

Households	At time of NDHS (a)	Rehoused from Clearance since NDHS (b)	Households still in Active and Programmed Clearance (c)	Total Private Sector Households in Inner Area (a-(b + c))
Owner Occupiers	38036	1216	2201	34619
Private Renting	17392	557	1140	15695
Total	55428	1773	3341	50314

Source:

⁽a) NDHS Special Tabulations

⁽b) + (c) Calculations made from LHA Clearance Records

The second factor determining the total number of addresses to be sampled was the size of the 'panel' of renting households required for the movers surveys. This in itself was dependent on: the number of panel households subsequently moving who were to be interviewed in their new houses, and the number of interviews required with households taking up the vacancies in panel addresses which these moves created; the rate at which the panel households were likely to move over the study period; and the success rate in identifying the movers, and, therefore, the vacancies, when they occurred, locating the new addresses of those who moved from panel addresses, and the response rate in successfully interviewing panel members who moved and those households who took up the vacancies in panel addresses.

It was decided that 200 interviews with households leaving the original panel and 200 with households moving into the addresses they vacated were required. It was considered that such sample sizes would yield sufficient observations of the types of households buying vacant properties landlords decided to sell, and of those taking up new tenancies in addresses which landlords decided to relet and provide, therefore, a representative sample of the changes taking place within the private rented sector as vacancies occurred. Similarly 200 interviews with those households leaving privately rented tenancies was considered to be large enough to get a representative sample of moves made by private tenants whether to buy their own home, take up a local authority tenancy or to seek alternative privately rented accommodation.

In order however to achieve samples of this size a substantial panel of addresses and households was necessary, particularly as the moves made by panel members and the vacancies they created were to be studied over a limited period. It was decided to monitor vacancies and moves over a two year period. On the basis of evidence about the mobility of private tenants from census migration statistics, from the DoE's National Movers Surveys, and from the General Household Survey, the assumption was made that 14% of the original panel households would move over a two year period, creating vacancies in 14% therefore of the lettings identified in the original survey.

Two assumptions were made about identifying vacancies, the new addresses to which original panel members moved, and the response rate in obtaining successful interviews. As far a the study of households moving into vacant panel lettings and vacant panel addresses was concerned, an 80% success rate in identifying vacancies and obtaining interviews with the households subsequently occupying them was assumed. It was considered acceptable to take this relatively high rate in view of the fact that a whole battery of techniques was to be used to identify vacancies. methods used included a number of methods which identified moves and vacancies as they occur, such as the 'flagging' of the file held by the Lettings Section of the LHA Housing Department of those households in the sample who were on the waiting list for Council housing. Despite the use however, of a variety of such systems, they did not capture all moves and vacancies which arose. In addition, therefore, a complete call back on a sample of all households interviewed in the original survey was undertaken.

Although some of the systems employed to identify vacancies simultaneously provided information about the new addresses of those who moved they did not 40 so in all cases. It was considered realistic therefore to accept that a much lower level of success would be obtained in identifying the new homes of the original panel members who moved, even though, in the original tenant survey, all households were asked if they would be prepared to cooperate by taking part in a further interview if they moved and, if so, to provide the name and address of a contact who would be likely to know their new address in that event. systems used to identify vacancies did not provide the new addresses of the tenants who move, and where no 'contact' has been provided in other cases, reliance was placed on the availability of forwarding addresses left with the households moving into their original homes. Moreover it was anticipated that a proportion of these households would move well Sheffield and out of the range at which, within budgetary it would be possible to contact them for a personal constraints. interview. In these cases reliance was placed on postal questionnaires. In view of all this, it was considered that only a 65% success rate would be achieved in locating and in interviewing, or receiving a returned postal questionnaire from any of the panel households moving within two years.

This latter consideration was the crucial determinant of the size of the sample of private renting households required for the original survey. order to achieve successful contact with 200 of the original households who subsequently move over a two year period, it was necessary to achieve interviews with 2070 private renting households in the original survey in order to obtain a sufficiently large panel. With the assumed mobility rate, 310 would move. Allowing for the fact that not all the vacancies thus created would be identified, that some would remain empty. demolished, converted to non-residential use and allowing for a degree of non contact and refusal, it was estimated that 250 interviews could be achieved with households moving into the vacancies. Allowing for the higher rate in failure to identify the new addresses of those moving and to contact them, it was estimated that 200 interviews could be achieved with members of the original panel who left their homes over a two year period.

The sample size of 2070 households required as the panel for the movers' surveys was more than sufficient for the purposes of the survey of landlords. On the assumption that each rented address contained, on average, 1.2 households this would provide a sample of 1725 addresses. Although the aim of the landlord study was to conduct interviews with the owners about their improvement and letting policies in respect of the particular addresses in the sample that they owned, it was recognised that, even allowing for a degree of non response during the survey, it would be impossible to interview every landlord about each of the sample properties that they owned.

Firstly, not all tenants would be prepared to provide the name of their landlord. Secondly, where tenants just provided the name of the landlord's managing agent, there would be occasions where the agents would not be prepared to provide the name and address of their client. In such circumstances it was intended to ask agents to cooperate, by inviting them to take part in an interview on behalf of their client, but, since it was likely that such agents would manage a considerable number of the sample addresses, there were clearly practical limitations to the number of addresses for which interviews could be conducted with any one agent. It was anticipated, in any case, that agents would refuse such an

invitation, in addition to refusing to divulge information about their clients. Thirdly, although it was expected that a large proportion of the sample addresses would be owned by landlords owning just one or two sample addresses, a significant proportion would be in the ownership of larger landlords, each of them owning ten or more of the sample addresses. As with agents, it was unrealistic to expect landlords to take part in interviews about all the sample properties they owned.

It was recognised therefore that it would be unrealistic to expect to carry out the landlord survey by asking every owner about every address he or she owned in the ample. In effect it would be necessary to restatify the sample of rented addresses yielded by the tenant survey according to whether an address was owned by a landlord who owned 1, 2 ... n of the sample addresses. A maximum limit would be placed on the number of addresses for the landlord survey drawn. But in drawing the sample of addresses from each 'ownership stratum' it would also be necessary to ensure that sufficient addresses from each 'policy area' (e.g. from HAAs) were yielded thus providing an adequate number of cases for an examination of landlords' decisions in respect of such addresses.

In deciding on the sample size for the tenant survey, the major question was whether the sample size needed to set up the movers' surveys panel was going to be large enough for the landlord survey, given the combined constraints mentioned above about conducting interviews with landlords and the 'cell size' requirement for HAAs etc. In the absence of information about the scale of ownership by landlords in advance of the survey, it was impossible to predict with any accuracy the total number of addresses It was accepted, however, that 1725 addresses (even allowing for non-identification of owners and subsequent refusals to take part in interviews) provided a very safe margin. Even if a large proportion of these were owned by landlords who owned ten or more sample addresses, it was considered that sufficient interviews about addresses could be conducted with both large and small landlords to provide information on policies and attitudes about an adequate number of addresses of each policy type. In particular it was considered safe, firstly, because of the deliberate stratification to be employed in the tenant survey sample design, discussed in the last section, and secondly because evidence from previous surveys of landlords have shown that most of them own only a few

properties. Thus, even if the larger landlords could be interviewed about only a proportion of the sample addresses in their ownership, there would be a larger number of smaller landlords who could be interviewed about most, if not all, of the sample properties they owned.

In the light of these considerations, therefore, it was concluded that an achieved sample size of 2070 interviews with tenants was needed. Given the assumed ratio between owner-occupiers and private renters of 2:1, a household address ratio in the private sector of 1.06 (a weighted average calculated from the NDHS), and a response rate of 80% (allowing for 'deadwood', non contact and refusals), then a sample of approximately 7400 addresses would need to be drawn from the sample frame of rating hereditaments, representing a 1 in 6 sampling fraction with a systematic sample design.

It was shown in the previous section, however, that a uniform 1 in 6 sample throughout the survey area would yield insufficient addresses in GIAs, HAAs and properties removed from clearance. As a result, it was decided to stratify the sampling frame into four strata, (addresses in each of the latter three categories and addresses in the rest of the inner city), and to achieve a sample of half the renting households in the first three, with the sample in the fourth stratum being a residual. As the following section shows, this meant a sample of about 800 households from the first three strata and 1200 from the rest of the inner city. The effect of increasing the ample size to 800 in all in GIA, HAA and ex clearance areas, whilst maintaining the overall sample size at 2070, was to substantially reduce sample error in these strata without significantly increasing sample error for the rest of the sample.

Records of the tenure of addresses in improvement areas are maintained by the LHA's area improvement staff, and it was thus anticipated that it would not be necessary to carry out the 'sieve survey' in these two strata, since it would be possible to identify addresses containing renting households at the outset. It was hoped that this would reduce the number of total addresses in the sample considerably, although the sieve survey would be necessary for addresses in the 'ex clearance stratum', for

which no tenure records were available, as well as in the rest of the inner city. The following section describes the detailed calculation of the sample size and the procedures involved in drawing the sample.

It was recognised that one possible effect of the disproportionate sample design might be to reduce the number of moves generated by the panel, if the assumption is made that households renting homes in improvement areas and in properties removed from clearance are likely to be less mobile than those renting their houses elsewhere. Although there was no data base on which to accept or reject this hypothesis, it was decided to accept the risk involved in view of the costs that would be incurred by increasing the sample size in the rest of the inner city as a way of overcoming the problem.

Drawing the sample: detailed calculation of sample size

A previous section has explained that the sample was to be drawn from the City Treasury's Property Record File and described how the data on two magnetic tapes were created. One tape held records of hereditaments in streets which lay wholly or just partly in GIAs and HAAs and in streets containing addresses which had been removed from the LA slum clearance programme, the other tape had the records of hereditaments in streets in the rest of the inner area.

The first tape, therefore, contained all the records of domestic hereditaments, not in local authority ownership, in the first three strata. In addition it held some of the records of addresses which fell into the rest of the inner city stratum and some of the records of addresses which were still subject to active or programmed slum clearance orders. This occurred only in so far as such addresses were in streets which formed part of the improvement area and ex clearance strata. Each record contained the hereditament code, a description of the address and its ratable value. Using detailed Ordnance Survey maps of GIAs and HAAs, the improvement area addresses were marked off on a print out of all the records, noting the specific improvement area in which each property lay, since the hereditament file was ordered by alphabetical lists of streets

within each of the eight rating areas. The LHA's records of properties removed from clearance were used to mark off the relevant addresses for that stratum.

The next stage was to identify the tenure of the addresses in GIAs and HAAs and thereby to eliminate addresses which were not privately rented. The LHA had carried out surveys at declaration stage in each HAA and most, but not all, GIAs, and the records of the tenure of properties in each area were scanned in conjunction with the list of hereditaments. Unfortunately this exercise revealed a substantial number of 'doubtful' cases, i.e. where the tenure was unknown, as shown in Appendix Table 3. A decision was taken, therefore, to achieve a sample of 50% of the identified privately rented addresses and 50% of the 'doubtful' addresses. The LHA records were not, however, up to date in the case of every improvement area (and in a number of cases the records were for the situation at declaration data as far back as 1972 and had not since been updated by subsequent surveys or monitoring). It was, therefore, necessary to make an assumption about the likely reduction that had taken place in the number of privately rented addresses since the records were originally compiled, and also to make an assumption about the likely tenure split amongst the doubtful cases. This was done in order to check whether a 50% sample of these cases would yield, on the assumptions made, sufficient addresses for the purposes of the survey.

APPENDIX TABLE 3

527

HOUSING ACTION AREAS Private Doubtful Others Local Total Area Owner Rented Authority Occupied 759 497 59 83 2696 1298 GIAs

73

78

192

1307

437

TENURE OF ADDRESSES IN GENERAL IMPROVEMENT AREAS AND

Source:

HAAs

- (1) Analysis of Sheffield MDC Housing Department Records of addresses in improvement areas, various dates
- (2) List of hereditaments in streets within improvement areas on Property Record File of Sheffield MDC City Treasury

These assumptions were, in fact, only necessary for GIAs, since the data for the HAAs was relatively up-to-date as a result of monitoring of changes by area improvement staff working in the areas. The specific assumptions made were than a minimum average reduction in all GIAs would have occurred in privately rented addresses as a result of sales to other sectors (based on past trends in the decline of private renting) and that two-thirds of the doubtful cases would be owner-occupied. An additional assumption was that a negligible, indeed zero number, of addresses previously identified as owner-occupied would have passed into private renting.

The list extracted from the records of properties removed by the LHA from its slum clearance programme since June 1975 contained 3500 properties in all, of which 1860 were within the survey area. However the exercise of marking on the hereditament list those addresses which were part of this ex clearance stratum resulted in a significant reduction in the total number of addresses, since some 600 of them were within improvement area boundaries. Thus there were 1241 addresses left in the stratum, of which 938 had been taken out of clearance in 1975, the balance at later dates.

The results of these exercises to estimate the tenure of the improvement area addresses and to locate the ex clearance addresses in the sampling frame can be found in Appendix Table 4 which shows the distribution of private sector households amongst the four strata. As explained in the previous section, the decision was taken to achieve a sample of 50% of the households in the first three strata and to achieve a sample of 1240 households in the fourth, rest of the inner city, stratum.

APPENDIX TABLE 4

REVISED ESTIMATE OF TENURE OF HOUSEHOLDS IN GENERAL IMPROVEMENT AREAS AND HOUSING ACTION AREAS AND ESTIMATE OF TENURE OF HOUSEHOLDS IN EX CLEARANCE ADDRESSES AND IN REST OF INNER CITY

	Stratum	Owner ^(a) Occupiers	Privately ⁽ a) Renting	Sample of Privately Renting Required
1. Ex	Clearance(b)	827	414	210
2. GI	As(c)	1750	804	402
3. HA	As(c)	527	437	218
4. Re	st of Inner City ⁽	e) ₃₁₅₁₅	14040	12840
To	tal Inner City ^(d)	34619	15695	2070

Notes:

- (a) Addresses converted to households in Strata 1, 2 and 3 by assuming a ratio of 1 household per address
- (b) Tenure split band on assumed 2:1 ratio in private sector between owner occupiers and private renting household
- (c) Tenure split based on assumptions about tenure trends since GIA data collected by Local Authority (see text)
- (d) Total households in Inner City Area (see Table 1 and text for calculations based on analysis of National Dwelling and Housing Survey)
- (e) By subtraction

In the course of extracting the tenure of hereditaments from the LA's records, it became apparent that the file of hereditament records compiled by the City Treasury did not, after all, exclude those in local authority ownership, since the area improvement team's records showed that some of the hereditaments were indeed in LA ownership. Consequently a fresh tape was compiled to exclude such addresses and to include a code showing whether a property was 'closed' and therefore unoccupied and not rated. Using these records, all addresses in LA ownership in the ex clearance stratum were eliminated from the frame, addresses in LA ownership in improvement areas which had not already been identified were removed and all closed properties were struck off the frame. Remaining in the frame, therefore, were private sector addresses in the ex clearance stratum, identified private rented and 'doubtful' addresses in improvement areas,

addresses in active and programmed clearance areas and in the 'rest of the inner city' which were on streets which formed part of the first three strata.

The addresses in active and programmed clearance areas were subsequently deleted from the frame using lists of properties collated from the LHA's slum clearance files. Of the 3341 properties in such areas within the survey area 849 were deleted from this frame: the rest were in the frame for the rest of the inner city. The sample was drawn for the first three strata by manually listing every second 'ex clearance' address from the printout and every second identified private rented and doubtful address in the improvement areas. At this stage a 50% sample was drawn without allowing for non response. It was intended to carry out a check on the tenure pattern from the results of the first wave of interviews in these areas so that, if necessary, an additional quota of addresses could be drawn in. In the event, the assumptions about tenure were incorrect and the 50% sample yielded an insufficient sample of tenanted addresses in these areas.

The sample frame for the 'rest of the inner city' stratum was in two parts. First the balance of addresses from the first tape of hereditament records and second all the records on the second tape. There were in fact 2576 records remaining from the first tape and 41,536 on the second. None of these records included hereditaments in the LA's ownership but the second tape included 2492 addresses which were subject to clearance orders and had therefore to be removed from the frame.

The sample was in fact drawn by a computer listing of a sample of the hereditaments. In addition, however, the entire set of records was printed out. This was necessary because the sample was one of hereditaments and, as explained in a section above about the sample frame, it was vital to ensure that the address of each hereditament was precisely defined so that interviewers would know the exact address at which to call.

This was crucial where flats were separately rated. In most cases the hereditament record contained an exact description of a flat (e.g. Flat 1, 107 Blank Street) but where three flats were each described as '107 Blank

Street' sole reliance on the sample listing of hereditaments could have led to interviews being conducted at all three flats since the flat sampled would have been described as '107 Blank Street' and the inference drawn that all three flats were rated together as one hereditaments. Consequently there was a risk that such hereditaments could have been over-represented in the sample. With recourse to the entire list of hereditaments it was possible to check manually whether a flat was separately rated when interviewers queried whether all flats at an address in their quota were to be included as part of the sample or not.

For the 'rest of the inner city' stratum, a sample of 1 in 11 hereditaments was drawn from the set of records on the second tape. of the addresses thus sampled which were the subject of clearance orders were deleted from the print out manually. To the remaining sample was added a 1 in 11 sample drawn manually from the balance of 2576 records remaining from the listing of the first tape. It was estimated that these procedures would yield approximately 3800 addresses, estimated firstly, because, although the total number of addresses contained on the second tape which were subject to clearance and therefore not part of the sample was known, the exact number which would be drawn in a 1 in 11 sample was subject to chance; secondly, because it was not known how many of the addresses would be closed. It was anticipated that, on the basis of the assumptions about the ratio of owner occupying to privately renting households (2:1), about the household address ratio (1.06) and allowing for a 20% non response, these addresses would yield approximately 1100 interviews with privately renting households. This was somewhat fewer than the 1240 required but it was decided to underpitch the sample at this stage and to run a check on the tenure ratio revealed by the first batches of completed interviews and, if this proved necessary, to subsequently increase the sample.

The addresses were listed by alphabetical street order within rating areas. Each address was then allocated a code for its Ward and Polling District and addresses were then relisted by Polling Districts since these had been chosen as the most efficient basis for 'batching' addresses into convenient areas for issuing to interviewers.

Appendix Table 5 summarises the sample finally drawn from each of the strata.

Fieldwork

Draft questionnaires were piloted in late August/early September 1989. Questionnaires were then printed and fieldwork commenced on 5th November and lasted for a seven week period up to the week before Christmas. A copy of the questionnaires can be found in Appendix 4.

Interviewers were recruited by placing advertisements in the University of Sheffield Careers Service Bulletin and at the Department of Employment Job Centre. Staff in the latter carried out a preliminary 'sieve' of anyone interested in the posts. Interviews were held in early October and all applicants set an aptitude test. Nineteen interviewers were offered posts and took part in fieldwork, some working part-time but most working on a full-time basis. Only two dropped out in the course of the survey, one for personal and one for job reasons. All interviewers were graduates with an average age of 25 and the team was roughly equally split into male and female staff.

APPENDIX TABLE 5

ADDRESSES SAMPLED IN EACH STRATUM

Stratum	Address Sampled	Sample Fraction
Ex Clearance	570 ^(a)	1 in 2 of all addresses
GIAs	₅₆₀ (a)	<pre>1 in 2 of identified private rented and doubtful</pre>
HAAs	₂₂₀ (a)	1 in 2 of identified private rented
Rest of Inner City	3700	1 in 11 of all addresses

Note:

⁽a) These are less than 50% of the total relevant addresses shown in Table 3 because of further exclusions of local authority owned and closed addresses (see text)

A two-day training programme was held. The first day was spent on an explanation of the purpose of the survey, interviewing techniques. detailed explanation of the household questionnaire and interviews. During the second day the team were instructed in the use of the House Condition Survey. This involved a presentation by an Architect with extensive experience in surveying property, the study of slides illustrating the types of deficiency in the external condition of addresses which the interviewers were to observe, and site visits at which the team were asked to identify such defects in a sample of addresses. Interviewers were issued with a comprehensive fieldwork manual which went into some detail about the selection of the sample and the importance of calling at exact addresses, fieldwork procedures, methods of making contact and dealing with refusals, the use of the Address Eligibility Record of Accommodation Units Record (see Appendix and ascertaining whether an address was eligible (contained private tenants) on the doorstep, and details of definitions to be used when completing household questionnaires. Interviewers were expected to study the manual prior to the commencement of fieldwork.

For the first two days of fieldwork the research team acquired the use of a Church Hall in the Sharrow area of inner Sheffield. All interviewers were given an initial batch of addresses within an area close to this base. They were expected to report back regularly throughout the two days so that the researchers could thoroughly check completed questionnaires and deal quickly with any problems interviewers were experiencing in making contact, asking questions, recording answers and carrying out the House Condition Survey.

In the ensuing weeks the interview team kept in regular contact with the researcher, calling in every 3 or 4 days to return questionnaires and to pick up further batches of addresses. 'Newsletters' were issued to all interviewers to stress any instructions about fieldwork procedure or questionnaire completion which the logic and fieldwork checks of completed questionnaires showed warranted further emphasis. Interviewers were paid weekly on a piece work basis at rates per completed questionnaire.

Initially the fieldwork concentrated on addresses in the ex clearance stratum, then on addresses in GIAs and HAAs, followed by addresses in the rest of the inner city and finally on addresses in the special sample of houses in multiple occupation (see below: monitoring progress).

When questionnaires were returned by interviewers they were subject to the following procedures (a full-time coder was employed throughout the fieldwork period to help with the checking in, editing and coding of questionnaires):

- (1) Checked in against a master file of sampled addresses. Against this master file were recorded details of the call outcome, whether the address was ineligible or eligible and the number of tenant households interviewed.
- (2) Questionnaires were then logic checked and any queries were discussed with interviewers within a few days after the completion of a relevant interview. Questionnaires were then passed for payment.
- (3) 'Office codes' were then transferred from the master file of sample addresses and all answers to questions which were not precoded were coded. This coding was also checked.
- (4) The names of landlords, tenants on the LHA Waiting List and the names of all student tenants were extracted. This information had to be extracted at any early stage prior to the despatch of questionnaires for punching in order to prevent delays in work on the landlord and movers surveys which were to follow.
- This was done for both eligible and ineligible addresses. The check on the latter addresses was particularly important in view of the marked difference between the proportion of addresses which were not privately rented discovered by the survey and that which had been expected. In no case had an interviewer returned a questionnaire as ineligible, which fieldwork checks subsequently found to be privately rented. It is also worth nothing that there was no significant difference in the balance of tenure at addresses in the same area where interviews were conducted by different interviewers.
- (6) Finally the questionnaires were sent for punching to a commercial data processing firm who prepared a magnetic tape.

Monitoring Progress

A complete tenure analysis of all the questionnaires returned for the addresses in the ex clearance and improvement area strata was undertaken at the completion of the first three weeks of fieldwork. This revealed that the tenure ratio for the addresses visited by that date was much lower than originally predicted. Indeed the analysis showed that it was likely that the survey would result in only 50% of the required number of interviews with tenant households being achieved when all addresses had been contacted or returned as non-contact. In view of this, it was decided to draw the further 50% sample of addresses in these strata so that all ex clearance and all identified privately rented and doubtful tenure addresses in GIAs and HAAs were sampled in the end. As a result of this decision approximately the required number of interviews was achieved. Some addresses were in fact 'not done' because, in drawing the additional sample, more addresses were issued to the fieldwork team in total than had been originally planned. Although it was possible to extend the fieldwork period to compensate, it did not prove possible for interviewers to complete all their quotas by the end. These addresses were randomly distributed between different parts of the city, and represent addresses which were not visited at all, (rather than addresses where contact was established with fewer than the four calls required questionnaires were returned as non contact) and it is felt that this does not introduce any bias into the results.

A complete analysis of the questionnaires returned by the end of the fourth week of the fieldwork period from addresses in the 'rest of the inner city' was also carried out. This, too, indicated that the balance of tenure amongst addresses visited by then was markedly different from that which had been predicted. For households at these addresses the tenure ratio was about 1:4 (private renting: other private sector tenures). Although an 'improvement' in the ratio was expected once the fieldwork team completed outstanding interviews with all tenant households in houses in multiple occupation, it was unlikely that this would so fundamentally change the tenure ratio that the required number of tenant households interviews would be attained. Although the sample had been

deliberately underpitched so that an additional sample could be drawn if the assumed tenure ratio proved to be wrong, the difference shown by the analysis was so marked that a sample as large as that originally taken would have had to be drawn to yield the number of interviews required.

It also became apparent that the number of houses in multiple occupation in the sample would be too low for the requirements of the survey of landlords. Although a sizeable number had been drawn by the sample many, on the evidence of the early results were no longer so occupied. There were therefore two problems. First, insufficient total interviews in relation to the panel size needed for the subsequent movers' survey and second, if hypotheses about the effect of policies towards multiple occupied houses were to be adequately tested, it was necessary to have greater numbers of such properties if sufficient information was to be provided about these effects by their owners in the course of the landlord survey.

A detailed analysis was therefore carried out of the returns from all the polling districts where shared dwellings were known to be concentrated to decide whether drawing an additional sample from such districts would overcome the problem. This showed, however, that even amongst these districts a substantial number of addresses would have to be drawn in all to yield the numbers required. It was decided therefore to adopt an alternative strategy, both as a method of increasing total tenant interviews and of increasing the number of houses in multiple occupation, by drawing a special sample from the LHA's Register of Houses in Multiple Occupation (HMO Register).

The Register had been used in the survey up to that stage simply to record whether or not a sample address taken from the frame of hereditaments was on the HMO Register. This register is kept by the LA under the terms of the Housing Act 1961 and the registration scheme provides that all houses coming into multiple occupation (other than those exempted under the Scheme) shall be registered. There were approximately 900 HMOs on the register of which 800 were within the study area. Of these 99 had already been sampled because the addresses came up in the sample of hereditaments. A sample was therefore drawn of just under 300 additional addresses, from the HMO Register. Allowing for non response and, equally

important, for the fact that a proportion would no longer be occupied as HMOs, but as entirely owner-occupied properties, it was calculated that this would yield a further 150 addresses in multiple occupation. This would provide an adequate additional number of HMOs for the landlord survey and 'boost' the panel of households interviewed in respect of the movers survey, although it was anticipated, in view of the constraint of fieldwork time left at the team's disposal that it might not be possible to achieve a coverage of all the households occupying this HMO sample.

Survey Response

Table 3.1 (in Chapter 3) showed the response to the survey for each of the sample areas. The total number of hereditaments sampled (identified in the first row) amongst GIA and ex clearance addresses is somewhat less than double the original sample for the reasons already discussed in the last section: the time constraint under which the survey of the enlarged sample was conducted meant that it proved impossible for interviewers to call at the entire, revised sample. The final row shows the number of private renting households interviewed: 1,822 in all, of whom 839 were in the 'special strata' of HAA, GIA and ex clearance (EXCL), 610 were in the rest of the inner city (RIC) and 373 in the special HMO sample (HMO). The doubling of the sample drawn in the special areas led, in the end, to the achievement of the sample target originally picked: 839 households living in 755 hereditaments. Only 610 were interviewed in RIC (at 482 addresses) but the additional 373 interviewed in HMO (at 140 addresses) brought the final total within sight of the original target of 2000 odd households. Although this is short of the original objective in total and has resulted in a different distribution of the total between strata from the original intention, this did not turned out to pose any problem for the subsequent vacancy, movers' and landlord study. chapters in the thesis show, the turnover amongst the household sample was substantial, running at an annual rate approaching 30%. Furthermore, the number of private rented addresses identified, together with the success achieved in identifying their owners and subsequently interviewing them about these addresses, permitted the survey of landlords to include an adequate number of addresses in each strata for the objective of examining the impact of local authority policies.

Turning to the details of the response, the first group of rows shows the amount of 'deadwood' in each stratum. The proportion of addresses unoccupied or demolished (but specially the former) was greater in the special areas and amounted to 11% of addresses in HAA. This may be attributed, in the improvement areas, to decanting of occupants whilst improvement works were underway. Since evidence from the landlord study shows that landlords do not, as a rule, decant tenants whilst carrying out improvements, the vacancy rate probably indicates decanting following acquisition of rented properties by either Housing Associations or the City Council. The proportion unoccupied in RIC, at 4%, was consistent with expected vacancy rates.

Non response at occupied addresses varied between strata from 27% in HAA to 12% in RIC. Interviewers failed to make contact at as many as 15% of addresses in HAA and at 19% in HMO reflecting the difficulty of finding people at home in multiply occupied property (present not only in HMO but also in HAA). However, non contact also accounts for 9% of addresses in GIA and EXCL, but only 6% in RIC. The other factor which lay behind the higher non contact rate amongst 'special area' and HMO addresses was the issuing of additional quotas of addresses to interviewers following the modification to the sample, already described. These represent the addresses which interviewers did manage to call at, but for fewer than the four calls which they were expected to make (and would have done but for the 'burden' of additional quotas). The refusal rate was 5% in EXCL and RIC, quite consistent with social survey experience but 10% in HAA and The reason in HAA almost certainly lies in the degree to which resident in these areas had been exposed to surveys in previous years by the local authority. The research was confused by potential respondents with the Council's Environmental Health Department and despite assurances to the contrary residents claimed therefore that they 'had been done!' As Chapter 3 demonstrated, a higher proportion in GIA than in other areas of residents are elderly and this may account for the higher refusal rate experienced by interviewers at these addresses.

Of major interest is the tenure of the addresses where fieldworkers gained interviews. In HAA 27% of the addresses were found to be 'ineligible', i.e to have no private renting tenant households. The sample of all HAA addresses was identified by Council staff as privately rented from their

recently conducted surveys and monitoring information. What this evidence indicates was the substantial reduction which was occurring in privately rented addresses as they were transferred to owner occupation. It will be recalled that all addresses which Council staff had identified as having changed tenure since their original surveys had been eliminated from the frame.

In GIA 65% of addresses were found to be ineligible. This large proportion is due to the fact that a large number of addresses for which the Council had no clear information on tenure (and therefore classified as 'doubtful cases') turned out to be owner-occupied and due to the fact that there had been a greater rate of transfer of identified private rented into owner occupation than projected. Thus it had been estimated that 64% of identified privately rented and doubtful taken together would be found to be private rented. In fact this turned out to be the case for only 35%.

Amongst EXCL addresses 37% turned out to be private rented: a ratio slightly in excess of the predicted 33%. It had been anticipated that amongst the households occupying RIC addresses 33% would be privately renting households. It was discovered that, in fact,16% of addresses contained such households, and that in the 482 private rented addresses 729 privately renting households were identified (though not all were interviewed). On the assumption, for the moment, that there was only one household per ineligible address this indicates that only 22% of households in RIC addresses were private renting - implying a reduction of a third, compared with what had been projected. This implied a significant decline in the private rented sector since the date of the National Dwelling and Housing Survey.

It will also be noticed that 32% of the addresses in the special HMO sample turned out to be ineligible and that most of these were owner occupied. There were also an additional 99 registered HMO addresses in the other sample areas, drawn as part of the sampling procedures adopted in each area. Of these 99, 12 were deadwood and no contact was made at a further 19. Out of the remaining 68, 18 or 26% turned out to be owner occupied and only 50 contained privately renting households, and not all the addresses were in multiple occupation.

At each address which interviewers found to be eligible (i.e. containing private renting tenants), they identified the total number of accommodation units, the number which were occupied and their tenure. HAA and RIC contained more multiply occupied (registered and unregistered) hereditaments and therefore each address contained on average 1.6 and 1.5 accommodation units in HAA and RIC addresses respectively - and 4.9 in HMO. Interviewers also found that a limited number of rented accommodation units were occupied by more than one household so that in HAA, RIC and HMO addresses, in particular, a slightly larger number of households than rented accommodation units were found.

The penultimate series of rows in the top half of Table 3.1 shows the extent to which the identified renting households were interviewed. The scale of non responses here occurred in multiply occupied addresses where the interviewers were unable to make contact with every household in the flats or bedsitters at an address. Non response in this sense is much greater in HAA and RIC than in GIA or EXCL addresses, reflecting the relative presence of HMOs in these two strata. It is very high in the HMO stratum and this simply reflects the shortage of time caused by the sample modifications as the survey approached the 1979 Christmas holiday. The 'other' category in the non response also reflects this, because it includes those with whom interviews were not possible because they were said by occupants of adjacent flats to be away until the end of the fieldwork period.

DESIGN, ADMINISTRATION AND RESPONSE TO THE 1980 SURVEY OF LANDLORDS

Introduction

The intention of the survey was not simply to collect information from a sample of private <u>landlords</u> about their opinions on legislation and policies affecting the private rented sector, and their own policies with regard to improving and reletting their properties <u>in general</u>; instead, the purpose of the initial household survey (whose design is described in Appendix 1) was to identify a representative sample of <u>addresses</u> in the inner area of Sheffield which were let by private landlords, and to subsequently interview the owners of these addresses about their specific decisions and policies towards the improvement and letting of <u>each</u> of the sample addresses that they owned.

Thus, the interviews with the owners of the sample of addresses concentrated on the collection of information about their policies and decision towards each of the sample addresses that was in their ownership. In this way, their decisions could be related to the particular circumstances of the sample dwellings. Moreover, it enabled the survey to find out the proportion of the sample which had been improved or would be relet by their owners, and the particular circumstances in which these properties had been improved or would be relet. In addition, it enabled the views that landlords were asked to provide, about the kind of changes to policies affecting private renting that they wanted, to be related to the proportion of the sample of addresses owned by landlords expressing particular viewpoints about this. In this way it was possible to examine the proportionate effect of policy on the rented sector. That is, not only to establish the reasons why landlords improved properties, but to relate this to the proportion of addresses improved for one reason rather than another, and the proportion of addresses owned by landlords expressing any particular attitude towards policy change.

The major aims of the 1980 landlord survey were, therefore, to examine the extent to which the owners of the representative sample of addresses identified in the tenant survey had carried out improvements to these sample addresses, and to examine their future intentions about reletting

or selling them when they became vacant. Although the study complementary to other studies which have looked at the reasons why landlords do and do not improve properties, and why some relet and others sell properties, its principal focus was an investigation of the impact which local authority policies, in particular, have on landlords' ability and willingness to do improvements to sample properties in their ownership and the impact which these policies have on their willingness to relet them or ability to sell them. In short, the object was to look at the ways and extent to which the local authority influenced the quantity and quality of private rented housing. To collect data to examine the ways local authority policies effected and influenced landlords' decisions. interviews were conducted with the owners of 482 privately rented ad-Information was collected from the owners about improvements dresses. carried out at these addresses, their future intentions about reletting or selling them, and about the extent and manner by which local authority policy had affected their decisions and policies about each of these addresses.

Methods

Before considering the manner in which the impact of local authority policies were tested, one inherent and inevitable bias in the nature of the survey should be stressed. The study had the characteristics of a retrospective investigation, attempting to find links between effects (defining future intentions about letting, as well as past improvement decisions as effects) and local policies. Inevitably, an element of bias was implicit in the work, because only landlords who were still owners of rented property were interviewed. Landlords who had sold all their property in previous years, possibly as a result of what they regarded as adverse effects of local authority policies (or, indeed, as a result of opportunities to sell created by these policies) were not, therefore, represented in the sample.

Moreover, it was not always possible to establish the links between a particular policy and a specific address. An example is the case where a property in the sample was converted or improved in the past and subsequently sold to another landlord. In such cases, although the current owner was interviewed, it was not possible to establish the specific circumstances under which the improvement took place. A further example

is the case where the local authority served a repairs notice or a compulsory notice on a landlord who, as a result, sold, but to another landlord who subsequently improved. Although the notice remained extant it was not possible to establish, as far as that address was concerned, why the previous landlord sold up, rather than improved. Furthermore, it was not possible to identify the existence of any deterrent effect which local authority policies had on 'potential' landlords. For example, the effect on individuals who consider letting out a property they have inherited or have themselves moved out of, but are deterred from doing so when they investigate the costs and implications of complying with local authority planning and multiple occupancy regulations. Since such individuals never become owners of sample addresses, it was not possible to explore it from the point of view of the effect which policies had on deterring owners of sample addresses from acquiring additional properties.

Information collected from owners of sample addresses was of three types. First, information about 'dependent variables'. For example, landlords stated willingness to sell or relet an address if it became vacant whether or not the address had been improved. Second, information about 'independent variables' which are local authority policies. Some of these were known from the outset (e.g. whether the address was in a HAA) and some collected from the owners of addresses (e.g. whether a repairs or compulsory improvement notice had preceded improvement). Third, information about other independent variables which are also related to the decisions made by landlords, about improvement and reletting and which in themselves were likely to be as important as local authority policy in explaining differences between decisions to sample addresses. Examples of these 'interviewing variables' are the type of landlord, the age of landlords who were individual rather than company landlords, the landlords' explicit financial attitude towards property and the type of property itself.

In giving consideration to the dependent variables, and to the independent variables concerned with local authority policy, it was necessary to consider how far back in time the study should look in identifying policy impact, especially about decisions to improve addresses let as whole houses or to install standard amenities in HMOs. A number of factors were considered. First, there had been significant changes to improvement legislation since 1964 whose effect could be explored. To explore these

would require heavy reliance on owners' memories about the timing of specific decisions and costs incurred. Furthermore, the sample of addresses would not be necessarily representative of all the addresses improved at a particular time, and therefore, subject to the policies This was because the sheer passage of time and the which applied. progressive sale of properties meant that only properties affected by those policies and still owned by the same landlord would be included in Although it was noted that some studies had restricted enquiries to improvements carried out by owners within the five years. or even eighteen months prior to these surveys, it was considered that if the impact of policies which had changed over time were to be explored. it was nevertheless essential to look back to find out about improvements undertaken to any sample address since 1963, or later, if the present owner had acquired the sample address after 1963. landlords' memories proved to be very precise about these decisions, often consulting records to check matters about costs and grants.

In order to identify the particular effect of local policies on landlords' decisions, it was necessary to establish, not only that a correlation existed between a policy and these decisions, and to show that the policy preceded the decision, but also to rule out other possible explanations for these decisions. For example, a correlation might exist between the proportion of properties improved and HAA policy. At the same time, a correlation might exist between improvement and landlord size, with a greater proportion of addresses in the ownership of landlords with large than small holdings being improved. If addresses in HAAs were more likely to be owned by larger landlords, then the explanation for the level of HAA improvement could lie in the proportion of its stock owned by larger landlords and not in the policy itself. This was the main methodological problem: how to control for these other (so called interviewing) variables when testing the impact of policies such as area improvement?

Prior to the survey, considerable time was spent interviewing officers of the local authority responsible for various aspects of council policy which affect the private rented sector, in order to ensure that the nature of the policies, and the manner in which they were applied, were fully understood. As a result of examining the policies and considering how their effect on improvement and letting decisions could be tested, it was

concluded that they could be classified into three groups. First, those which applied only to specific areas of the inner city. Second, those which have applied to all parts of the inner city (and therefore, potentially at least, to all sample addresses) but had changed over time. Third, those which had not changed over time, though they may havehad a differential effect on particular types of property.

On the basis of this threefold classification, it was decided that different approaches would have to be adopted to test the effect which each of the three types of policy have had on landlords' past improvement decisions and stated intentions to relet or sell. For the first group, the approach of experimental and control groups was adopted. For the second, tests of differences between addresses affected by policies in different time periods. For the third gorup, where there were neither areas nor time periods where the policy had not applied, reliance was placed primarily on the results of questions in the structured interviews, which were designed to discover landlords' own perceptions of the policy effect. The latter approach was also adopted in order to investigate the kind of changes in policy landlords wanted to see.

To illustrate the approach, three examples of local authority policies and the tests adopted are now described.

One approach to controlling for interviewing variables is to match addresses and their owners, as far as is possible within the confines of a retrospective investigation, with respect to independent variables other than local authority policy variables. This approach was possible when examining the impact of area policies, by comparing the changes which had taken place in an experimental group, being the areas subject to the policy, with changes within a control group, matched for interviewing variables but unaffected by the policy.

This was adopted to find out whether HAA policy had effected the improvement by landlords of addresses in these areas. The policy which distinguishes HAA from other parts of the inner city, was the availability of 75% grants (at the time of the survey), together with a greater commitment of local authority staff time and resources in dealing with these areas. This commitment was essential if owners' confidence in the long term

future of areas which had been subject to blight and uncertainty about their future was to be raised, and the willingness of all owners to invest alongside their neighbours was to be increased. To do this, Sheffield had been deliberately prudent in its declarations policy, and had refrained from declaring large numbers of HAAs. The local authority had preferred instead to declare only those areas, out of a potential list prepared in 1975, which it had the resources to tackle, and dealt with the highest priorities first. There are, however, other policies which affect both HAAs and areas outside them. For example, the service of compulsory improvement notices (which the council can serve on its own initiatives in HAAs, but must await representation from tenants before it can serve such notices on landlords outside HAAs and GIAs.)

The hypothesis to be tested was that, compared with similar areas unaffected by HAA policy, a higher percentage of HAA addresses would have been improved; that this was because the differential level of grant available to owners in HAAs, reduces the costs of improvement to be met by landlords and gives them a higher rate of return; and that owners of addresses may also be attracted by the possibility of reaping, in the future, the benefit of increased market values which result from the improvement of their property and the general upgrading of the whole area.

The appropriate test of the first part of the above hypotheses was a comparison between the number of addresses improved in HAAs, since declaration date and improvements to a control group of addresses, matched as far as possible with HAA addresses. The control addresses were those which the local authority excluded from its slum clearance programme in 1975. Before 1975, all the HAA addresses were also included in the slum clearance programme. Consequently, in 1975 some of these addresses became declared HAAs, forming the experimental group, but the remainder which, at the time of the survey, had not been included in area improvement programmes, formed the control group. Addresses in both the experimental and control group, therefore, came 'out of' clearance at the same time, and will be matched as far as possible, both in house type, socio-economic status and on many of the non HAA policy variables. If the difference between the proportion of addresses improved in HAA and EXCL was significant, then it was still necessary to consider what aspects of the HAA policy had contributed to its apparent success. It may lay as much in the greater use of compulsory powers, as in the higher grant. It was, therefore, necessary to control for the number of 'voluntary' and 'involuntary' improvements, when making the comparison between the two areas, in order to see whether the difference in voluntary improvement between the two areas was significant. If it was, then the remaining facets of the hypothesis, that the level of improvements was in fact attributable to the level of grants and to the wider benefits of area improvement could be tested by asking owners of improved addresses whether they would have improved without a 75% grant, and whether they considered that the fact that the area was being upgraded as such had influenced their decision, and if so, in what way. In other words, the approach adopted was a statistical comparison between the two groups, supported by direct evidence from owners about the reasons why they had improved.

An example of a policy that had changed over time, but which had affected the whole of the inner area, was the raising of the percentage improvement grant on eligible costs from 50% to 75%, under the terms of the 1971 Housing Act (and its amendment in 1973) after Sheffield became an Intermediate Area in 1972. This increase lasted until the latter part of 1974. The number of grants peaked quite considerably during this period. such that 60% of the 5.500 grants awarded to private landlords in Sheffield between 1970 and 1978, were awarded during the years 1972-1974. and though there was also an increase in grants used for house conversions, the upsurge in grants was by no means due to this alone. The hypothesis is that during this period, the higher percentage contribution towards improvement costs made it possible for landlords who were in previous years unable or unwilling to improve, to do so. For example. those with less capital to pay their share of the costs, those who were unwilling because a 50% contribution would not yield a sufficient rate of return, given existing rent levels and rent increases following improve-It is also possible that the higher grant made it possible for ment. landlords to undertake improvements which required substantial, and therefore expensive works.

Such hypotheses cannot be tested with experimental and control groups as in the testing of the effect of area policies. Instead, hypotheses such as these can be tested by making comparisons for the period before the 75% grant was introduced in 1972, and the period when it was available. That

is, to test statistically for differences between the two samples of addresses and their owners, where improvements were carried out for the two periods between 1969 and 1971, and between 1972 and 1974. By restricting the analysis to the period 1969 to 1974, the effect of other local policy variables can be controlled, since grant conditions on reletting, grant types and allowable cost limits were uniform throughout the period. Reletting conditions were removed in 1969 but reintroduced again in 1974, and allowable cost limits were raised in 1969 but stayed the same until 1974.

There are a range of policies which have been consistently applied throughout the study period (from 1964 onwards), affecting the whole inner city area. The approach to testing the effect of this third group of policy variables was inevitably different. It is not possible to compare addresses in an area affected by such a policy with a control group of addresses in an area unaffected by it, nor can comparisons be made between samples of addresses and their owners as when testing the impact of policies which have changed over time. The approach must therefore be to place greater primary reliance on direct questionning of landlords about the impact which this third group of policies had had on them.

An example of this kind of policy is taken from the group of policies related to shared dwellings. One hypothesis to be tested is that these policies have a direct effect on the kinds of properties which landlords acquire. A second is that the policies, through their impact on landlords' costs and revenues, affect their continued willingness to let.

Inevitably, landlords will be affected by these powers about shared accommodation in different ways, in part determined by their investment motives, and in part by the way the local authority chooses to determine its policies in exercising these powers. A landlord looking for an annual rent income as the return on an investment may choose to purchase large Victorian or Edwardian property in the inner suburbs, in the west of the city, close the University and town centre, and convert such property into furnished bedsitters and flatlets. In the 1960s such property was relatively easy to acquire. The development will provide the landlord with a rent income, but his or her costs will to some extent be determined by the manner in which the council exercises its powers. S/he

may not apply for either planning permission or registration, and in so far as s/he does not, s/he will not face the costs of complying with conditions. If enforcement action is subsequently taken by the council, costs may then be incurred by the owner.

Another landlord concerned, less with rent income but more with capital appreciation, may choose not to buy property to convert into flats and bedsitters. Rather, s/he may buy and improve a terraced house and let it furnished to a group of young unrelated persons, thus avoiding the nexus of HMO regulations and planning requirements. Moreover, in purchasing this type of property, and thus avoiding the cost of extensive conversions which might in other circumstances be required by the council, the landlord retains flexibility by keeping the property as a 'family house'. It is thus an asset which is easier to sell than an extensively converted HMO, if and where the owner wants to realise the increase in the value of the property.

It is possible to test statistically for any differences in the kind of property owned by landlords with different financial motives, but the significance of local policies to 'capital gain' landlords' purchasing decisions can only be uncovered by asking landlords whether these were made in the light of their knowledge about local policies and their implications.

The second hypothesis can be tested by looking for differences between landlords' willingness to let, controlling for landlords' financial motivations and the type of shared dwelling concerned. If this confirms that the 'bedsitter' landlords have a lower propensity to relet, it is necessary to probe deeper through direct questioning to find out whether this is because of the effects of local policies on their returns or because of other reasons. This means, therefore, that the methods used rely on the results of attitudinal and opinion questions.

A landlord can be asked if s/he intends to sell or relet, should the letting or the whole address become vacant. If landlords say they are selling because of local policies, they can then be asked to say in what specific ways these policies have affected them. This might reveal that they had had to increase expenditure, and/or reduce the number of tenants

to comply with regulations or notices which have been served on them. Checks for consistency of response can be included by noting if they have previously relet after compliance with local policies, and why (and whether, for example, this is because they have experienced in the past, difficulties in selling such properties to owner-occupiers who have to face the cost and problems of turning a converted property back into a family home). It is also possible to make a further check on consistency from the analysis of the results of the movers' survey. That is, to check whether a 'selling landlord' does eventually sell, or instead, relets when one of the sample tenancies or addresses becomes vacant.

It is, however, possible to introduce some elements of control into the analysis, because not all HMOs were registered or had planning permission, and conditions in these properties do not necessarily come to the council's attention, especially when the occupants are students and young single people. Although the tenants are living in 'illegal occupation' these properties tend not to come to the LA's notice unless a tenant complains about conditions, or applies, for example, for a rent allowance. There were, therefore, addresses in the sample owned by landlords where not had to fact the costs of complying with council HMO Where, therefore, landlords have had to comply with the policies. requirements of council policies they can be asked in what way, if any, they have been affected by this. The results can also be used to compare willingness to let, between addresses whose owners have had to comply, and those who have not, and also between those who have been affected by complying and those who have not.

The results of these questions can also be used to test the hypothesis that the policies and regulations about shared accommodation affects owners' willingness to acquire additional properties. All owners can be asked if they have acquired property (other than by inheritance) for residential letting in the past five years. They can then be asked what factors they took into account when deciding what sort of property to buy, and in addition, asked directly if council policies had in any way had a bearing on this choice. Where the owner of an address had not bought any property at all the landlord can be asked whether this was as a result of any particular local authority policy. The results of these opinion questions can then be analysed by comparing the replies of owners of

addresses who have and have not had to comply with council policies in the past, including separately those who consider they have been affected because of this, from those who do not. In this way, both through direct questioning and through introducing an element of control, it is possible to isolate the impact which complying with council policy has had on owners' willingness to acquire additional property.

The discussion above has deliberately concentrated on working through some examples of how the effects of the three policy types could be investigated. It is neither exhaustive of all the possible policies, nor of all the policy effects. Moreover, it has not referred to the entire range of non local authority policy variables which are important. Nevertheless, the methodology relying as it does to different degrees on control groups, comparison of sample means and proportions, and the results of structured questioning has made it possible to isolate the particular effect which local policies of different types have on landlords' decisions.

Details of Ownership

The aim of the 1980 survey of landlords was to interview owners of the addresses identified in the 1979 tenant survey in order to collect information about the individual sample properties they owned. Information was in fact collected for 482 addresses, in the course of interviews with 330 landlords (or their agents).

During the course of the tenant survey, households were asked to provide information about the name and address of their landlord, or of their landlords' managing agent. Most did so. Of the 1,822 households interviewed only 4% refused and a further 3% knew the name of neither the landlord nor agent 73% gave their landlord's name and (but by no means in all cases) address and 20% gave details of the agent alone. In cases where only the landlord's name, but not address, was provided the tenant also gave details of the landlord's agent.

Although, therefore, at the end of the tenant survey, full information about the names and addresses of the owners of all 1,377 sample addresses was not obtained, there were only a small number of cases where it was not

possible to consider including the addresses in the landlord survey, at least in the first instance. These cases were, firstly, those addresses where no information at all had been provided by tenants - 81 in all. Secondly, those where the information provided was not specific enough to be used - a name with no address and no information about the identity, if any, of a managing agent. There were 44 addresses where such information provided by tenants was not usable.

For the remaining 1,252 addresses, a file was built up for each landlord whose name and address had been provided by tenants, listing each sample address in his or her or company ownership, together with the sample area of each address and whether or not the address was a house in multiple occupation. Separate lists were compiled for each managing agent, listing all the addresses under their management, where either the agent alone had been identified by a tenant, or where a client's name (but not address) together with that of the agent had been identified. The managing agent was not always an agent who specialised in property management, since a number were accountants or solicitors who looked after clients' properties.

In February 1980, every managing agent concerned was contacted, explaining the purposes of the landlord survey and asking if they would provide details of the names and addresses of their clients owning each of the sample properties under their management, so that clients could be contacted directly by the researcher to ask them to take part in the survey. 44 agents were involved in this exercise (most in fact managing only a few addresses). All but eight gave the details of ownership requested. Unfortunately, two of those who did not wish to divulge this information, were responsible for managing a sizeable proportion of the addresses concerned. This meant that information was not obtained for 158 of the properties concerned. Altogether therefore, no full ownership details were obtained for 283, or 21% of the original 1,377 sample addresses.

However, those agents who agreed to cooperate with the survey were very helpful indeed. From lists of addresses under their management, they provided the details needed of the name and address of the client owning each property on the list. In certain cases, agents requested that

interviews be conducted with them, and not with their clients. They did so, either because their client was elderly or unwell, or because they considered as managing agents that they, and not their clients, would have the information about, for example, improvements carried out to an address, that the survey was designed to collect. When interviews were conducted with agents on behalf of clients, it was made clear that, on questions of opinion, it was the owners' and not the agents' attitudes that were required.

As a result of contacting agents, the ownership files were revised. Additional addresses were added to the files of some landlords whose names had already come up from tenant information, and new files of addresses were compiled for landlords identified for the first time, as a result of the data from their agents. Note was also made of those landlords where interviews were to be sought with their agents, for reasons given above.

The Need to Sample Addresses for the Landlord Survey

The aim of the landlord survey was to collect information from landlords (or their agents) about improvements carried out, and future letting policies towards each of the sample addresses they owned. It had, however, become clear by this stage, that it was not going to be possible to achieve this objective in full, because it would be impracticable to interview every landlord about every sample address they owned. There were three reasons for this.

First, the evidence from the pilot of the draft landlord questionnaire showed that, when a landlord was interviewed about three sample addressesthe interview took about an hour. It was concluded that this was the maximum feasible interview length. Thus, unless a substantial proportion of the questions included in the draft were cut out (and it was decided not to do this), it would be necessary to restrict to three, the maximum number of addresses involved in a landlord interview. Second, and because of this, where landlords owned more than three of the sample addresses it would be necessary to select a sample of three from the total in his or her ownership, and restrict the section of the interview devoted to address specific questions to these three addresses. It will be seen from Appendix Table 2.1 that although only 8% of landlords owned four or more

each of the sample addresses, they owned 35% of all the total sample addresses. Under the 'three maximum' rule adopted for interviews, it was possible therefore to interview the 44 owners involved about only 132 of the 378 sample addresses in their ownership.

APPENDIX TABLE 2.1

NUMBER OF SAMPLE ADDRESSES OWNED BY EACH LANDLORD IN 1980

Number of Sample Addresses Owned by Each Landlord	Total Number of Sample Addresses	Total Number of				
1	415	37.9	415	72.2		
2-3	301	27.5	116	20.2		
4 or more	378	34.6	44	7.6		
	<u></u>					
	1094		<u>575</u>			

Third, it was anticipated that it would not be possible to interview agents about all the addresses belonging to all their clients, in cases where they had requested that they, the agent, be interviewed on behalf of their clients, and in cases where agents managed more than three sample The researcher was, therefore, faced with the uncertainty of addresses. gauging the number of interviews about addresses and clients it would be feasible to conduct with agents. It posed a serious problem where one or two agents had asked that any interviews about quite large numbers of addresses under their management be carried out with them. In all 24% of the total sample addresses, were covered by these requests, ranging from 13% of addresses where the landlord owned only one sample address to 46% of addresses where the landlord had four or more sample addresses in different sample areas. It was not just, therefore, a question of the 'three maximum' rule which would apply to the address of any one client whose agent was interviewed, but the fact that, for many of the agents. several clients and therefore many more than three addresses in all were involved. Indeed, in the case of one agent, even after the 'three maximum' criterion had been applied to those clients with four or more addresses, there were 40 or so addresses in all owned by several clients for which the researcher was potentially seeking information from the agent.

Moreover it was anticipated that there would be occasions when interviewers would be 're-routed' to agents by landlords. For example, in circumstances where the landlord was not able to provide all the information required, such as details of improvements carried out to an address in the past. In a number of cases, this anticipation was justified by subsequent events.

That these problems did not present as formidable an obstacle as they might have done, owes a great deal to the willingness of agents to take part in the interview stage of the survey, (which bears witness to their interest in the survey's aims), and to the success of the fieldwork staff in engaging the interest and cooperation of agents. Indeed in many cases, agents were willing to make a series of appointments to take part in This allowed the fieldwork team to cover a much higher proportion of addresses selected for the sample and managed by agents. than would have been possible without this commitment. The researcher was therefore very much in the debt of those agents who provided help in this It would, however, have been unreasonable to stretch the goodwill extended by agents to an unrealistic extent. It was not possible. therefore, to achieve full coverage of all sample addresses managed by agents within the 'three maximum' rule. For many sample addresses owned by clients full coverage was achieved; for some no coverage was possible; and in other cases, only one or two addresses out of two, or three, were completed since it was considered more useful to have information about one or two addresses for several clients, rather than two or three addresses for fewer clients.

Restratification of the Address Sample for Survey of Landlords

Having obtained as full information as was possible about the ownership of sample addresses, the next stage was to stratify the addresses to provide a basis for selecting a sample of addresses for interviews. Three strata

	Sample Area										
		Housing Action Areas		General Improvement		Ex-Clearance Addresses		Rest of the Inner City		Houses in Multiple Occupation Sample	
Number of addresses identified in tenant survey	215 162		245 218		295 229		482 383		140 102		
Number of addresses for which full LL details											
Addresses owned by landlord who owned:		4.		4		. 4		4		4.	
1 address only in whole sample	49	(30.2)	59	(27.1)	64	(27.9)	186	(48.6)	57	(55.9)	
2 - 3 addresses in 1 sample area	14	(8.6)	39	(17.9)	- 37	(16.2)	48	(12.5)	25	(24.5)	
2 - 3 addresses in 2+ sample areas	25	(15.4)	.25	(11.5)	22	(9.6)	53	(15.8)	13	(12.7)	
4+ addresses in 1 sample area	11	(6.8)	28	(12.8)	29	(12.7)	34	(8.9)	О	(0.0)	
4+ addresses in 2+ sample areas	<u>63</u>	(38.9)	67	(30.7)		(33.6)	62	(16.2)	_7	(6.9)	
Number of addresses in each sample area	162	•	218		229		383		102		
Maximum possible number of addresses about which LLs could be interviewed	129		186		181		349		102		
Addresses owned by landlord who did not respond in landlord interview:		%		4.		4		4		d.	
1 address only in whole sample	23	(41.8)	36	(36.0)	33	(38.4)	85	(53.8)	29	(63.0)	
2 - 3 addresses in 1 sample area	0	(0.0)	18	(18.0)	13	(15.1)	9	(5.7)	12	(26.1)	
2 - 3 addresses in 2+ sample areas	7	(12.7)	11	(11.0)	7	(8.1)	24	(15.2)	4	(8.7)	
4+ addresses in 1 sample area	11	(20.0)	16	(16.0)	14	(16.3)	24	(15.2)	1 0	(0.0)	
4+ addresses in 2+ sample areas	14	(25.5)	_19	(19.0)	_19	(22.1)	_16	(10.1)	_1	(2.2)	
Number of addresses in each sample area	55	(=)-)/	100	(1) -/	86		158	, ,	46	\ - · /	
Maximum possible number of addresses about which LLs could be interviewed	46		87		69		138		46		
Addresses owned by landlord who did respond in landlord interview:		%		4,		%		4,		ď	
1 address only in whole sample	26	(24.3)	23	(19.5)	31	(21.7)	101	(44.9)	28	(50.0)	
2 - 3 addresses in 1 sample area	14	(13-1)	21	(17.8)	24	(16.8)	39	(17.3)	13	(23.2)	
2 - 3 addresses in 2+ sample areas	18	(16.8)	14	(11.9)	15	(10.5)	29	(12.9)	9	(16.1)	
4+ addresses in 1 sample area	0	(0.0)	12	(10-2)	15	(10.5)	10	(4.4)	0	(0.0)	
4+ addresses in 2+ sample areas	49	(45.8)	48	(40-7)	_58	(40.6)	46	(20.5)	_6	(10.7)	
Number of addresses in each sample area	107	, , ,	118	•	143	•	225	· • •	56	,	
faximum possible number of addresses about which LLs could be interviewed	83		99		112		211		56		
Number of addresses in each sample area about which LLs were interviewed	70		80		94		183		55		

were used to do this. First, the sample area of an address, that is, whether in an HAA, GIA etc. Second, whether an addresswas owned by a landlord owning just one, two or three or four or more sample addresses. Third, whether an address owned by a landlord owning one or more other addresses, was owned by someone whose sample addresses were all in one type of sample area, or in two or more different sample areas. For example, whether an address in an HAA was owned by someone who also owned one or more EXCL addresses.

This third stratification factor was incorporated to identify the number of addresses in the sample owned by landlords with properties in several sample areas, and to work out the number of landlords who owned addresses in more than one sample area. Where landlords did own properties in different sample areas, these properties would have been the subject of different local authority policies. This provided, therefore, the opportunity in those circumstances where landlords held addresses in more than one area, of selecting addresses from two or more areas, in order to test for differences in attitudes by the same landlord to his or her properties, in relation to the different policy context of the properties. In fact only 67 of the 575 landlords owned addresses in more than one area, and in most cases they owned most of these in one area, with only one or two in another sample area.

The results of this stratification exercise are shown in Appendix Table 2.2. The first two rows of the table show, for each sample area, first the number of privately rented addresses identified during the tenant survey, and second, the number of addresses for which full ownership details were finally obtained. Overall ownership details were available for 79% of addresses, ranging from 73% for HMO addresses to 89% of GIA.

The second set of rows in the table shows how the address sample for each sample area was restratified. Appendix Table 2.3 shows the results for the sample as a whole. 38% of all the addresses in the sample were owned by a landlord who owned only one sample address, such owners accounting for 72% of all landlords. 28% of addresses were owned by landlords with 2-3 sample addresses, including 13% whose owners had addresses in more than one area. They comprised 20% of all landlords. Finally 34% were

owned by the 8% of all landlords who had properties of four or more sample addresses, including 25% of all addresses which were held by owners with properties in more than one sample area.

As Appendix Table 2.2 shows, there were variations between sample areas. In particular, a lower proportion of addresses in HAA, GIA, and EXCL were owned by landlords with just one of the total sample addresses. Thus 46%, 43% and 46% respectively in each of the latter areas were owned by landlords who had four or more of all tenant sample addresses, compared with 25% in RIC and 7% in HMO. Although most of the properties owned by landlords with four or more were held by owners with properties in several sample areas, most of their properties were in fact in only one of the areas. The differences between sample areas was expected to arise because of the sample design incorporated in the tenant survey. All private rental addresses in HAA, GIA and EXCL were included, but only one in eleven in RIC. Consequently where a landlord owned a block of eleven properties in an HAA, all these were included, but where another landlord,

APPENDIX TABLE 2.3

TENANT SURVEY ADDRESSES BY SIZE OF LANDLORD

Address owned by Landlord who owned	Number of Addresses		Number of Landlords		
		%		%	
1 address only in whole area	415	37•9	415	72.2	
2-3 addresses in 1 sample area only	163	14.9	37	13.4	
2-3 addresses in 2+ sample areas	138	12.6	39	6.8	
4+ addresses in 1 sample area only	102	9.3	16	2.8	
4+ addresses in 2+ sample areas	276	25.2	28	4.8	
	1094		<u>575</u>		

or the same landlord, owned a similar block in RIC only one of these addresses was included. Information about the total number of private rented addresses owned will be found in Chapter 4.

It was concluded that a sample of 500 addresses and interviews with the owners of all these addresses would provide an adequately sized sample for the purpose of the study, provided that, at the same time, there were sufficient addresses in each of the sample areas. An initial sample was drawn therefore of 50% of all the addresses owned by landlords with just one sample address; all of the addresses owned by landlords with 2-3 sample addresses; three addresses selected at random from those owning four or more addresses in just one sample area; and three addresses from those owning four or more addresses in different sample areas. selected to ensure inclusion of addresses in at least two of the sample areas. addresses in all were drawn in the sample and allowing for non response it was hoped that interviews would be achieved with the owners of 500 addresses. Some 61 of these addresses were owned by 25 landlords beyond reasonable travelling distance of Sheffield. Consequently they were sent a postal questionnaire from which, despite reminders, a response from only 10 landlords was obtained, owning 12 addresses.

Non response to the survey is discussed in detail below. However, it became clear, in the early stages of the survey, that non response was going to be higher than allowed for when initially drawing the sample. This was both because of a higher non response than allowed for amongst owners with just one address, and because of the difficulties of achieving interviews about all sampled addresses with agents, for the reasons discussed above. The maximum number of addresses owned by landlords with more than one sample address, given the 'three maximum' rule had already been drawn. Consequently, a decision was taken to include all addresses owned by landlords with just one sample address. As will be seen later some 947 addresses were finally drawn and attempts made to interview all the landlords or agents of these addresses to collect from them specific information about these 947 addresses.

Fieldwork

The questionnaire to be used in the field was finalised in March 1980. Fieldwork staff were recruited during February and nine interviewers were selected after interviews and aptitude tests. All fieldworkers were graduates, at the time unemployed, or housewives. Training took place at the end of February and fieldwork lasted from March to May.

Letters were sent to landlords or their agents in advance of fieldwork explaining the purpose of the survey. All landlords or agents in Sheffield, the rest of South Yorkshire, Nottinghamshire and Derbyshire were contacted for personal interviews. Only those living outside this area were sent postal questionnaires.

Response

As a result of increasing the sample addresses to include all addresses for which ownership details had been obtained (subject to the 'maximum three' rule), interviews were achieved for approximately the required sample of addresses. In fact information from landlords was gathered for 482 of the sample addresses and this involved interviews with 330 landlords or their agents. Of these 482 addresses, 70 were in HAA, 80 in GIA, 94 in EXCL, 183 in RIC and 55 in HMO. It should be pointed out, however, that information was obtained for more than 55 HMOs, since many of the 183 RIC addresses were HMO addresses.

Consequently, the survey enabled the researcher to gather a substantial amount of detailed address specific information connected with improvement and letting policies and the effect of local authority policies on 482 private rented addresses, as well as a good deal of background information about the owners of these 482 addresses.

The 482 addresses represent a response rate, as far as addresses are concerned, of 44% of the tenant survey private rented addresses for which there were ownership details. It must, however, be reiterated that it would not have been possible to have collected address specific information for all the 1,094 tenant survey addresses whose owners were identified, because of the 'three maximum' rule already discussed. Appendix Table 2.2 lists, for each sample area, the maximum number of

addresses about which landlords could have been interviewed on the basis of this rule. For example, although full ownership details were available for 162 HAA addresses the maximum possible survey coverage was 129 of these. Ignoring for the moment the difficulties of interviewing agents about all the addresses sampled for the landlord survey under their management, it would at the most have been possible with no non response to have achieved coverage of 947 addresses. On this basis the 482 addresses represent s a response rate of 51%.

This would be regarded as disappointingly low, were it not for two important factors which must be taken into account in assessing the response. Before these are discussed, however, it should be stressed that fieldwork staff often went to considerable lengths to get in touch with landlords, and to engage their interest in the survey. There are many examples on the interviewers' 'call records', of a dozen or more attempts to contact a landlord, both successfully and otherwise.

The two factors which should be borne in mind in interpreting this response are, firstly, the inherent problem of achieving full coverage of sampled addresses when interviewing agents, and, secondly, the level of response amongst the larger landlords.

The first factor has been discussed in detail alre ady. It should merely be noted that 254 of the addresses sampled for the landlord study involved agents. Considerable success was achieved in obtaining address specific information for these addresses from interviews with the agents (112 addresses were covered in this way), but it simply was not feasible. for the reasons already described, to have expected to have achieved full The scale of the shortfall can be gauged from the last series coverage. in Appendix Table 2.2 It will be seen, for example, that 107 addresses were owned by landlords who were interviewed and who owned Due to the 'three maximum' rule only 83 of these properties in HAA. addresses were selected for interview. The fact that interviews were obtained for only 70 of these addresses, arises from the fact that in the case of 13 addresses it was not possible to complete a full interview with an agent about all the HAA addresses under his management, owned by clients with HAA properties. Had it been possible in all cases the total sample from all sample areas would have been 561 not 482, the non-response element therefore includes 79 addresses, where agents were understandably unable to complete an interview for all the addresses owned by a client, whose addresses were included in the achieved sample (and some limited postal response at address level from one or two landlords).

The second factor to be considered in the interpretation of non-response is the fact that, although address specific information was finally achieved for only 482 addresses, these addresses were owned by landlords who, taking all the other sample addresses they owned into account, owned 649 or 59% of the sample addresses for which there were full ownership details. Although, because of the sampling rules adopted for addresses owned by the landlords with four or more sample addresses, detailed address specific information was not collected for all these addresses, the survey has incorporated the opinions and attitudes of the owners of 59% of private rented addresses.

Thus, although at address level the survey has achieved a response of only 44% it has achieved coverage of the owners of 59% of addresses. The reasons for the difference are two fold. First, because of the 'maximum three' rule and the inherent partial non-response for addresses managed by agents. Thus, although up to three of larger landlords' addresses were included, and some of the (maximum of three) addresses owned by agents' clients were included in the survey, many addresses were not, inevitably, the subject of an interview.

There was a higher response amongst larger landlords. Appendix Table 2.2 shows, for example that 39% of all HAA addresses were owned by landlords who owned four or more addresses in two or more sample areas. It also shows that 46% of the HAA addresses owned by landlords who took part in the survey belonged to landlords who owned four or more addresses in two or more sample areas. Appendix Table 2.4 shows the proportion of sample addresses in each sample area, owned by landlords of different sizes who took part in an interview. It will be seen that 50% of all the sample addresses which belonged to those who owned just one sample address, belong to landlords who took part in an interview. However, 65% of all the sample addresses belonging to those owning both 2-3 and four or more sample addresses, were owned by those who took part in an interview.

APPENDIX TABLE 2.4

PROPORTION OF ALL SAMPLE ADDRESSES, BY LANDLORD SIZE BELONGING TO LANDLORDS WHO TOOK PART IN AN INTERVIEW

A Marana Ormod by		All				
Addresses Owned by Landlord who Owned:	наа	GIA	EXCL	RIC	НМО	Addresses
l address only in whole sample	53%	39%	48%	54%	49%	50 %
2-3 addresses in whole sample	82 %	55 %	66%	67%	58 %	65%
4 or more addresses in whole sample	66%	63%	69%	58 %	86%	65%

What, however, were the reasons for non-response? Of the 245 landlords who did not take part in the survey. 27% were not contacted at all, despite the fact that interviewers often made more than four attempts to contact them. It should also be noted however, that as many as 46% of the landlords not taking part in the survey, refused to do so. They represent 112 or 19% of the 575 landlords who were contacted (either personally or through their agents). The reasons given were varied but can be grouped Firstly, there were those who said they were not into four types. 'typical'. Many of these were landlords owning just one sample address and who claimed that, as they owned only one or a few properties. they were not typical of landlords and did not see any point in taking part: especially, a number said, as they intended to sell their property or peroperties as soon as possible. Despite interviewers' assurances to the contrary - in other words that they were, indeed, typical of landlords and that it was important to the success of the survey that as many took part as possible, they said they could not see the point in giving an interview and were not interested.

Secondly, there were those landlords who were antagonistic to the survey. Interviewers recorded comments which embraced concerns about confidentiality of the information which was being collected, antipathy to

the concept of social surveys in general, and a dislike of a survey of landlords in particular which, they felt, was an intrusion into a private business matter: 'What I do is my business'.

Thirdly, were landlords who considered the survey was a 'complete waste of time'. In many cases these landlords expressed sympathy with the research objectives but stated, often with some force, that 'the Government knows all about our problems, what's the point in finding out something they already know, they've never done anything about it in the past and they won't do anything now'.

Fourthly, were those who were just too busy to take part. Interviewers' 'call records' contain notes illustrating this point - abandoned or missed interviews which had been arranged, notes about times to ring up and find when the landlord would next be at home, and notes to indicate that t he owner was 'far too busy with other things at the moment'. 8% of landlords were either away, or too ill, or too old to take part. In some of the latter cases, such initial responses later led to a 'phone call to the office from a relative (who often proved to be responsible for the management of the property on behalf of an elderly relative) offering to see an interviewer. 4% said that they no longer owned the address and did not know who the new owner was. There were other cases where this happened, and because the new owners' name was given to an interviewer, it was possible to conduct an interview with them. In 9% of cases the Usually this arose when the Post address proved to be the wrong one. Office returned the original letter sent out in advance of fieldwork. Finally, it was not possible to interview 5% of landlords in circumstances where the managing agent was, understandably, unable to conduct further interviews on behalf of several clients.

Having dealt with the reasons why landlords did not take part in the survey, and considered at some length the reasons given by those who refused to do so, the extent of cooperation given by those who took part should also be emphasized. The help rendered by agents has already been discussed. The extent to which landlords gave a lot of help must also be mentioned. In many cases landlords said that they were extremely interested in the survey and were very willing to cooperate. Many went to considerable trouble to consult records in the course of interviews, on

matters like the cost of improvements. Many went into a good deal of detail on questions which they were asked and although interview time was not coded up, office records show that some of the fieldworkers were spending two, and in one or two cases, three hours with a landlord.

Presentation of Results; Grossing up of Results

Many of the results of the survey are presented in terms of addresses rather than of landlords. Thus, for example, information improvements is presented in terms of the proportion of the 482 sample addresses, which have been improved by their owners, rather than in terms of the proportion of landlords who have carried out improvements to properties in their ownership. The results of the questions which were not specific to sample addresses are similarly presented. example, information about the kind of policy changes landlords wanted to see, is presented in terms of the proportion of the 482 sample addresseswhich were owned by landlords wanting, for example, to see changes to local authority policies. By presenting the results in this way it is possible to identify the proportion of addresses which were owned by landlords taking certain decisions (such as willingness to improve or intending to sell) holding particular attitudes and opinions about policies.

There is, however, a risk in presenting the information only in terms of the proportions of the 482 addresses. It has already been noted that a greater proportion of landlords with more than one sample property were interviewed compared with those who owned only one sample address. However, because of the 'maximum three' rule, and because of difficulties of achieving interviews about all two or three addresses of a larger landlord when an agent was interviewed, information about all the sample addresses belonging to larger landlords was not collected. Consequently, although larger landlords are represented to a greater extent than smaller landlords, the sample properties owned by the larger landlords are underrepresented amongst the 482 addresses for which address specific information was obtained. Appendix Table 2.5 shows this very Thus. 35% of all addresses for which there was full ownership details belong to landlords who owned four or more sample addresses. However, because these landlords were more likely to have taken part in

APPENDIX TABLE 2.5

ADDRESSES BY LANDLORD SIZE FOR ENTIRE SAMPLE, FOR LANDLORDS WHO WERE INTERVIEWED,

AND FOR WHICH ADDRESS SPECIFIC INFORMATION WAS COLLECTED

Addresses owned by landlords who owned:	Total addresses on ownership files	Total addresses owned by landlords who were interviewed	Total addresses for which address specific information obtained during interview
	%	%	%
1 address only in whole sample	37 • 9	32.2	45.2
2-3 addresses in whole sample	27.5	30.2	38.6
4 or more addresses in whole sample	34.6	37.5	16.2
			
TOTAL ADDRESSES	1094	649	482

the survey, they owned 37% of all the addresses belonging to landlords who did take part in the survey. But because they owned more than three addresses, interviews could be conducted about only a small proportion of the addresses in their ownership. Consequently only 16% of the 482 addresses for which address specific information was collected were owned by these larger landlords, although they owned 35% of all sample addresses. It will be seen, therefore, from the final column of Appendix Table 2.5, that addresses belonging to those owning just one, and, in particular 2-3, are over-represented in the sample of 482 addresses.

The risk of presenting results simply in terms of the 482 addresses arises when the results are related to the size of a landlord's ownership. When this occurs, any results expressed in terms of the sample of 482 addresses, will not be representative of the private rented sector at large. from which the sample was drawn, because it will over-represent the in respect of addresses owned bу small landlords under-represent the findings in respect of addresses owned by large So that, for example, if addresses owned by larger landlords were more likely to be improved, and if such landlords were more likely to be looking for changes to local authority policies, these findings will not be proportionately represented amongst the 482 in the true proportion that they would be found in the population. There was a real danger, therefore, that reliance on the 482 addresses would provide a distorted picture.

This danger was avoided by a grossing up procedure which weighted the results. The procedure adopted was to gross up the results for each address, by the reciprocal of the sampling fraction for the strata from which the address was taken, for each sample area. For example, only twelve of the seventy addresses for which interview data from landlords was collected amongst HAA addresses were owned by landlords owning four or more sample addresses. Altogether such landlords owned 74 addresses in HAA. This represented a sample of 16.2% of such addresses. When grossing up, therefore, the findings for HAA addresses belonging to landlords of this size were weighted by 6.17. The full weights are shown in Appendix Table 2.6 and when applied to the results for all sample areas, yield a total grossed up sample of 1,122 addresses, with the addresses belonging

to landlords of different sizes represented in the correct proportions, on the assumption that the addresses and the landlords included in the survey are representative of the wider population.

APPENDIX TABLE 2.6

WEIGHTS USED IN GROSSING UP RESULTS OF 1980 LANDLORD SURVEY

Addresses owned by landlords who owned:	наа	GAI	EXCL	RIC	НМО
1 address only in whole sample	1.88	2.57	1.83	1.81	1.78
2-3 addresses in whole sample	1.30	1.78	1.64	1.58	1.73
4 or more addresses in whole sample	6.17	3.65	5.05	6.86	2.33

The grossing up procedure did not, however, incorporate a factor to take into account the differential sampling fractions used for each sample area when selecting addresses for the tenant survey. Consequently, when results are expressed for the total of all addresses, undifferentiated by sample area, addresses from RIC are under-represented in relation to their true proportion of inner city addresses. However, results are presented in each chapter for each sample area and discussion highlights the nature of differences which exist between areas. Checks on the results of analyses for the weighted total of all addresses have confirmed that no distortion occurs in the results from the fact that the tenant survey sampling fractions have not been incorporated in the grossing up procedure.

APPENDIX 3

METHODS USED IN 1985 FOLLOW UP SURVEY OF 1979 PANEL ADDRESSES IN INNER SHEFFIELD AND THE 1985-86 SURVEY OF LANDLORDS

1985 Survey of 1979 Panel Addresses: Introduction and Sample Frame

The purpose of this survey was to call back at all the private rented addresses identified in the earlier survey carried out in inner Sheffield. As explained in Chapter 12 HMOs were excluded from this resurvey, so it was really a recall at addresses which were occupied by a single household in 1979, both those let furnished as well as those let unfurnished. intention of the survey was to find out what changes had occurred in the six years afterwards. In particular, to find out at how many addresses there had been a change in occupancy, and whether these had led to sales or relets by landlords; to find out how much improvement and repair work had been done since 1979; to find out what change had occurred to the condition of the property, repeating the 1979 external condition survey; what sorts of people had moved in to private renting and the kind of agreement they had with their landlord; what rents tenants were paying in 1985 compared with 1979 (which inter alia, could be related to information gained from the resurvey about capital values, both vacant possession and sitting tenant prices); and also to see how many tenants had had a change in landlord. Finally, an important objective was to collect the name and address of the current landlord/agent of private rented addresses as a basis for the subsequent resurvey of landlords.

It will be remembered that in order to ensure that a representative sample of privately rented housing was obtained, the 1979 survey was a "sieve" а sample of private sector residentially First, rated survey. hereditaments was drawn (omitting those scheduled for clearance). private rented ones were identified by doorstep contact, enabling the elimination of addresses belonging to owner occupiers, housing association institutional landlords such as the University and Authority. It was also a sample which had been stratified by "policy area". Disproportionate samples were taken from each area in order to get adequate sample numbers for comparison purposes - important because the 1979 survey was the basis for a study of the impact of local policies on private landlords. In particular, improvement areas were over represented in the sample, by comparison with the "rest of the inner city".

In 1979 there were four sample areas (apart from the special HMO sample - of no relevance to the current survey).

- 1. Housing Action Areas (HAAs) declared up to 1979 all these addresses had been removed in 1975/76 from the local authority's provisonalslum clearance programme.
- 2. Ex clearance areas addresses also removed from intended clearance at the same time as the addresses included in the HAAs, thus constituting a comparable "control group" in relation to the HAAs.
- 3. General Improvement Areas declared from 1972 onwards in Sheffield.
- 4. The rest of the inner city which in "population terms" dominated.

In 1985, a fifth sample area was devised, because many of the "ex clearance addresses" (the HAA "queue") had by then been included in further HAA declarations since 1979, together with some "rest of the inner city" addresses. Thus, this new sample area was largely drawn by splitting the 1979 ex-clearance one into two, comprising those that had been included in new HAAs and those that, by 1985, had not.

The sample frame for this follow up, was the list of sample addresses let in 1979 to a single household. In other words, HMOs were excluded. As the discussion in Part 4 of the thesis has shown, definitions of HMOs have often been a "grey area". Under some definitions, (particularly in respect of town and country planning legislation), a furnished house let to a group of students, sharing the house, and living as one household would not(now) be counted as a HMO, but under others, (particularly the IEHO's definitions), it would. For the purposes of the 1985 follow up, houses let in this way i.e. let furnished to a group of people living as one household (using the 1977 NDHS - and, subsequently, 1981 census definition), were included. All other HMOs were excluded, for the reasons explained in Chapter 12.

The records of the 1979 panel were retrieved to distinguish those which were HMOs from those which were not. The addresses concerned were batched up into 25 areas for fieldworkers (see below). Interviewers were not given any information about an address's 1979 status - only the postal address and the 1979 sample number. When interviews were completed relevant data from the 1979 record about each address was attached to the 1985 record of the address to enable comparisons over time (e.g. about rent) to be made.

It should be stressed that the confidentiality of all the interview data has been respected. No information enabling individuals to be identified has ever been held on computer file. Questionnaires have always been held in secure locked steel framed cabinets and were shredded once the computer records had been validated. The computer records of the 1979 and 1985 samples contain only a sample number as a unique identifier. The postal addresses which corresponds to these numbers are held separately (not in machine readable format), and have been kept in a secure way in case a further follow up of the panel is undertaken.

1985 Survey Management and Response

A 100 per cent call back at all the 1,068 addresses rented by single households in 1979 from private landlords were attempted. questionnaire design and piloting, the survey commenced at the end of May 1985. Twenty-five experienced interviewers were employed interviews, together with one additional interviewer doing fieldwork checks. A two day training programme included training in the use of the external condition schedule. The survey was concluded within a month with some non-response follow up work going on in to the subsequent month. addition 4 houses were chosen at random from each interviewer's quota and the house condition survey was repeated by the researcher as a check on interviewer accuracy and variability. There was no statistically significant difference in the interviewers' assessment and the research team's assessment of the 100 houses. June was occupied by fieldwork July with checking and coding questionnaires control work: preliminary work on the landlord survey); August with punching.

Appendix Table 3.1 shows that the survey had a good response. Eighty-six per cent of the 1979 addresses were still occupied. Interestingly, the vacancy rate in 1979 private rented addresses is higher in the special areas than in the rest of the inner city, where it is as low as 5 per cent. The vacancy rate was particularly high in new HAAs and in ex-clearance areas, reflecting the degree of renovation activity going on in both areas, where active decanting of public sector addresses had been occurring prior to improvement.

A high response rate (86 per cent) was achieved at occupied addresses, enabling successful interviews with 642 households at 589 private rented sector addresses (i.e. some houses became HMOs), 173 owner occupied ones, and at 29 by then belonging to housing associations and City Council. From the non-response follow up it can be estimated that the tenure of these latter addresses, is very similar to the tenure of the addresses where interviews were carried out. There was, therefore, no bias in the results in respect of the tenure of addresses. Final checking of the 1985 questionnaires revealed that 8 houses, which had been identified as occupied by one household in 1979, had been incorrectly included in the 1985 follow up - they had in fact been HMOs in 1979 - mainly by virtue of having resident landlords. They are omitted from the analysis in Part 3 of the thesis.

1985-86 Survey of Landlords: Design and Management

As with the 1980 landlord survey, which was linked directly to the 1979 tenant survey, the survey of landlords in 1985-86 was directly linked to the follow up survey of the 1979 sample still in the private rented sector in 1985. In particular, information about landlords' policies for each of the sample addresses in their ownership was required, as well as their policies and opinions in general.

Each of the private rented tenants interviewed in 1985 was asked to provide the name and address of their landlord - or the agent. Including totally unusable replies (like "Mr Smith, England") as part of the non-response, the names and addresses of the landlords of 92 per cent of the total sample of 581 addresses was obtained, with almost no variation between the five sample areas - old HAAs, new HAAs, GIAs, addresses in

					SAMPI	LE AREA	S					
	HAAs		GIAs		EX-		HAAs		REST		TOTAL	
	DECL					RANCE	DECL	-	INNE			
		<u>'79</u>			1975		SINC		CITY			·
	No.	%	No.	%	No.	%	No.	%	No.	%	No.	%
ALL SAMPLE ADDRESS:												
Vacant	15	(9)	21	(8)	11	(10)	31	(15)	17	(5)	95	(9)
Demolished	8	(5)	4	(1)	_	(,,,,	18	(9)	19	(6)	49	(4)
Non-residential etc	3	(2)	1	(<1)	· -		1	(<1)	4	(1)	9	(1)
Occupied	140	(84)	244	(90)	94	(90)	<u>160</u>	(76)	<u>277</u>	(87)	915	(86)
TOTAL addresses	166		270		105		210		317		1068	
OCCUPIED ADDRESSES:												
Refusal	10	(7)	13	(5)	8	(9)	15	(9)	22	(8)	68	(7)
Non-contact	18	(13)	14	(6)	3	(3)	8	(5)	13	(5)	56	(6)
Successful contact	112	(80)	217	(89)	<u>83</u>	(88)	<u>137</u>	(86)	242	(87)	<u>791</u>	(86)
TOTAL occupied	140		244		94		160		277		915	
CONTACT ADDRESSES INTER	VIEWED											
Property still											_	
privately rented	92	(82)	165	(76)	63	(77)	95	(69`	174	(72)	589	(75)
(Total PRS Hseholds)*	(101)		(173)		(74)	4 . 0 .	(105)	4 - 6 >	(189)		(642)	
Owner occupied	19	(17)	41	(19)	15	(18)	35	(26)	63	(26)	173	(22)
Now HA or council	1	(1)		(5)	5	(5)	7	(5)	5	(2)	29	(3)
	112		217		83		137		242		791	

<u>Notes</u>

^{*}NB A number of addresses have become HMOs since 1979.

^{≠ (}PRS = Private Rented Sector)

areas removed from the slum clearance programme and the rest of the inner city. In the end (see below) the names and most of the addresses of 305 landlords owning 534 properties were identified.

Two problems had to be addressed in carrying out the survey, both of which had been confronted in designing and carrying out the 1980 landlord survey.

First, for nearly a third of the addresses, only the name of the agent had been given. To identify the owners, the agents were asked to provide the names and addresses of their clients. The Register of Fair Rents was also inspected. In almost all cases the managing agents were very helpful in giving the information needed, but a number asked that they be interviewed about their clients and their properties, rather than their clients themselves. In most cases the number of clients and properties involved with each agent was small and questionnaires were completed for all the sample properties under the management of these agents. However in one or two cases, the agents managed a score or more of sample properties. It was clearly going to be impossible to interview them about all of these properties, without an unrealistic commitment of time - and patience - on the agents' part.

The second problem was that a significant proportion of the sample was owned by landlords with more than one sample address. Indeed, only 43 per cent of them had landlords who owned only one sample address - though a further 19 per cent had landlords owning only two of them in all. On the other hand 24 per cent had owners with 10 or more sample addresses - and only 10 landlords were involved. On the basis of the pilot questionnaire. it was concluded that where a landlord owned up to three sample addresses. the landlord could be interviewed about all these addresses. 67 per cent of the sample addresses and 94 per cent of the landlords. But as far as the remaining addresses were concerned, interviews - so far as the sample addresses were concerned - were restricted, as in 1980, to a maximum of three addresses per landlord (chosen at random from each landlord's "portfolio"). Thus, 6 per cent of the landlords owned 33 per cent of all the addresses but information on their policies about these addresses was obtained only in respect of 31 per cent of these, i.e. 10 per cent of the total.

As a result of adopting this constraint there was a target of interviewing the 305 identified owners about 401 of their addresses - hoping that as high a response as possible from the large managing agents could be achieved. 401 addresses was the maximum under the "up to three per landlord rule" and assumed that agents would cooperate.

The questionnaire was piloted in October 1985 and was modified in a number of respects, especially in relation to the questions on returns. pilot had asked landlords to be explicit about the returns they wanted, in terms of actual rates of return, but landlords found it difficult to answer these questions. The final questionnaire adopted will be found in the complete set of all the questionnaires used in 1985-86 in Appendix 5. Ten experienced fieldwork staff were recruited. The survey started in early November but took longer to complete than had been anticipated. This was partly because the timetable meant that the survey was still underway as Christmas approached and, as a consequence, fieldwork ceased for nearly a month, but it was also because the task of following up leads to find landlords who had 'gone away' proved more time consuming than had been allowed for. A lot of time was also taken up when landlords passed interviewers' on to their agents (including accountants and solicitors), to check details, or to do all or most of the interview. And one interviewer was taken ill. It was not until the end of February 1986 that the survey had been concluded. Checking, coding and punching were completed in March.

In the end, the effort to achieve as high a response as possible was justified. Information about the opinions and policies of 215 landlords was obtained, along with information on their specific policies for 273 sample properties. After deducting from the sample, 24 owners (and their addresses) who were untraceable - either because they were deceased or their successors unknown or because they had moved from their addresses and simply 'gone away', the response rate is 76 per cent as far as landlords are concerned and 74 per cent as far as target sample addresses are concerned. The response rate is similar for all sizes of landlords, although the properties owned by large landlords are under-represented in this sample because of the self-imposed restriction to interview them about a maximum of three properties. Thus whilst landlords with ten or

more of the total 1985 sample owned 24 per cent of the total, they owned only 9 per cent of the sample for which there was address specific information from the landlord interviews. If this distorts the results (because of differences in opinions or policies according to landlord size) they have been weighted by the method adopted in 1980 i.e. the reciprocal of the sampling fraction of addresses according to whether the landlord owned 1, 2, 3 or 4 or more sample addresses.

A factor which was important to the satisfactory response rate was the co-operation of the agents. Where they had few of the sample properties and where they themselves were interviewed, interviews were given in respect of all properties they managed. But it was impossible to ask the larger agents to answer questions about a score or more properties. These agents readily co-operated in giving interviews for a sample of properties for a number of clients, and for the rest they filled in a self completion questionnaire for all the rest of the sample under their management

Finally it should be noted that a short postal questionnaire was sent to landlords living well beyond Sheffield - and also to landlords with whom interviewers found contact difficult.

As a result of using the shorter self completion and postal questionnaire for these 60 cases, the final data set has 'missing' information in respect of the attitudinal questions omitted from the shorter schedules used.

APPENDIX 4 QUESTIONNAIRES USED IN 1979-1981 SURVEY

Appendix 4(ai)	Survey of Private Renting Households 1979- Address Eligibility Record
(aii)	Record of Accommodation Units in Eligible Addresses
(aiii)	External Condition of Eligible Address
(aiv)	Household Interview
Appendix 4(bi)	Landlord Interviews Ownership Details and Interview Call Record
(bii)	Address Schedule
(biii)	Personal Schedule
(biv)	Postal Questionnaire
Appendix 4(ci)	Interviews with 'Movers Out' Contact Details and Interviewer Call Record
(cii)	Household Interview Schedule
(ciii)	Postal Questionnaire
Appendix 4(di)	Interviews with 'Movers In'

(dii) Household Interview Schedule

SCER -299 Western Bank

Sheffield S10 2UD (0742) 760607

SURVEY OF PRIVATELY RENTING HOUSENOLDS 1979: ADDRESS ELIGIBILITY RECORD

	_	CARD 1
	:	(1-7)
Sample Address:	Data Type	1
	Sample Issue No.	
	Interviewer No.	. • •
	0	(8-26)
	F Hereditament Code	
ADDRESS CALL RECORD	Rateable Value	• • •
Day Date Time	E Area Status Code	• •
lst call	C Polling District Code	• • •
2nd call	0 Ward Code	• •
3rd call	E Registered HMO	•
4th call		(27-29)
	No. of household interviews	• •
	No. of calls made	•
	The second of th	(30)
Address i	Whole house	1
Add Pes 1	Flat - converted	5
	- purpose built	3
	- over commercial premises	4
	Other (Specify)	5
		(31)
COMMENTS ADDRESS O	CALL OUTCOME	
	CODE ONLY OF CODES 1 - 29	
	0000 0100 01 00000 1 - 2)	
RING ONE	ress occupied - Mo contact	1
RING ONE Adda Adda	ress occupied - Mo contact	1 2
RING ONE Adda Adda Adda	ress occupied - Mo contact ress unoccupied ress boarded up	_
RING ONE Adda Adda Adda No	ress occupied - Mo contact ress unoccupied ress boarded up trace of address	2 3 4
RING ONE Adda Adda No a Tota	ress occupied - Mo contact ress unoccupied ress boarded up trace of address al refusal (give reasons)	2 3 4 5
RING ONE Adda Adda Adda No Tota Adda	ress occupied - Mo contact ress unoccupied ress boarded up trace of address al refusal (give reasons) ress demolished	2 3 4 5 6
RING ONE Adda Adda No Tota Adda Non-	ress occupied - Mo contact ress unoccupied ress boarded up trace of address al refusal (give reasons) ress demolished -residential address	2 3 4 5 6 7
RING ONE Add: Add: Add: No Tote Add: Non- Ins	ress occupied - Mo contact ress unoccupied ress boarded up trace of address al refusal (give reasons) ress demolished	2 3 4 5 6

INTERVIEWER: EXPLAIN FURFOSE OF YOUR VISIT TO RESPONSIBLE ADJUN

	(PREFERABLY HEAD OF HOUSEHOLD)			** · **	
•		ADDRESS	CALL OUTCOME		
					-
E.1	Do you own, or are you buying the			(32-33)	
D. I	accommodation at (ADDRESS)?	VPC			
			E.1(a) $ E.2$		
-	(a) May I check, are there any persons	101	D . Z		
	at this address who pay you rent				
	for their accommodation or whe				
	live here rent free?	YES:	E.1(b)	,	
		NO:	RING CODE	21	1
•.	(b) Do you provide board for any of				ł
	these people?	Mana .	\$ 70 S		ŀ
		NO:	RING CODE		
		NO:	RING CODE	11	
E.2	SHOW CARD A: Locking at this oard,				
	can you tell me, do you rent, or are				1
	you provided with rent free accommo-				1
	dation at this address from any of				
	the organisations listed on the card?	YES:	ENTER CODE	2	
. ♦•	•	NO/DKI -	FROM CARD E.2(a)		
	(a) CUROF Mat in second	NO) DR4 -	D. 2(a)		
•	(a) CHECK: That is, you rent or are provided with rent free accommo-				
	dation from a private individual	•			
	or company?	YES: —	E.2(b)		
		NO: REP	EAT FROM E.1		
	(b) Are there any other tenant				1
	households at this address?	YES: -	E.3		
•	•	NO:			
	(c) Are you provided with board?				1
	fol wie hog broatger at the postat	YES:	RING CODE	27	1
		NO:	RING CODE	15	
E.3	Is board provided for all, some, or none			<i>'</i>	
254.5	of the tenants at this address?	•			
w		ALL:	RING CODE	28	1,
		SOME: -			1
	• •	NONE:	RING CODE	13	1
E.4	Are there more than six boarders				
·	at this address?	24720			
		YES:	RING CODE	29	1
		NO:	RING CODE	14	1

	•			Card 2
				(34)
E 19		AL DOORS AND WINDOWS:		
	(a)	No defect to woodwork apparent	RING CODE	1
				(35–36)
	(b)	Localised decay in window frames and sashes	ENTER NO.	• •
				(37–38)
	(c)	Extensive decay in above, need replacing	ENTER NO.	• •
			•	(39),
	(d)	External doors and frames need replacing	ENTER NO.	•
				(40)
E 20	PAINTIN	IG:		
	(a)	Newly painted		1
	(b)	Painting in good condition		2
	(c)	Needs repainting		3
				(41)
E 21	ROOF CO	OVERING:		
	(a)	No defects apparent		1
•	(b)	A few slates slipped/broken		2
	(c)	Patches of slates need replacing		3
	(d)	Replace whole of ONE roof slope/	s	4
		TWO		5
		(e.g. turnerised)		
				(42)
E 22	ROOF ST	RUCTURE:		
	(a)	No defects (straight ridge and pitch)		1
	(b)	Slight deformation of ridge and	pitch	2
	(c)	Extensive		3
	(a)	Roof spread		4

•

			Card 2
			(43)
E 23	CHIMNEY		1
	(a)	No defects apparent	
	(b)	Stacks need repointing; Fix/replace flashing	2
	(c)	Pots loose and repairs as in (b)	3
	(d)	Stacks leaning and need replacing	4
			(44)
		For (b), (c), or (d) ENTER NO. AFFECTED	•
			(45)
E 24	EAVES,	CUTTERS AND RWP:	
	(a)	No defects apparent	1
	(b)	Renew RWP only	2
	(c)	Renew gutter only	3
	(d)	Renew gutter and RWP	4
	(e)	Complete renewal of eaves, gutters, RWP and barge boards	5
			(46)
		For (b), (c), or (d) ENTER NO. AFFECTED	•
			(47)
E 25	ATTIC W	INDOWS:	
	(a)	No skylight	1
	(b)	Skylight only	2
	(c)	Existing dormers need repair	3
	(d)	Existing dormers inadequate in size	4
		·	(48)
E 26	FIRE ES	CAPE:	
D 20	(a)	Present	1
	(b)	Not present	2

.

Sample Issue No. Interviewer No.

SHEFFIELD CENTRE FOR ENVIRONMENTAL RESEARCH 299 Western Bank (0742) 760607

SHEFFIELD S10 2UD.

SURVEY OF PRIVATELY RENTING HOUSEHOLDS 1979: EXTERNAL CONDITION OF ELIGIBLE ADDRESSES

Sample Address:

				Card 2 (24-25)
E 11	The address is: (RING CODE)	Mid-terrace without	offehot	01
	(RING CODE)	Mid-terrace with 1 s		02
		Mid-terrace with 2 s	-	03
		End-terrace without	, ·	04
		End-terrace with 1 a		05
		End-terrace with 2 a		06
		Semi-detached	Judicy of Blide	07
		Detached		08
		Purpose-built flats		09
		Flat over commercia	l premises '	10
			•	
				(26)
E 12	Date of constru	ction:		
D 12	(RING CODE)		Pre 1919	1
			1919–1945	2
			Post 1945	3
		•		(27)
E 13	Number of store	eys (excluding attic):	ENTER NO.	
D -3			•	
				(28-29)
- 34	Width of build	ing frontage (metres):	ENTER NO.	(20-29)
E 14	Width of build.	110 napo /montep) .	Dittal 110	' '
				L

EXTERNAL CONDITION

		Card 2
		(30)
E 15	How many elevations did you survey? ENTER NO.	•
		(31)
E 16	FOUNDATIONS:	
	(a) No evidence of settlement	1
	(b) Some settlement, but no longer active	2
	(c) Localised live settlement (cracks on bricks/mortar, courses out of alignment)	3
	(d) Extensive live settlement (major cracks over whole wall, lintels and sills out	
	of true) Over One whole wall/s	4
	Two	5
	Three	6
	Four	7
		(32)
E 17	EXTERNAL WALLS:	
	(a) No defects to pointing and bricks/stones	1
	(b) Bricks/stones in good condition; repointing needed	2
	(c) Localised spalling/crumbling of surface plus repointing	3
	(d) Extensive	4
	(e) Deformation of wall (bulge observed)	
	One wall/s	5
	Two	6
	Three	7
	Four	8
E 18	DAMPNESS:	(33)
B 10	(a) DPC fitted (holes, electrodes visible)	1
	(b) No DPC, but no signs of dampness	2
	(c) Rising damp to sill level at ground floor	3
	(d) Rising damp as in (c) in combination with higher external ground level compared with internal level	4

299	Wester	n Be	ınk		
Shef	field	S10	2UD	(0742)	760607

Sample	Issue	No.	*****
Intervi	ewer	No.	-

SURVEY OF PRIVATELY RENTING HOUSEHOLDS 1979:

RECORD OF ACCOMMODATION UNITS IN ELIGIBLE ADDRESSES

INTERVIEWER:

This record sheet is to help you complete a list of A.U's in eligible addresses and a record of interviews held. This sheet must be attached to the ADDRESS ELIGIBILITY RECORD.

- E.5 How many Accommodation Units are there at this address?
 By A.U's, I mean the spaces within (ADDRESS) which are let as separate lettings, including any space which is occupied by
 - (a) (TO OWNERS) you as owner of this address?
 - (b) (TO RENTERS) your landlord if he or she lives at this address, and any vacant units?

CARD 1 (34-35)

ENTER NO. OF A.U'S

INCHES FRANCES Get description of location of each A.U. Enter below A.U. Numbers. interview with owners, as in Manual CC COSSISTE Household Interview with all tenants at the address (36-40)(41-45)(46-50)(51-55)(56-60)(61-65)(66-70)(71-75)(76-80)A.U. Number Location TENANT HH Interview No. Call Record 1st call 2nd call 3rd call 4th call Number of Calls • HH Interview Success Complete Partial No Contact after 4 calls Refusal (Specify) Other (Spenify) To. .. e Ognar Occupied Vacant Tenant Subtenant

	INTERVIEWER: For Houses in Multiple Occupation it will be necessary for you to check on the number of shared amenities at the address.	CARD 2	e see e
	Data Type Sample Issue No. Interviewer No.	2	. e sgr
E.6	House in multiple occupation? Yes No	(8) 1 2	4
E.7	All A.U's at address self contained? Yes No	(9) 1 2 (10-21)	-
E. 8	Shared Amenities? W.C. (1 separate)—[No. Shared No. Persons Sharing		4
	Eath/Shower No. Shared No. Persons Sharing		
	Stove in kitchen - No. Shared No. Persons Sharing		
	Wash hand Basin - No. Shared No. Persons Sharing		
E•9	Highest Floor Occupied? ENTER FLOOR NO. ———————————————————————————————————	(22)	
E.10	Inside "kick through" panel? Yes	(23)	
	No	2	
	DK	3	

ENVIRONMENTAL CHARACTERISTICS

			Card 2
E 27	Does building have front garden?		(49)
<i>L</i> -,		Yes	1
		No	2
			(50-51)
	ENTER DEPTH OF FRONT GARDEN	IN METRES	• •
			(52)
E 28	Can occupants park car(s) within curtilated of building?	ge	
		Yes.	1
		No	2
			(53)
E 29	Is external condition of building better the same or worse than adjacent building		
		Better	1
		Same	2
		Worse	3
			(54–55)
E 30	How many trees on the street within 100 metres of the building?		
		ENTER NO.	• •
			(56-57)
E 31	How many cars are parked on the street within 100 metres of the building?		
		ENTER NO.	• •
			(58)
E 32	Is there a factory within the immediate vicinity of the building?		
	Vicinity of the building:	Yes	1
		No	2
			(59)
E 33	Is there any derelict land within the immediate vicinity of the building?		
	, C	Yes	1
		No	2

SHEFFIELD CENTRE FOR ENVIRONMENTAL RESEARCH
299 Western Bank
SHEFFIELD S10 2UD. (0742) 760607

SURVEY OF PRIVATELY RENTING HOUSEHOLDS 1979: HOUSEHOLD INTERVIEW

			CARD 1	
	Sample Address:		(1-10)	
	Dempie Addioss	Data Type	3	
	A.U. Number:	Sample Issue No.		
	Location of A.U.:	Household Interview No.		
		Interviewer No.		
	Interview Started:	Card No.	1	
	Finished:			
			(11)	
	INTERVIEWER:			
	INTRODUCE YOURSELF AND PROJECT FIRST CONTACT WITH THE HOUSE			
Q.1	May I check, is this the only house	sehold living in		
4.2	this letting? By household, I me people living regularly in the acc	ean a group of		
	who are catered for by the same people or who have common catering arrangement meals together.	erson each day,		
	ENTER NO. OF I	HOUSEHOLDS IN A.U.		

INTERVIEWER:

IDENTIFY THE HOUSEHOLDS IN THIS A.U. AND COMPLETE A SEPARATE HOUSEHOLD INTERVIEW WITH EACH HOUSEHOLD.

ENTER DETAILS ON RECORD OF ACCOMMODATION UNITS.

ROOMS AND AMENITIES

I'd like to talk about the rooms and amenities of the accommodation for which you pay rent, or receive rent-free. Include as members of your household boarders and cotenants, but exclude subtenants, other tenants and your landlord if he lives here.

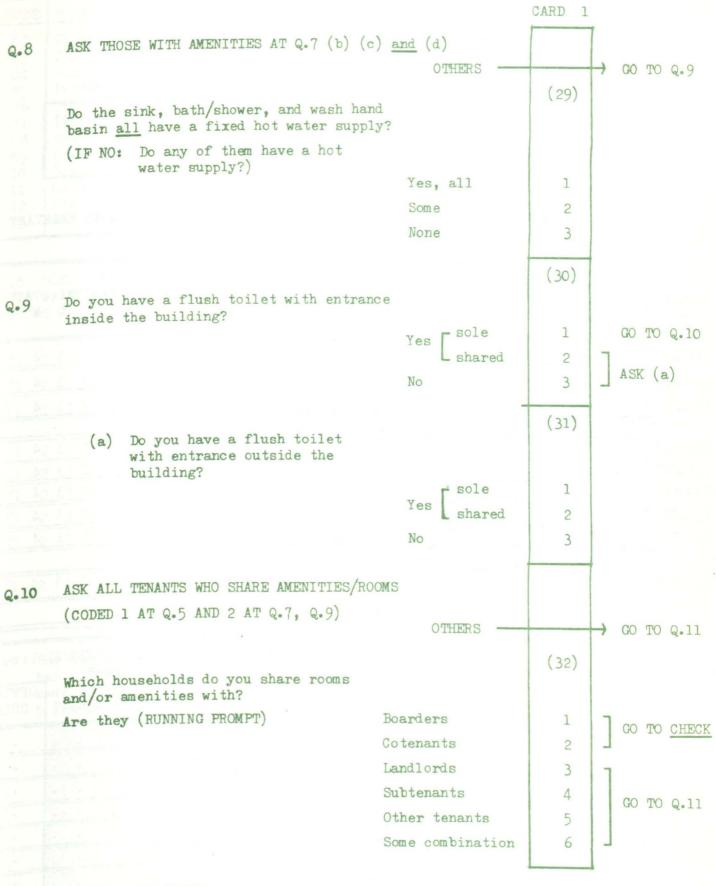
	landlord if he liv	ves here.		CARD 1	
				(12)	
Q.2	for your sole use rooms, spare bedre	does your household have including bedsitting ooms and attics if used			
	regularly?		ENTER NO. AND RING	e agab	
			11116	(13)	
0.3	Do you have a sepa	arate kitchen for your			
Q.3	sole use, that is	a room in which you cook?		arrest at a	
			Yes	1	ASK (
			No	2	GO TY
			2 Fig. V. 22	(14)	
	(a) Is it less	s than six feet wide rrowest point?		PPWI N	
			Yes	1	
			No	2	
			alaber Market	(15)	
Q.4	What other rooms of	does your household have	unit benediko i ne sweb sysii sustemand la Sa	100 0000 0000	
		S NAMES FOR OTHER ROOMS)			
	1	5			
	2	6			
	3	7		VILLE OF	
	4	8			
	4		. AND RING-		
				×	
		GARAGES,	IS, TOILETS, ROOMS USED FOR BUSINESS)	Textor D	

				CARD 1	
Q.5	May I j	ust check, do you share any	rooms	(16)	
	at this	address with members of oth	ner		
	househo	lds?	Yes	1	ASK (a)
			No	2	GO TO Q.6
					00 10 4.0
	(a)	Which rooms do you share?	,	(17)	
		(LIST RESPONDENT'S NAMES FOR SHARED ROOMS)			
		1			
		2			
		3			
		4			
			ENTER NO. AND RING ->		
		(BUT EXCLUDE BATHROOM KITCHENS LESS THAN 6 USED SOLELY FOR BUSIN	FT. WIDE AND ROOMS		,
				(18)	
Q.6	parts of you pay	heck, when moving between the f the accommodation for whice rent, do you have to use a tairs, passage or landing			×
		used by another household?			
			Yes	1	ASK (a)
			No	2	GO TO Q.7
				(19)	
	(a)	Do you have to do this to get to the bathroom or toilet?		(-2)	
			Yes	1	_
			No	2	
				(20)	
	(b)	Do you have to do this to move between the other rooms in your accommodation?		()	
			Yes	1	
			No	2	
				(21)	
,	(c)	How many other households use the hall, stairs, passage or landing that you use to move between any of your rooms or amenities?			
			ENTER NO. AND RING→	•	

INTERVIEWER:
Q.7 and Q.9 WHERE APPLICABLE ASK:

_	you share it with another household?			
De	you share It with discourse		CARD 1	
			(22)	
Q•7	(a) Do you have a cooker, or stove with an oven?	Yes shared	1 2 3	ASK (i) GO TO (b)
			(23)	
	(i) Where is it?	Kitchen Bedroom	1 2 1	
		Living Room Hallway	3 4	1 15 (M
		Other	(24)	
	(b) A plumbed in kitchen sink?	Yes sole shared	1 2	
		No	3 (25)	
	(c) A fixed bath or shower?	Yes [sole shared	1 2] ASK (i)
		No	(26)	CO TO (d)
	(i) Is it in a separate bathroom?	Yes	1	
		No	(27)	
	(d) Apart from the sink, is there a fixed wash hand basin?	Yes [sole	1	ASK (i)
		No	2] co TO Q.8
	(i) Are there any wash hand		(28)	
	basins in your bedroom(s)? (How many?)	ENTER NO	•	

royed



INTERVIEWER CHECK:

STRESS DEFINITION OF HOUSEHOLD.

AMEND CODES TO Q. 2-10 AS NECESSARY

HOUSEHOLD COMPOSITION

I'd like now to ask you about the people who live here as <u>permanent</u> members of your <u>household</u>.

I stress again that everything you tell me will be treated confidentially.

CARD 1

Q.11 Firstly, how many people are there in your household, including yourself?

(33–34)

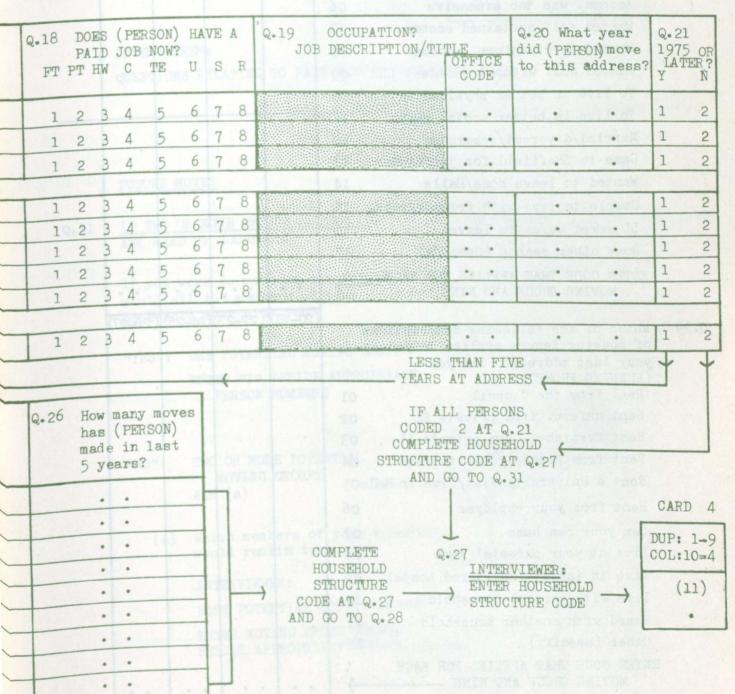
INTERVIEWER: COMPLETE Q.12-26 FOR EVERY HOUSEHOLD MEMBER AS RELEVANT

Column Nos.	PERSON NO.	Q.12 NAME?	Q.13 RELNSHII HOH?	P TO	Q.14 TENANT (RING)	Q.1 S F	5 EX? M	Q.16 AGE?	Q.17 MARITAL Si M D	STATUS W Se
(35-48)	1		HOH	01	1	1	2		1 2 3	4 5
(49-62)				••	1	1	2		1 2 3	
(63-76)					1	1	2		1 2 3	
	CARD 2	DUP: 1-9 COL:10	0=2							
(11-24)	•			••	1	1	2		1 2 3	4 5
(25-38)	•			• •	1	1	2		1 2 3	4 5
(39-52)	•			••	1	1	2		1 2 3	4 5
(53-66)					1	1	2		1 2 3	4 5
(67-80)					1	1	2		1 2 3	4 5
(11-24)	CARD 3	DUP: 1-9 COL:10)=3		1	1	2		1 2 3	4 5
								((100)	
CARD 3	Q.22 PERSON	Q.23 Where did immediatel			Q. 24 PAS	ALIOT	Q. 25	Where di	d (PERSON)	live
DUP: 1-9 COL:10=3	NO.	here?	RESS)	OFFICE CODE		NG		(ENTER "	HERE"/	OFFICE CODE
(25-30)										
(31-36)										
(37-42)										
(43-48)										
(49-54)										
(55-60)										
(61-66)	3		ACCEPTANCE HOLD						2443564245CCS654453A4	
				•						
(67-72)	•									•

LAST MOVES

CODE	RELATIONSHIP TO HOH
02	Partner/Spouse
03	Son/Daughter
04	Son/Daughter-In-Law
05	Father/Mother
06	Father/Mother-In-Law
07	Brother/Sister
08	Grandson/Granddaughter
09	Other Relation
10	Boarder
11	Cotenant
12	Other unrelated
13	Not ascertained

CODE	HOUSEHOLD STRUCTURE
1	One adult aged under 60
2	Small adult household - related
3	Small adult household - unrelated
4	Small Family
5	Large Family
6	Large adult household - all related
7	Large adult household - not all related
8	Older small household
9	One adult aged 60 or over



ASK HEAD OF EACH MOVING GROUP

Q. 28	Now I'd like to talk about your last
	address, that is the address you lived
	at immediately before moving here.
	People move for different reasons, can
	you tell me the main reason why you
	moved from your last address?

Accommodation was too large	01
Accommodation was too small	02
Accommodation had poor amenities	03
Accomm. in poor state of repair	04
Accomm. demolished/condemned	05
Accomm. was too expensive	06
Wanted self-contained accomm.	07
Wanted furn./unfurn. accomm.	08
Wanted acc. without resident LL	09
To live in better physical envt.	10
To live in better social envt.	11
Married/divorced/separated	12
Came to Sheffield for job/study	13
Wanted to leave home/Halls	14
Unable to live with friends/rels.	15
LL asked me/us to leave	16
Some other reason (Specify)	17
ENTER CODE THAT APPLIES FOR EACH	\rightarrow

Q.29 Which of the following descriptions of housing tenure applied to you at your last address? Did you

MOVING GROUP AND RING

(RUNNING PROMPT)	
Rent from the Council	01
Rent unfurn. from private LL	02
Rent furnished from private LL .	03
Rent from H.Assn./Charit.Trust	04
Rent a University Flat/Live in Halls	05
Rent from your employer	06
Own your own home	07
Live at your parents' home	08
Live in instit./sheltered hostel	09
Live with another household	10
Board with another household	11
Other (specify)	12
ENTER CODE THAT APPLIES FOR EACH	
DIVIEW OF STATE AND DING	1

MOVING GROUP AND RING -

0-21) (22-23)(24-25) (26-2)
20-21) (22-23) (24-25) (26-2)
Page 1

	Ref (Fig. 1) and the contraction of the contraction	1	2	3	4
	L. Comments	(28)	(29)	(30)	(31)
Q.30	At the time you moved from your last address were you head of that household? By that I mean the person in whose name the	7 9 TH	JOE S	is som	oft sta
	accommodation was owned or rented.	Holes	10 mg	3015	02 90
	Yes	1	1	1	1
	No No	2	2	2	2

INTERVIEWER:

QUESTIONS RELATING TO PAST MOVING GROUPS FINISHED

FUTURE MOVES

Q.31 IF TWO OR MORE PERSON HOUSEHOLD,

If you were to move in the future, would all the members of your household move with you?

"YES": ONE POTENTIAL MOVING GROUP

ENTER "1" BESIDE APPROPRIATE

PERSON NUMBERS

"NO": TWO OR MORE POTENTIAL
MOVING GROUPS
ASK (a)

(a) Which members of your household
would remain together?

INTERVIEWER:
FORM POTENTIAL MOVING GROUPS
ENTER MOVING GROUP NUMBERS
BESIDE APPROPRIATE PERSON NUMBERS

ONE PERSON HOUSEHOLD --- Q.32

POTENTIAL MOVING CROUPS

LANG TO S	GROUPS
PERSON NO.	(32-40)
1	1
2	D.N.
3	0.81
4	D.y.
5	5. M •
6	
7	
8	
9	

Q.32 ASK EACH POTENTIAL MOVING GROUP

I'd like to ask you some questions about your preferences for renting or buying and whether you have any plans for moving.

At the moment you are renting from a private landlord. Do you prefer that or would you rather, if possible, be renting from the Council?

Prefer Council Renting Prefer Private Renting DK

Q.33 Are you on the Council waiting list?

No

DK

(a) Which list are you on?

Ordinary
Aged Persons
Single Persons
DK

(b) Have you asked for accommodation on a particular estate?

(WRITE IN ESTATE OR 'NO' OR 'DK')

M. G. 1

M. G. 2

M.G.3

M. G.4

CARD 4 .
POTENTIAL MOVING GROUPS

	1	2	3	4	
	(41)	(42)	(43)	(44)	
le,				1	
ing	1	1	1	1	
ing	2	2	2	2	
	3	3	3	3	
?	(45)	(46)	(47)	(48)	
	1	1	1	1	ASK (a)
	2	2	2	2	1
	3	3	3	3	GO TO Q.34
	(49)	(50)	(51)	(52)	18.91
	1	1	1	1	
ns	2	2	2	2	
sons	3	3	3	3	
	4	4	4	4	
	_	(55–56)(57-58	(59-60)	
OFFICE			196	11000	
		_9 7 d	176		

			POTE	NTIAL N	MOVING	CROUPS	
Q.33	(c)	What type of house or flat	1	2	3	4	18.0
		did you ask for?	(61)	(62)	(63)	(64)	
		House	1	1	1	1	
		Bungalow	2	2	2	2	
		1 B/R Flat	3	3	3	3	
		2/3 B/R Flat	4	4	4	4	
		Maisonette	5	5	5	5	
		DK/Not stated	6	6	6	6	
	(d)	How long have you been on the Council waiting list?	(65)	(66)	(67)	(68)	
		Less than 1 year	1	1	1	1	
		1-2 years	2	2	2	2	in the second
		2-3 years	3	3	3	3	
		3-4 years	4	4	4	4	. Ec. 9
		4-6 years	5	5	5	5	
		More than 6 years	6	6	6	6	
		DK	7	7	7	7	
			(69)	(70)	(71)	(72)	
Q. 34	you pre	ng buying with renting would efer to be buying a place, sible, or would you rather to rent?	22.22	2005	(11)	(12)	
		Prefer Buying	1	1	1	1	ASK (a)
		Prefer Renting	2	2	2	2	7
		DK	3	3	3	3	GO TO Q.35
	(a)	How long do you expect it will be before you will want to buy somewhere?	(73)	(74)	(75)	(76)	
		Now	1	1	1	1	
		Within a year	2	2	2	2	
		Within 2 years	3	3	3	3	
		Within 3 years	4	4	4	4	
		Within 6 years	5	5	5	5	
		Within 10 years	6	6	6	6	
		10 years or more	7	7	7	7	
		DK	8	8	8	8	

				POTEN'	TIAL MO	OVING	GROUPS	
Q.34	(b)	How long do you expect it will be before you	1'11	1	2	3	4	e£9
		be able to buy somewh	lere:	(77)	(78)	(79)	(80)	
		Now		1	1	1	1	
		Within a year	•	2	2	2	2	
		Within 2 year		3	3	3	3	
		Within 3 year		4	4	4	4	,
		Within 6 year		5	5	5	5	
		Within 10 year		6	6	6	6	
		10 years or m		7	7	7	7	
		Never		8	8	8	8	
		DK		9	9	9	9	
Q•35	May I c	heck, have you lived a	CARD 5 DUP: 1-9 COL: 10=5	(11)	(12)	(13)	(14)	150
	address	more than two years?	Yes	1	1	1	1	ASK (a)
			No	2	2	2	2	GO TO Q.36
	(a)	Have you seriously tried to move in		(15)	(16)	(17)	(18)	
		the last 2 years?	Yes	1	1	1	1	ASK (b)
			No	2	2	2	2	GO TO Q.36
	(b)	Were you trying to buy a house, get a council house/flat or looking for other private-rented		(19)	(20)	(21)	(22)	
		accommodation?		1	1	1	1	
		Buying Council Renti	ing	. 2	2	2	2	
		Private Renti		3	3	3	3	
				(23-24)	(25-26)	(27-28)	(29-30)	
			OFFICE CODE					
	(c)	What was the <u>main</u> reason why you did not move in the end? M.G.1						
		*** ***						
		M.G.2						
		M.G.3						
		M.G.4			• •		• •	

TERMS OF TENANCY AND RENTS

ASK HEAD OF HOUSEHOLD ONLY -Ostionion regret on

	ASK HE	ID OF HOUSEHOLD ONLY			
	Now I'd	like to ask you about the terms on ou rent this accommodation.			
Q.36	Is the	accommodation let furnished or shed?	gral airis fire	(31)	
		(Incl. Partly) Furnis	hed	. 1	GO TO Q.39
		Unfurnis	A SECTION OF THE SECT	2	ASK (a)
			lino a exci		ADA (a)
	(a)	In what year did you become the tenant?		(32–33)	
		RING CODE '57' OR ENTER YEAR AND RIN	G		
		1957 or earl	ier	57	GO TO Q.37
		19	A DESCRIPTION OF THE PROPERTY		ASK (b)
			s wo stee a		(2)
	(b)	May I just check, were you (TENANT)		(34)	
		living here before you became the tenant			
		yourself?	Yes	1	ASK (c)
					GO TO Q.39
	(c)	you a relative or not?		collesida	3.
				1	ASK (d)
		Not Relative	/DK	2	GO TO Q.39
				(36)	
	(d)	Was your relative the tenant here in 1957		(30)	
		or not? Was tenant		1	GO TO Q.37
		Not tenant		2	GO TO Q.39
		DK		3	GO TO Q.37
				(37)	
Q.37	are "co general rates,	nancies which were existing in 1957 ntrolled", which means that the rent ly cannot be put up, apart from the while that tenant (or his first or) is living there.		(3/)	
	Is your	tenancy controlled or not?	Yes	1	GO TO Q.39
		the south of your party	No	2	7
			DK	3	GO TO Q.38
					-

			CARD 5	
your t	just check, you've told menancy is no longer contructed?	colled.	(38–39)	
	ENTER YEAR, OR '99' FOR	R DK, AND RING \longrightarrow 19		-
(a)	Did this happen just af your landlord had carri out improvements, by the mean putting in ameniti like a bath or W.C.?	ed at I	(40) 1 2 3	GO TO Q.39 ASK (b)
(b)	May I check, was it alr improved, that is had i already got amenities, a bath or a WC?	.t	(41) 1 2 3	ASK (a)
contro	aid (you think) your tena lled so this may not appl st to check)		(42)	12K (10)
the Re	er rent a Fair Rent registent Officer or the Rent Tree you and your landlord a cent privately?	ribunal agreed	4 (4)	
		Fair Rent Registered	1	
		Rent Privately Agreed Controlled Rent	2	
		DK but thinks Fair Rent Registered before became tenant	4	
		Does not apply: Rent Free	5	
		DK	6	
			Test to the control of the control o	78.9

2.40	Now	I'd	like to ask you about the	rent	CARD 5	
	you	pay	for this accommodation		100	1
		(a)	How much does your landlor charge your household in rent for this accommodation		(43–47)	
			INTERVIEWER:			
			(i) ENTER AMOUNT IF STA	ATED	1	p
					(40)	
			(ii) RING CODE FOR PERIO	OD The state of th	(48)	20.0
			IF AMOUNT STATED	Weekly	1	
				Fortnightly	2	
				Four Weekly	3	
				Calendar Monthly	4	H END
				Quarterly	5	
					(49)	
			(iii) RING CODE	Amount Stated	1	ASK (b)
			(111) Milia dobb	Rent Free	2	TASK (b)
				DK	3	ONLY,
				Refused	4	IGNORE
				1.02 4504		FILTERS AT (b) AN
						GO TO Q.4:
					(50)	
		(b)	Does your landlord pay the rates or do you pay them yourself to the Town Hall			
		Landlord Pays Rates			1	ASK (i)
				Tenant Pays Rates	2	7
			en lord related manufacture	DK .	3	GO TO (c)
					(52.55)	
		(i)			(51–55)	
			ENTER AMOUNT OR CO	DE '999/99' FOR DK \rightarrow &		p
		(1)	Door the ment includ-		(56)	
		(c)	Does the rent include anything for services		Seal Trail	8 98.0
			such as heating and		eren mo	
			cleaning?	Yes	1	ASK (i)
				No	2	GO TO Q.A
				DK	(57.63)	1
		(i) How much of your rent is for payment of service	ces?	(57–61)	
				DE '999/99' FOR DK →		

How do you pay for your electricity? Do you pay for it (RUNNING PROMPT) In the rent By slot meter Quarterly to the YEB 3 DK			CARD
In the rent Fy slot meter 2			(62)
Ry slot meter Quarterly to the YEB 3 2 4 4 4 4 4 4 4 4 4			
DK Quarterly to the YEB DK 4 (63) Is there a car or van normally available for private use by you or a member of your household? How many? ENTER NO. May I ask in which country you were born? INTERVIEWER CODE DIRECTLY Eritish Isles Rest of Europe Caribbean India/Pakistan/Bangladesh Middle East Other (Specify) Refused 7 (65) INTERVIEWER CODE INTERVIEWER CODE C INTERVIEWER CODE C W N (66-67) (66-67) INTERVIEWER CODE C W O (66-67) INTERVIEWER CODE C W N (66-67) INTERVIEWER CODE C W O (68-69) ENTER NUMBER, OR '98' FOR REFUSAL, OR '99' FOR IK, AND RING ENTER NUMBER, OR '98' FOR REFUSAL, OR '99' FOR DK, AND RING ENTER NUMBER, OR '98' FOR REFUSAL, OR '99' FOR DK, AND RING ENTER NUMBER, OR '98' FOR REFUSAL, OR '99' FOR DK, AND RING ENTER NUMBER, OR '98' FOR REFUSAL, OR '99' FOR DK, AND RING ENTER NUMBER, OR '98' FOR REFUSAL, OR '99' FOR DK, AND RING ENTER NUMBER, OR '98' FOR REFUSAL, OR '99' FOR DK, AND RING ENTER NUMBER, OR '98' FOR REFUSAL, OR '99' FOR DK, AND RING ENTER NUMBER, OR '98' FOR REFUSAL, OR '99' FOR DK, AND RING ENTER NUMBER, OR '98' FOR REFUSAL, OR '99' FOR DK, AND RING ENTER NUMBER, OR '98' FOR REFUSAL, OR '99' FOR DK, AND RING ENTER NUMBER, OR '98' FOR REFUSAL, OR '99' FOR DK, AND RING ENTER NUMBER, OR '98' FOR REFUSAL, OR '99' FOR DK, AND RING ENTER NUMBER, OR '98' FOR REFUSAL, OR '99' FOR DK, AND RING ENTER NUMBER, OR '98' FOR REFUSAL, OR '99' FOR DK, AND RING ENTER NUMBER, OR '98' FOR REFUSAL, OR '99' FOR DK, AND RING ENTER NUMBER, OR '98' FOR REFUSAL, OR '99' FOR DK, AND RING ENTER NUMBER, OR '98' FOR REFUSAL, OR '99' FOR DK, AND RING ENTER NUMBER, OR '98' FOR REFUSAL, OR '99' FOR DK, AND RING ENTER NUMBER, OR '98' FOR REFUSAL, OR '99' FOR DK, AND RING		In the rent	1
Is there a car or van normally available for private use by you or a member of your household? How many? May I ask in which country you were born? INTERVIEWER CODE DIRECTLY British Isles Rest of Europe Caribbean India/Pakistan/Bangladesh Middle East Other (Specify) Refused 7 (65) INTERVIEWER CODE — (65) INTERVIEWER CODE — (65) INTERVIEWER CODE — (65) INTERVIEWER CODE — (66) INTERVIEWER CODE — (66) INTERVIEWER CODE — (67) (66) INTERVIEWER CODE — (68) INTERVIEWER CODE — (68) (66-67) (68-67) Still looking at the card, can you tell me which group covers the income for all the household (including cotenants, excluding boarders) ENTER NUMBER, OR '98' FOR REFUSAL, OR '99' FOR DK, AND RING — (68-69)		By slot meter	2
Is there a car or van normally available for private use by you or a member of your household? How many? May I ask in which country you were born? INTERVIEWER CODE DIRECTLY British Isles Rest of Europe Caribbean India/Pakistan/Bangladesh Middle East Other (Specify) Refused 7 (65) INTERVIEWER CODE INTERVIEWER CODE INTERVIEWER CODE INTERVIEWER CODE C INTERVIEWER CODE INTERVIEWER CODE C INTERVIEWER CODE INT		Quarterly to the YEB	3
Is there a car or van normally available for private use by you or a member of your household? How many? (64) May I ask in which country you were born? INTERVIEWER CODE DIRECTLY Eritish Isles Rest of Europe Caribbean India/Pakistan/Bangladesh Middle East Other (Specify) Refused (65) INTERVIEWER CODE — W N (66) INTERVIEWER CODE — W N (66) (65) (66) (67) (67) (68)		DK	4
may I ask in which country you were born? INTERVIEWER CODE DIRECTLY Rest of Europe Caribbean India/Pakistan/Bangladesh Middle East Other (Specify) Refused Cother (Specify)			(63)
May I ask in which country you were born? INTERVIEWER CODE DIRECTLY British Isles Rest of Europe Caribbean India/Pakistan/Bangladesh Middle East Other (Specify) Refused C INTERVIEWER CODE INTERVIEWER CODE C	private use by you or a member	of your	
May I ask in which country you were born? INTERVIEWER CODE DIRECTLY British Isles Rest of Europe Caribbean India/Pakistan/Bangladesh Middle East Other (Specify) Refused Construction INTERVIEWER CODE INTERVIEWER CODE Construction Interviewer Code Interviewe			(61)
Rest of Europe Caribbean India/Pakistan/Bangladesh Middle East Other (Specify) Refused 7 (65) INTERVIEWER CODE C N INTERVIEWER CODE C N (66-67) Looking at this card (SHOW CARD B) and thinking of your individual income after deductions, including overtime, bonuses and payments and any income such as unemployment and social security benefits, student grants and pensions; can you tell me in which group on the card your income belongs? ENTER NUMBER, OR '98' FOR REFUSAL, OR '99' FOR IK, AND RING Still looking at the card, can you tell me which group covers the income for all the household (including cotenants, excluding boarders) ENTER NUMBER, OR '98' FOR REFUSAL, OR '99' FOR DK, AND RING	May I ask in which country you	were born?	(04)
Caribbean India/Pakistan/Bangladesh Middle East Other (Specify) Refused 7 (65) INTERVIEWER CODE — (65) INTERVIEWER CODE — (65) INTERVIEWER CODE — (65) INTERVIEWER CODE — (66) INTERVIEWER CODE — (65) INTERVIEWER CODE — (66) INTERVIEWE	INTERVIEWER CODE DIRECTLY	British Isles	1
India/Pakistan/Bangladesh Middle East Other (Specify) Refused 7 (65) INTERVIEWER CODE W N (66-67) Looking at this card (SHOW CARD B) and thinking of your individual income after deductions, including overtime, bonuses and payments and any income such as unemployment and social security benefits, student grants and pensions; can you tell me in which group on the card your income belongs? ENTER NUMBER, OR '98' FOR REFUSAL, OR '99' FOR IK, AND RING (68-69) Still looking at the card, can you tell me which group covers the income for all the household (including cotenants, excluding boarders) ENTER NUMBER, OR '98' FOR REFUSAL, OR '99' FOR DK, AND RING		Rest of Europe	2
Middle East Other (Specify) Refused 7 (65) INTERVIEWER CODE — W N 1 C INTERVIEWER CODE — W N (66-67) Looking at this card (SHOW CARD B) and thinking of your individual income after deductions, including overtime, bonuses and payments and any income such as unemployment and social security benefits, student grants and pensions; can you tell me in which group on the card your income belongs? ENTER NUMBER, OR '98' FOR REFUSAL, OR '99' FOR IK, AND RING Still looking at the card, can you tell me which group covers the income for all the household (including cotenants, excluding boarders) ENTER NUMBER, OR '98' FOR REFUSAL, OR '99' FOR DK, AND RING		Caribbean	3
Other (Specify) Refused 7 (65) INTERVIEWER CODE — [C] W 2 3 Looking at this card (SHOW CARD B) and thinking of your individual income after deductions, including overtime, bonuses and payments and any income such as unemployment and social security benefits, student grants and pensions; can you tell me in which group on the card your income belongs? ENTER NUMBER, OR '98' FOR REFUSAL, OR '99' FOR IK, AND RING → (68-69) Still looking at the card, can you tell me which group covers the income for all the household (including cotenants, excluding boarders) ENTER NUMBER, OR '98' FOR REFUSAL, OR '99' FOR DK, AND RING →		India/Pakistan/Bangladesh	4
Refused INTERVIEWER CODE — [C W 2 3] Looking at this card (SHOW CARD B) and thinking of your individual income after deductions, including overtime, bonuses and payments and any income such as unemployment and social security benefits, student grants and pensions; can you tell me in which group on the card your income belongs? ENTER NUMBER, OR '98' FOR REFUSAL, OR '99' FOR IK, AND RING → Still looking at the card, can you tell me which group covers the income for all the household (including cotenants, excluding boarders) ENTER NUMBER, OR '98' FOR REFUSAL, OR '99' FOR DK, AND RING →		Middle East	5
INTERVIEWER CODE — W 2 N 3 Looking at this card (SHOW CARD E) and thinking of your individual income after deductions, including overtime, bonuses and payments and any income such as unemployment and social security benefits, student grants and pensions; can you tell me in which group on the card your income belongs? ENTER NUMBER, OR '98' FOR REFUSAL, OR '99' FOR IK, AND RING → (68-69) Still looking at the card, can you tell me which group covers the income for all the household (including cotenants, excluding boarders) ENTER NUMBER, OR '98' FOR REFUSAL, OR '99' FOR DK, AND RING →		Other (Specify)	6
INTERVIEWER CODE — [C W 2] Looking at this card (SHOW CARD B) and thinking of your individual income after deductions, including overtime, bonuses and payments and any income such as unemployment and social security benefits, student grants and pensions; can you tell me in which group on the card your income belongs? ENTER NUMBER, OR '98' FOR REFUSAL, OR '99' FOR IK, AND RING -> Still looking at the card, can you tell me which group covers the income for all the household (including cotenants, excluding boarders) ENTER NUMBER, OR '98' FOR REFUSAL, OR '99' FOR DK, AND RING ->		Refused	7
INTERVIEWER CODE — [C W 2] Looking at this card (SHOW CARD B) and thinking of your individual income after deductions, including overtime, bonuses and payments and any income such as unemployment and social security benefits, student grants and pensions; can you tell me in which group on the card your income belongs? ENTER NUMBER, OR '98' FOR REFUSAL, OR '99' FOR IK, AND RING → (68-69) Still looking at the card, can you tell me which group covers the income for all the household (including cotenants, excluding boarders) ENTER NUMBER, OR '98' FOR REFUSAL, OR '99' FOR DK, AND RING →			(65)
INTERVIEWER CODE — W N 3 Looking at this card (SHOW CARD B) and thinking of your individual income after deductions, including overtime, bonuses and payments and any income such as unemployment and social security benefits, student grants and pensions; can you tell me in which group on the card your income belongs? ENTER NUMBER, OR '98' FOR REFUSAL, OR '99' FOR DK, AND RING → Still looking at the card, can you tell me which group covers the income for all the household (including cotenants, excluding boarders) ENTER NUMBER, OR '98' FOR REFUSAL, OR '99' FOR DK, AND RING →		rc rc	
Looking at this card (SHOW CARD B) and thinking of your individual income after deductions, including overtime, bonuses and payments and any income such as unemployment and social security benefits, student grants and pensions; can you tell me in which group on the card your income belongs? ENTER NUMBER, OR '98' FOR REFUSAL, OR '99' FOR DK, AND RING -> Still looking at the card, can you tell me which group covers the income for all the household (including cotenants, excluding boarders) ENTER NUMBER, OR '98' FOR REFUSAL, OR '99' FOR DK, AND RING ->		IN ILLE VIDELLE CODE	2
Looking at this card (SHOW CARD B) and thinking of your individual income after deductions, including overtime, bonuses and payments and any income such as unemployment and social security benefits, student grants and pensions; can you tell me in which group on the card your income belongs? ENTER NUMBER, OR '98' FOR REFUSAL, OR '99' FOR DK, AND RING -> Still looking at the card, can you tell me which group covers the income for all the household (including cotenants, excluding boarders) ENTER NUMBER, OR '98' FOR REFUSAL, OR '99' FOR DK, AND RING ->		The second of the second of the second	3
Looking at this card (SHOW CARD B) and thinking of your individual income after deductions, including overtime, bonuses and payments and any income such as unemployment and social security benefits, student grants and pensions; can you tell me in which group on the card your income belongs? ENTER NUMBER, OR '98' FOR REFUSAL, OR '99' FOR IK, AND RING (68-69) Still looking at the card, can you tell me which group covers the income for all the household (including cotenants, excluding boarders) ENTER NUMBER, OR '98' FOR REFUSAL, OR '99' FOR DK, AND RING		Text.	(66-67
Still looking at the card, can you tell me which group covers the income for all the household (including cotenants, excluding boarders) ENTER NUMBER, OR '98' FOR REFUSAL, OR '99' FOR DK, AND RING.	of your individual income after including overtime, bonuses and any income such as unemployment security benefits, student gran can you tell me in which group	deductions, payments and and social ts and pensions; on the card	(2)
Still looking at the card, can you tell me which group covers the income for all the household (including cotenants, excluding boarders) ENTER NUMBER, OR '98' FOR REFUSAL, OR '99' FOR DK, AND RING	ENTER NUMBER, OR '98' FOR REFUSA	L, OR '99' FOR IK, AND RING →	••
Still looking at the card, can you tell me which group covers the income for all the household (including cotenants, excluding boarders) ENTER NUMBER, OR '98' FOR REFUSAL, OR '99' FOR DK, AND RING.			((0 (=)
	group covers the income for all	you tell me which the household	68-69)
INTERVIEWER: NOTE IF ESTIMATE MADE	ENTER NUMBER, OR '98' FOR REFUSAL	, OR '99' FOR DK, AND RING-	• • •
	INTERVIEWER: NOTE IF ESTIMATE N	MADE	
is for proment of services?		How much of your year	(2)

We are interested in talking to the people who own accommodation in our sample of privately rented lettings, so we would like to talk to your landlord about his opinions and policies.

	about h	nis opinions and policies.				
	STRESS	CONFIDENTIALITY OF EVERYTH	ING TENANT HAS	SAID	CARD 5	
					(70)	
Q.46	Does yo	our landlord live in the bu	ilding?	Yes	1	ASK (a)
			1	No	2	ASK (b)
				DK	3	JADA (D)
					(71)	
	(a)	May I just check his name and exact address?				
		ENTER DETAILS AND RI	NG CODE AT (c)			
	(b)	Could you give me his namaddress (or his agent's nand address if you don't his)?	ame			
		ENTER DETAILS AND RI	NG CODE AT (c)			100
	(c)	Landlord/Agent	Land and A	SVAR OV	HOPPE	200
		Name and Address:	Landlord*s Nam		1	MEN
		A REVENUE	Agent's Name G	iven	2	
		•••••	Name Refused		3	
		· · · · · · · · · · · · · · · · · · ·	DK		4	
		• • • • • • • • • • • • • • • • • • • •			(70)	
- 47	Ta the	landlord related to you?	Relat	ho	(72)	
Q.47	18 0110	Tamuloid Totalod to you.		elated	2	
			NO C I	erated	2	
					(73)	
Q.48	Is the	landlord your employer?	Emplo	yer	1	ASK (a)
			Not E	mployer	2	GO TO Q.49
					(74)	
	(a)	Are you required by your employer to occupy this accommodation in order to			25-02 27-25	
		carry out your job?			1 6 1	
				Yes	1	
				No	2	
						4

Q.49 As part of our study of private renting we would like to interview any people who move out of their accommodation over the next two years. If you move within this time would you be willing to take part in a further short interview?

Is there anyone I can contact in case I call back and find that you have already moved?

	NAME	AND	ADDRESS	OF	CONTACT
--	------	-----	---------	----	---------

Contact Given
No one available
Refused

	(75)	
	1	
1	2	
	3	

CARD 5

I SHITE

END OF CARD 5

INTERVIEWER:

THANK TENANT, EXPLAIN INSPECTING EXTERNAL HOUSE CONDITION AND LEAVE EXPLANATORY LETTER.

REMEMBER TO

- (1) COMPLETE INTERVIEWS WITH ALL MOVING CROUPS AND HOUSEHOLDS IN A.U.
- (2) FILL IN FRONT PAGES OF HOUSEHOLD
 INTERVIEW AND RECORD OF ACCOMMODATION
 UNITS
- (3) FILL IN DETAILS OF SHARED AMENITIES
 IN HMO'S WHERE APPLICABLE

COMMENTS:

SHERFIELD CENTRE FOR ENVIRONMENTAL RESEARCH 299 Western Back

SHEEFIELD SLO MID.

(5742) 760607

RUNVEY OF PRIVATE PENTED HOUSING: LANDLORD INTERVIEW - OWINERSHIP DETAILS AND INTERVIEW CALL INCORD

Interview to be carried out about 1. following aftread(es)

The state of the s	(1-23)
Data Type	6
bondlord Sumber	
Address S.I.N.	
Area Stabus Code	• •
Address S.I.N.	
Area Status Code	* *
Address S.I.N.	
Area Stabus Code	
Interviewer Number	•

Interview to be conducted with: (b) = Landlord, MA = Managing Agent; S = Colicitor/Executor)

NO. OF ADDRESSES DENT TEDANT STRVEY OWNED BY LANDLOSD		NG. OF ADDRESSES SAMPLED IN LANDLORD SURVEY	
Ex clearance	• •	•	(24-26)
HAA 's	• • .	•	(27-29)
GIA's		•	(30-32)
Rest of Inner City		•	(33-35)
HIMO's (Rest of inner City)	•.•	•	(36–38)
HiMO's (Special Sample)		•	(39-41)

INTERVIEWER CALL RECORD											
CALL	DAY	DATE/ MONTH	TIME								
1											
2			Ar-ma Annua in Parameter								
3											
4											

INTERVIEW ATTEMPERED/CONDUCTED WITH (FING CODE)	(42)
Lendlord	1.
Managing Agent at Agent's Request	2
Managing Agent at Landlord's Request	3
Solicitors/Executors/ Trustee	4
Relative/Friend of Lendlord	5
	(43)
INTERVIEW OUTCOME (RING CODE)	
Successful - all addresses	1
Successful - not all addresses (some sold) (ASK FOR DETAILS OF NEW OWNER)	2
Surgestful - rot all addresses (other reasons)	3
Unsuccessful - no contact after four calls	4
- away bill end of field work	5
~ denr/too ill	6
no longer owns any addresses (ASK MOR DETAILS OF MEW OWNER)	7
_ refused (GIVE PEASONS)	8

SHEFFIELD CENTRE FOR ENVIRONMENTAL RESEARCH 299 Western Bank

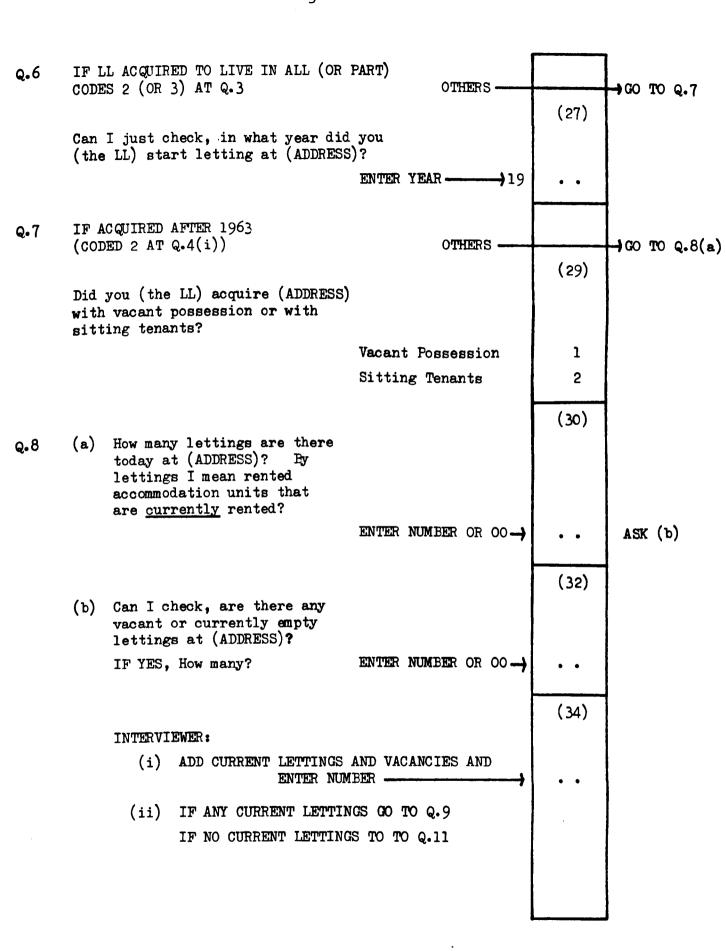
SHEFFIELD S10 2UD.

(0742) 760607

SURVEY OF PRIVATE RENTED HOUSING: LANDLORD INTERVIEW - ADDRESS SCHEDULE

			·	CARD 1	
				(1-15)	r.
			Data Type	5	
	Landlord:	L	andlord Number		
		Address S	ample Issue No.		
		Ar	ea Status Code		
	Sample Address:		se in Multiple upation Code	•	
•		Resident	Landlord Code		
		A.U	•'s Identified		
	Agent:	Inter	viewer Number	•	
				(16)	
	INTERVIEW WAS CONDUCTED	WITH:	Landlord	lı	
			Agent	2	
				(17)	
	result of interview for	ADDRESS:	Complete	1	
			Partial	2	
			Refusal	3	
	ACQUISITION AND LETTINGS				
V				(18)	
Q.1	May I just check do you (do LL) own or rent (ADDRESS)?	es the			
			Owns	1	GO TO Q.2
			Rents	2	GO TO Q.3
Q.2	How did you (the LL) acquire Did you (he) buy it, inherit	ADDRESS)	?	(19)	
	receive it as a gift, or did acquire it in some other way	you (he)			
	andarro Tr The same contract wall	-	Bought/Built	1	GO TO Q.3
			Inherited/Gift	2	GO TO Q.4
			Other(SPECIFY)	3	GO TO Q.3
			·		

Q. 3	Did you (the LL) acquire (ADDRESS) mainly as an investment, or mainly in order to live in all or part of it, mainly for a relative or an employee, or for some other reason		(20)	TO SO BATTERN MINISTER NO.
		Investment	1	
		Live in all of it	2	
		Live in and let part	3	Notice of the second of the se
		For relative	4	
		For employee	5	
		Other (SPECIFY)	6	ł
			(21)	
Q•4	In what year did you (the LL) acquire (ADDRESS)?	ENTER YEAR ————————————————————————————————————	• •	See (i)
			(23)	
	(i) INTERVIEWER CODE:	On or before 31/12/1963	1	
		After 31/12/1963	2	
			(24)	
Q•5	Can I just check are you (is the LL) living at (ADDRESS) now?			
	(ADDIEDO) COM	Yes	1	ASK (a)
		No	2	9 01 00
			(25)	and the same of th
	(a) In what year did you (LL) start to live at (ADDRESS)			
		19	• •	***
				•



Q•9	Is the letting (are the lettings)		(36)	
	let furnished or unfurnished?	Furnished	1	GO TO 6:
		Unfurnished	2	7
		Mixed	3	. GO 10.61
				
Q.10	LANDLORD ACQUIRED BEFORE 1964			•
	(CODED 1 AT Q.4(i)) OR ACQUIRED AFTER 1963 WITH SITTING TENANTS (CODED 2 AT Q.7) SAY:	OTHERS -	(37)	→go w ¢;
	Some tenancies which existed in 1957 are controlled which means the rent generally cannot be put up, apart from the rates, while that tenant or his first successor is living there.			
	ASK:	·		
	Is the current letting a (do the current lettings contain any) controlled tenancy(ies)			·
		Yes	1	e, 2
		No	2	·
		DK	3	
			(38)	
Q.11	I'd like to ask how you (the LL) now regards (ADDRESS). Do you (does the LL) regard it as an investment with the return coming mainly from rent income, as an investment with the return coming mainly from an increase in the market value of the property or do you (does the LL) regard it in some other way?			
		Rent Income	1	GO TO 0
		Market Value	2	
		Other	3	ASK (a)
			(39)	
	(a) In what other way do you (does the LL) regard (ADDRESS)?			
		OFF. CODE	•	

IMPROVEMENTS REPAIRS AND CONVERSIONS

Q.12 ADDRESS IS LET AS WHOLE HOUSE, i.e. ONE CURRENT OR VACANT ACCOMMODATION UNIT ONLY BY NON RESIDENT LANDLORD

OTHERS---- GO TO Q.18

I would like now to ask you about repairs and improvements. By repairs I mean repairing or replacing something that already exists and by improvements putting in something like a bath where there has not been one before.

HAND CARD A

FOR ITEMS 1 - 5 ASK

(a) Did (ADDRESS) have (ITEM) in 1963 (the date you (the LL) acquired it)? (WHICHEVER IS LATER)

RING CODE IN COL 1

IF ITEM PRESENT ASK

Have you (has the LL) replaced it since 1963?

RING CODE IN COL 3

(b) Does (ADDRESS) have (ITEM) today?

RING CODE IN COL 2

INTERVIEWER:

RING CODE 1 IN COL 3 IF ADDRESS HAD ITEM IN "1963" AND TODAY AND NOT REPLACED

RING CODE 2 IN COL 3 IF ADDRESS HAD ITEM IN "1963" AND TODAY
BUT REPLACED SINCE 1963 AND ASK (c) + (d)

RING CODE 3 IN COL 3 IF ADDRESS DID NOT HAVE ITEM IN "1963"
AND TODAY

RING CODE 4 IN COL 3 IF ADDRESS HAS ITEM TODAY BUT NOT IN "1963" AND ASK (c) + (d)

FOR ITEMS 6 AND 7 ASK

Have you (has the LL) (ITEM) since 1963 (since you (the LL) acquired it?)

IF DONE: ASK (c) + (d)

(c) In what year was (ITEM) installed (done)?

ENTER YEAR IN COL 4

(d) Did you (LL) or the tenant pay for it?

RING CODE IN COL 5

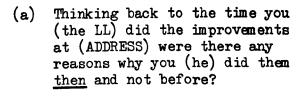
			,		,																									
	(1	.)	(2	2)		(3)		(4)			(5)																	
CARD A	PRES IN "196	Ī	PRESENT TODAY?		TODAY?		TODAY? AM		? AMENITY CHANGES E		AMENITY CHANGES E		AMENITY		AMENITY CHANGES I		YEAR DONE?		ENTER YEAR		ENTER YEAR				ENTER YEAR		R		AID?	
	Yes	No	Yes	No	,				DON'T		LL	T	LL/ T DK																	
A bath or shower in a bathroom	1	2	1	2	1	2	3	4	•	•	1	2	3 4	(40 - 45)																
2 A wash hand basin	1	2	1	2	1	2	3	4	•	•	1	2	3 4	(46 - 51)																
3 A kitchen sink	1	2	1	2	1	2	3	4	•	•	1	2	3 4	(52 - 57)																
Hot water supply to all of items 1 - 3	1	2	1	2	1	2	3	4	•	•	1	2	3 4	(58 - 63)																
5 Inside W.C.	1	2	1	2	1	2	3	4	•	•	1	2	3 4	(64 – 69)																
	DON Yes							-																						
Built an extension 6 for new kitchen and/ or bathroom	1	2						,	•	•	1	2	3 4	(70 - 73)																
Converted attic or bft into a room	1	2					·		•	•	1	2	3 4	(74 - 77)																


		(78)	
INTERVIEWER:	CHECK AND RING APPROPRIATE CODE (FULL STANDARD = ITEMS 1-5 PRESENT)		
1.	IF ADDRESS AT FULL STANDARD IN "1963"	1	GO TO Q.55
2.	IF LL DID WORKS TO FULL STANDARD IN SAME YEAR	2	GO TO Q.13
3•	IF LL DID WORKS TO FULL STANDARD IN DIFFERENT YEARS	3	GO TO Q.13
4.	IF LL DID ANY WORKS BUT ONLY TO PARTIAL STANDARD	4	GO TO Q.13
5•	IF LL DID NO WORKS AND ADDRESS NOT TO FULL STANDARD	5	GO TO Q.40a
6.	IF TENANT HAS DONE ALL WORKS TO FULL STANDARD	6	GO TO Q.14
7•	IF TENANT HAS DONE <u>ALL</u> WORKS AND ADDRESS NOT TO FULL STANDARD	7	GO TO Q.40b

CARD 2 DUP:1-8 COL 9-2

		1		
Q.13	May I just check, have you		(10)	
ر⊥∙پ	/r the II) lived at (AUURGO)]	
	at any time since 1963, (the date you (he) acquired it)? WHICHEVER			
	you (he) acquired it): Whitehave IS LATER	Yes	1	ASK (a)
		No	2	7
				GO TO Q.1
		DK	3	No. of the second
			(11)	es de la
	() 33 an name of the		(/	**************************************
	(a) Were all, some or none of the improvements done during the			Section 18
	time you (he) lived there?			GO 100
		All	1	CHECK
		Some	2	GO TO Q.1
		None	3	
	INTERVIEWER CHECK: ADDRESS AT FULL STANDA			100 10 62
	ADDRESS AT PARTIAL STA	ANDARD TODAY-	, ,	4 co 10 en
			(12)	The March
Q•14	Why did the tenant rather than you			THE COMPANY OF THE PROPERTY OF THE PARTY OF
-	(the LL) do these improvements?			
				and the same was the same statement of the same of
		OFF.	ļ	Total
		CODE	•	to the Sales and
	60 BO O FF			
	NOW GO TO Q-55			Committee - Same Committee
			(13)	
Q.15	Were any major repairs done to (ADDRESS)			
•	at the same time as these improvements			Salt Common
	were carried out?	Yes	1	ASK (a)
		No	2	η `
		DK	3	GO TO 41
			ļ	
			(14)	
	(a) What repairs were done?			,
	(a) Milat Topalla Mari			
				`
•			j	
			l	
]
		OFF.	{	
		CODE	• •	

Q.16 IMPROVEMENTS DONE IN SAME YEAR





Yes

OFF.

(16)

(17-18)

(27-31)

1

ASK (i)

19GO TO Q.21

- (b) Were there any reasons why you (the LL) did the improvements at (ADDRESS) over a number of years rather than doing them all at the same time?
- (i) What were your (his reasons)?

 DO NOT PROMPT WRITE IN BELOW

Q.17 TO LANDLORDS WHO DID ALL IMPROVEMENTS
OTHERS
IN SAME YEAR (CODED 2 AT Q.12 CHECK)
How much did the improvements and repairs

How much did the improvements and repairs to (ADDRESS) done in (THE RELEVANT YEAR) cost you (the LL)?

Please include any grant you may have received from the Council.

INTERVIEWER: (i) ENTER AMOUNT (32)

(ii) RING CODE Amount Stated 1

Amount Estimated 2

DK 3

Refused 4

NOW GO TO Q.21

Q.18 ADDRESS IS LET AS FLATS OR BEDSITTERS, i.e. MORE THAN ONE CURRENT LETTING, OR ONE CURRENT LETTING PLUS VACANCIES, OR RESIDENT LANDLORD

I would like to ask you about any alteration, conversion or improvement works which you (the LL) have done at (ADDRESS). By these I mean works to create self contained flats (each with all its amenities behind its own front door) or works to make flats or bedsitters which are not self contained, including putting in amenities for these like bathrooms, WC's and kitchens.

Have you (has the LL) carried out any of these works to (ADDRESS) since 1963 (since you (he) acquired it)?
WHICHEVER IS LATER

	(33)	
Yes	1	ASK (a)
No	2	1
DK	3	GO 10 61;
		•

(a) Were these works done to create?
RUNNING PROMPT

FOR ANY WORKS DONE ASK (b)

(b) In what year was this done?

WORKS	(a WOF DOM Yes	KS VE?	(b) YEAR DONE ENTER YEAR OR 99 FOR DK	
l Bedsitters or flats where tenants share all or some amenities?	1	2		(34–36)
2 Flats each with its own separate amenities but without its own front door?	1	2	• •	(37–39)
3 Fully self contained flats?	1	2	• •	(40–42)

Q.19 Can I just check are all the rented accommodation units at (ADDRESS) self contained now?

Yes	(43)	GO TO CHECK
No DK	2	GO TO Q. 20

Q.20 I'd like to ask you a bit more about the amenities that (ADDRESS) had in 1963 (the date you (the LL) acquired it) (WHICHEVER IS LATER) and the amenities it has today. HAND CARD B

FOR ITEMS 1-6 ASK

- (a) How many (ITEM) were there in 1963 (the date you (the LL) acquired it)?
- (b) How many are there today?
 ENTER NUMBER (OR 99 FOR DK) IN COLS (a) and (b)

FOR ITEMS 7 & 8 ASK

- (a) Did it have (ITEM) in 1963 (the date you (the LL) acquired it)?
 RING CODE IN COL (a)
- (b) Does it have (ITEM) today? RING CODE IN COL (b)

	CARD B	(a) "1963"	(b) TODAY	
1.	Bath/shower in bathroom	• •		(44-47)
2.	WC in bathroom			(48-51)
3•	WC separate from bathroom	• •	• •	(52–55)
4•	Wash hand basin in bedroom	• •	• •	(56-59)
5•	Cooker in kitchen		• •	(60–63)
6.	Cooker in bedroom	• •		(64–67)
		Yes No DK	Yes No DK	
7•	Fire resistant doors and screens	1 2 3	1 2 3	(68–69)
8•	Means of escape from fire	1 2 3	1 2 3	(70–71)

INTERVIEWER CHECK:

HAS LL DONE ANY WORKS SINCE 1963?

YES (CODED 1 AT Q.18) -

_____ GO TO Q.21

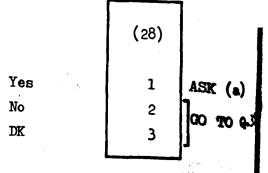
NO (CODED 2 AT Q.18) —

Q. 24	What kind of grant did you (the LL) receive from the Council? Was it (RUNNING PROMPT)?		(12)	
	A Standard Grant for doing improvements but not covering repairs?		1	
	An Intermediate Grant for doing improve-	-		
	ments and just essential repairs?		2]
	An Improvement Grant for the general improvement and repair of the house?		3	
	A grant for converting a house into flats?		4 .	
	A Special Grant for providing amenities when tenants share them?		_	
		D K	5	
		DK.	<u> </u>	ļ
Q. 25	TO LANDLORDS WHO LET ADDRESS AS WHOLE HOUSE, i.e. NON RESIDENT LL WITH ONE ACCOMMODATION UNIT ONLY	THERS -		GO TO Q.47
	What percentage of allowable costs of the			
	works carried out at (ADDRESS) was covered by		}	
	the (most recent) grant? By allowable costs I mean the proportion of the total costs of		į	
	improvements and repairs on which the Council	1	(2.2)	Į.
	were prepared to pay the grant. Was it (RUNNING PROMPT)?	_	(13)	j
	•	50%	1	GO TO Q.27
		60%	2]]
		75%	3	GO TO Q.26
		90%	4]J
		DK	5	GO TO Q.27
Q. 26	Thinking about the time the works were done and about the amount of grant you received			
	would you (the LL) have carried out the improvements if you (the LL) had received		(14)	
	only a 50% grant?			
		Yes	1	GO TO Q.27
		No	2	ASK (a)
		DK	3	GO TO Q.27
			(15)	
	(a) What are your reasons for saying that?			
	•			
			1	
		OFF.		

				• •
Q. 27	Did the Council place any conditions on the award of the grant? By conditions I mean things like requiring you (the LL) to keep (ADDRESS) available for letting for a number of years or to fix rents		(16)	
	at certain levels?	Yes	1	ASK (a)
	•	No	2	7
		DK	3	GO TO 63
			(17)	
	(a) What were these conditions?	nø	1	. ,
		6	(18)	, v ²
	INTERVIEWER: Rent		1	
	RING CODE 1 IF APPLIED		(19)	
	L Other	(SPECIFY)	1	
	NOW GO TO Q.32			
**************************************	WORKS DONE WITHOUT CRANT			
	Did you (the LL) apply to the Council		(20)	
କ୍ 2 8	for a grant to improve (ADDRESS)?			
		Yes	1	ASK (a)
		No	2	© 00 10 €
	(a) Were you (was the LL) awarded		(21)	
	(a) Were you (was the LL) awarded a grant?	Yes	1	00 TO 0.2
		No	2	00 TO 6.
			(22)	1
Q•29	What was the main reason you (the LL) had for doing the works without a grant?			
	DO NOT PROMPT Council wanted too many works	done	1	
	Did not want to accept letting rent conditions		2	
	Other reasons (SPECIFY)		3	
	1		(23)	
		OFF.	•	
				-

	Why did you not obtain a grant?	(Ì
Q.30	with did you not obtain a grant:	(24)	
	OFF. CODE	•	
* 1	NOW GO TO CHECK AT END OF Q.31		
Q.31	What was your (the LL's) main reason for not applying for a grant? DO NOT PROMPT	(25)	
	Did not know about grants	1	
	Found out not eligible	2	
	Did not think was eligible	3	
	Did not want to improve to Council Standards	4	
	Did not want to accept letting/rent conditions	5	
e	Bureaucracy/Delay in getting grants	6	
<i>v</i> .	Cther (SPECIFY)	7	
€	CHECK: LL HAS ONLY ONE ACCOMMODATION UNIT		100 TO Q.32
	LL HAS MORE THAN ONE ACCOMMODATION UNIT/ RESIDENT LL		+GO TO Q.47
4 32	WORKS DONE TO ADDRESS LET AS A WHOLE HOUSE IF ADDRESS IN A GENERAL IMPROVEMENT AREA OR HOUSING ACTION AREA (CODED 1-19 ON PAGE 1) . OTHERS— (ADDRESS) is in an improvement area where the Council are carrying out improvements to the area, and owners are improving their property.		∮GO TO Q∙33
##**** ** (*****************************	(Apart from the Council grant) did the fact that the area is being improved influence you (the LL) in any way at the time you (the LL) carried out the improvements?	(26)	
	Yes	1	ASK (a)
	No	2	CO TO Q.33
	(a) In what way did it influence you (the LL)?	(27)	
grade the second	OFF.	•	

Q.33 Sometimes the Council asks landlords to carry out repairs and improvements. Had the Council asked you (the LL) to do the works we have been talking about at (ADDRESS) before you carried them out?



(a) What action did the Council take?
RING CODE 1 FOR ANY THAT APPLIED
AND ASK

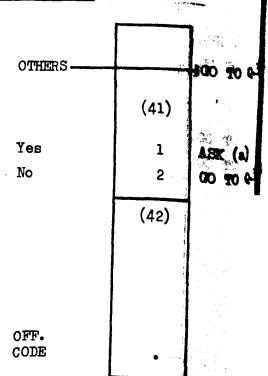
In what year did this happen?

	COUNCIL ACTION	APPI Yes	IED? No	DATE? 99=DK	; ;
1.	Just an informal approach/ letter	1	2	• •	(29–31)
2•	Served Public Health Act Abatement Notice	1	2	• •	(32–34)
3•	Served Housing Act notice requiring major repairs	1	2	• •	(35–37)
4•	Served Housing Act Compulsory Improvement Notice	1	2	• •	(38–40)

Q.34 IF COMPULSORY IMPROVEMENT NOTICE SERVED AFTER 1974

Did you (the LL) think of selling (ADDRESS) when you (the LL) received the Compulsory Improvement Notice?

(a) What made you (the LL) decide to do the improvements in the end instead of selling?



				1
Q•35	At the time you (the LL) decided to do the *(last) improvements was (ADDRESS) vacant?		(43)	
		Yes	1	ASK (a)
		No	2	GO TO 0.36
		DK	3	
	(a) Did you (the LL) consider selling (ADDRESS) with vacant possession, rather than improving and reletting?		(44)	
		Yes	1	ASK (b)
		No	2	GO TO (c)
			(45)	
	(b) What were your (the LL's) reasons for improving and reletting?			
•		OFF.		
		CODE	•	
			(10)	
	(c) Did you (the LL) relet (ADDRESS)		(46)	
	furnished or unfurnished?	Thousand orbor 3	,	h
		Furnished	1	GO TO Q.38
		Unfurnished	2	۲
Q.36	At the time you carried out the *(last) improvements was the tenancy a controlled		(47)	
(g. g.)	tenancy or not?	Controlled	1	GO TO Q.37
V	No	t Controlled	2	ከ
.* :		DK	3	GO TO Q.38
	ASK THOSE WHO IMPROVED AFTER 1968			
Q•37	(CODED 69 OR LATER YEAR AT Q.12)	OTHERS-		GO TO Q.38
	When a controlled tenancy is improved a landlord can get the tenancy			
	decontrolled and apply for a Fair Rent to be fixed by the Rent Officer or agree a new rent with the tenant.		(48)	
	Was the tenancy decontrolled after the improvements were done?	Yes	1	GO TO Q.38
	— F	No	2	ASK (a)
		DK	3	GO TO Q.38
4	(a) What were your (the LL's) reasons for leaving it as a controlled tenance	y?	(49)	
1 1 2				
		OFF.		
: :	NOW GO TO Q.39	CODE		
i, por ser	NOW NO TO 4-37			4

Q . 38	After the improvements had been was a Fair Rent fixed by the Re or did you (the LL) agree a new	ent Officer v rent with	(50)	
	the tenant *(or did you (the Li	t L) leave it		
	as a controlled tenancy)?	Fair Rent	1	
	·	Privately Agreed	2	
		Controlled Rent	3	1,4
		Rent not increased	4	1
		DK	5	
Q•39	In thinking about your (his) refrom the expenditure on improve at (ADDRESS) (was he) looking for an increase in rent income	ements nainly or	(52)	
	mainly for an increase in the	narket	(51)	
	value of the property?	No return	1	GO TO CHE
		Mainly Rent	2	h
		Mainly Market Value	3	ASK (a)
		Other (SPECIFY)	4	GO TO CHE
		•	(52)	
	(a) Have you (has he) found the	he	()2)	
	return from the expenditu	re		
	reasonable or not?	Reasonable	1	
		Not reasonable	2	
		DK	3	
	CHECK:			L
	ADDRESS HAS ALL AMENITIES (CODED 2 OR 3 AT Q.12)			100 de
	ADDRESS DOES NOT HAVE ALL	AMENITIES -	 	100 TO Q.A
	(CODED 4 AT Q.12)			
				
	ADDRESS HAS ONE ACCOMMODATION	UNIT AND WORKS		
	NOT (ALL) DONE		(53)	i i
	NO IMPROVEMENTS DONE			
Q.40	(a) Apart from repairs would	you (the LL)		
40	like to make any improvement (ADDRESS) by putting in the	hings,like		
	a bath, that are not alread	iy there?		
+	SOME IMPROVEMENTS DONE			100
Q.40	(1) game improvements have all	ready been		
~ · · ·	done to (ADDRESS). Would like to make further impro	y you (the DD)		
	putting in things that are	e		
	not already there?	Yes	1	4,792
		No	2	
				3

NO IMPROVEMENTS DONE Q-41

What are your (the LL's) reasons for not making these improvements (up till now)?

(54)

(55)

* SOME IMPROVEMENTS DONE

What reasons have you (has the LL) had for limiting the improvements to the ones that have been done so far?

> OFF. CODE

IF MORE THAN ONE REASON ASK INTERVIEWER: What is the main reason? CIRCLE REASON

OFF.

CODE

Q.42 HAND CARD C. I would like you to look at this card. On it are a list of circumstances in which a landlord might carry out improvements *(further improvements). Bearing in mind that rents can be increased after improvements can you tell me whether or not you (the LL) would carry out *(further) improvements to (ADDRESS) in each circumstance?

(56-60)

,	CARD C	RING Yes	
1.	Improve without grant to sell if address became vacant	1	2
2•	Improve and continue to let if Council served a Compulsory Improvement Notice	1	2
3•	Improve and continue to let if Council gave a 75% grant	1	2
4•	Improve and continue to let if Council gave a 50% grant	1	2
5•	Improve and continue to let without an improvement grant	1	2

	- i <i>)</i> -			
Q.43	IF NO TO ALL ITEMS 2-5 AT Q.42	OTHERS -		GO TO
,	If larger improvement grants were available from the Council, would you (the LL) be mor	e ` e	(61)	CHECK
	likely to make *(further) improvements to (ADDRESS)?	Yes	1	h
		No	2	ASK (a)
		DK	3	
	(a) If you (the LL) were able to charge higher rents after improvements than is possible on the present basis, would you (the LL) be more likely to make *(further) improve-		(62)	
	ments to (ADDRESS)?	Yes	1	
		No	2	
	·	DK	3	
	CHECK:			
	LL WHO HAVE DONE WORKS TO PARTIAL STANDARD (CODED 4 AT Q.12)			300 TO 45
,	IL WHO HAVE DONE NO WORKS (CODED 5 OR 7 AT Q.12))do 10 61
	ADDRESS HAS ONE ACCOMMODATION UNIT AND NO WORKS DONE BY LANDLORD			
Q•44	Have you (has the LL) ever approached the		(63)	
• , ,	Council to see whether you are (he is) eligible for a grant to help with the cost of repairs and improvements to			
	(ADDRESS)?	Yes	1	ASE (a)
		No	2	GO TO 64
	(a) What improvements did you (he) hope to get a grant for?		(64)	reachean
		OFF. CODE	•	
	(b) Did you (he) obtain a grant?		(65)	7 (s) 7 (s) 7 (s) 7 (s)
	(b) Did you (he) obtain a grant:	Yes	1	ASK (c)
		No	2	ASK (d)
				J

· · · · · · · · · · · · · · · · · · ·		DO NOT PROMPT RING CODE 1 IN BOX FOR ANY THAT APPLY REASON	APPLIED?		
*		Still intend to do works	1	1	7
;		Council asked for too many other works	1		
	,	Grant not enough	1		
		Did not want to accept letting/rent conditions	1		GO TO
		Other (SPECIFY)	1		
			*************************************	(71)	
*			OFF. CODE		
	(d)	Why did you (he) not obtain a grant?		(72)	
:			OFF. CODE	•	
	NOW	GO TO Q.46	•	. I was a con-	
		is your (is the LL's) main reason for applying for a grant? DO NOT PROMPT		(73)	use var.
		Does not know about gra	nts	01	
		Found out not eligible		02	
		Does not think is eligi	ble	03	
,		Does not want to improv Council standards	e to	04	
We ex		Does not want to comply letting/rent conditi		05	
		Does not want to/not wo while to improve	rth-	06	
		Cannot afford to improv	e	07	
₽ 1 **		Bureaucracy about getti grants	ng	08	
· · · · ·		Grants not big enough		09	
* :		Other reason (SPECIFY)		10	
		J		(75)	
i			OFF. CODE	•	

Q.46

Q.46 Sometimes the Council asks landlords to carry out repairs and improvements. Have you (has the LL) been asked by the Council to do any works to (ADDRESS) since 1963 (you acquired it)? WHICHEVER IS LATER		(76)	-81 s
Yes		1	ASK (a)
No		2	11
DK		3	GO TO Q.55
(a) What action did the Council take?		CARD 4	
RING CODE 1 FOR ANY THAT APPLIED		DUP:1-8	
AND ASK In what year did this happen?	•	COL:9=4	
1 OCCUCID ROLLON)ATE?)9=DK		
	77= DK		
1. Just an informal approach/letter 1 2	• •	(10-12)	
2. Served Public Health Act 1 2 Abatement Notice	• •	(13–15)	
3. Served Housing Act Notice 1 2 requiring major repairs	• •	(16–18)	especialists
4. Served Housing Act Compulsory 1 2 Improvement Notice		(19–21)	N. H
			than e light of
NOW GO TO Q.55			
COUNCIL POLICIES - FLATS AND BEDSITTERS			(A.G
Q.47 Usually it is necessary to apply to the Council for planning permission when a property is converted into flats or bedsitters. Did you (the LL) apply for planning permission *(before you (he) carried out these alterations and conversions) for (ADDRESS)?		(22)	
Yes	1	1	00 TO 9.46
Previous Owner Applied	i	2	00 TO Q.50
No	ĺ	3	ASK (_)
DK		4	(a)
(a) Has the Council since asked you		(23)	
(a) Has the Council since asked you (him) to apply for permission? Yes		1	GO TO O.M
No		2	CO P
DK		3	40 TO Q.51

Q.49

Q.50

Q.49 Q.50

Q.48	Did you (the LL) receive planning permiss	ion?	(24)	
r		Yes	1	GO TO Q.4
\$ ₈₋₁		No	2	ASK (a)
	(a) Did you (the LL) appeal against		(25)	
	the refusal?	Yes	1	ASK (i)
		No	2	GO TO Q.5
33 · ;			(26)	
	(i) What was the result?	Successful	1	00 TO Q.4
		Unsuccessful	2	co tro Q.5
	are done or put limits on the works that you (the LL) proposed to do. What conditions, if any, did they make about (ADDRESS)? RING CODE 1 FOR ANY THAT APPLIED		(27–35)	
	CONDITION	APPLIED Yes No		
	1. Limit on number of flats/lettings	1 2		:
	2. Limit on number of occupants	1 2		
	3. Specified number of amenities to be provided	1 2		
	4. Provide means of escape from fire	1 2		
	5. Install fire resistant doors and screens	1 2		
	6. Install noise insulation	1 2		

1

1

1

2

2

2

Provide car parking space

No conditions made (RING 2)

Other (SPECIFY)

Q.50

(COI The in M Regi than Has	Countil ti ster one (ADD	OT ALL LETTINGS SELF CONTAINED OR 3 AT Q.19) cil keeps a Register of Houses ple Occupation, that is a of Houses where there is more household living in the house. RESS) been registered as a House ple Occupation?	נ	HERS—— Yes No DK	(36) 1 2 3	ASK (a)
(a)	con a h any reg	ally the Council makes some ditions when they register ouse. What conditions, if, did they place on the istration of (ADDRESS)? G CODE 1 FOR ANY THAT APPLIED			(37–44)	
		CONDITION	APPI Yes	No No		
	1.	Limit on number of flats/lettings	1	2	en e•ig	
	2.	Limit on number of occupants	1	2		
	3•	Specified number of amenities to be provided	1	2		
	4.	Provide means of escape from fire	1	2		
	5•	Install fire resistant doors and screens	1	2		
	6.	Required no letting of third storey	1	2		
	7•	Other (SPECIFY)	1	2		
	8.	No conditions made (RING 2)	1	2		

a ho	ert from registration) the Council etimes asks landlords to carry out as to put in additional amenities in ouse or to limit the number of tenants. the Council asked you (the LL) to oly with any of the following requirets? ASK AS A RUNNING PROMPT. RING CODE 1 FOR ANY THAT APPLIED			(45–52)	
Γ	REQUIREMENT		LIED?		,
1.	To limit the number of people	Yes	No 2		
	occupying the house?	•	-		
2.	. To install more amenities like baths, W.C.'s, etc.?	1	2		
3.	To install means of escape from fire?	1	2		
4.	To install fire resistant doors and screens?	1	2		
5.	Not to let the third storey?	1	2		
6.	To comply with a management code about maintenance?	1	2		
┽ 7・	Any other requirements? (SPECIFY)	1	2		
8.	No requirements made (RING 2)	1	2		
CHEC	CK: HAS LL HAD TO COMPLY WITH COUNCIL R	EQUIRE	MENTS?	(53)	
	YES (CODED 1 AT ANY OF Q.49,50(a),	•	RING→ RING→	1 2	CO TO Q.
(the			RING→	2 (54) 1	•
(the	the things the Council asked you LL) to do affected you (him) in (his) capacity of the landlord of		RING	2 (54) 1 2	co to Q.
(the	the things the Council asked you LL) to do affected you (him) in (his) capacity of the landlord of		RING→	2 (54) 1	GO TO Q. ASK (a)
(the your (ADI	the things the Council asked you LL) to do affected you (him) in (his) capacity of the landlord of ORESS) in any way? In what ways have you (has he) been		RING	2 (54) 1 2 3	GO TO Q. ASK (a)
(the your (ADI	the things the Council asked you LL) to do affected you (him) in (his) capacity of the landlord of DRESS) in any way? In what ways have you (has he) been affected?		RING	2 (54) 1 2 3	GO TO Q. ASK (a)
(the your (ADI	the things the Council asked you LL) to do affected you (him) in (his) capacity of the landlord of DRESS) in any way? In what ways have you (has he) been affected?		Yes No DK	2 (54) 1 2 3	GO TO Q. ASK (a)

NOW GO TO Q.55

			-25-				
Q•53	RENTED ACCOMMOI (CODED 2 AT Q.] AMENITIES (COL	19) AND	LANDLORD IN	STALLED ADD	TTIONAL		191 mg
					OTHERS -		AGO TO G
	What were your installing the (ADDRESS) that	additi	onal ameniti	es at		(57)	
					OFF. CODE	•	. k
Q•54	We are interest Council policies have on landlor policies affect capacity as the way?	es abou rds. ted you	t flats and l Have these pa (the LL) in	bedsitters articular your (his)	Yes No	(58) 1 2	ASK (a)
			Did not lene	ow about pol		3	
			DIG NOT KIN	ow about por	DK	3 4	GO TO F
	(a) In what wa (him)? UN	ys hav VDERLIN	e they affec E MAIN REASOI	ted you N		(59)	
					OFF. CODE	·•	
					OFF.	(60)	2.1
	T T T T T T T T T T T T T T T T T T T						1
	RENTS	aud de la constant	m 1 mmm11/0/0/	Am /Annorce	z)		
Q•55	LANDLORDS WITH (CODED O1 OR MC	CURREN ORE AT	Q.8(a)	AT (ADDRESS	OTHERS ——		100 TO 6
	How much rent d address (that i lettings) exclu- rates and any s lighting or cle	s the ding a service	total for all ny amount to s such as hea	the cover		(61-65)	
		(i)	ENTER AMOUNT	n	E T	(01-0))	
	INTERVIEWER:	(1)	ENTER AMOUN.	<u> </u>	'~ <u> </u>	((0)	
				[Weekly		(66) 1	
				Four Week	:ly	2	
		(ii)	CODE PERIOD			3	
				Quarterly	<i>T</i>	4	
				L Annually		5	
				[Amount St	tated	(67) 1	
		<i>,</i>		Amount Es		2	er jr 📳
		(iii)	CODE	Refused DK		3 4	,

RELETTING AND SELLING

Q.56	CHECK NUMBER OF RENTED ACCOMMODATION UNITS AT ADDRESS AND RING CODE	(68)	
	VACANT	1	ASK (i)
	1 ACCOMMODATION UNIT TENANTED	2	ASK (ii)
	ALL VACANT	3	ASK (i)
	2+ ACCOMMODATION UNITS - SOME VACANT	4	ASK (iii)
	ALL TENANTED	5	ASK (isr)

HAND CARD D

(i) You told me earlier that the letting(s) at ADDRESS is (are) vacant. Looking at the card can you tell me what you (the LL) intends to do with (ADDRESS)?

CIRCLE CODE IN COL A

(ii) Suppose the letting at (ADDRESS) became vacant tomorrow. Looking at the card can you tell me what you would expect (expect the LL) to do with it?

CIRCLE CODE IN COL A

(iii) You told me earlier that some of the letting accommodation at (ADDRESS) is vacant now.

Looking at the card can you tell me what you (the LL) intends to do with it?

CIRCLE CODE IN COL A & ASK (v)

(iv) Suppose one of the lettings at (ADDRESS) were to become vacant tomorrow. Looking at the card can you tell me what you would expect (expect the LL) to do with it?

CIRCLE CODE IN COL A & ASK (v)

(v) Suppose all the lettings at (ADDRESS) were to become vacant tomorrow. Still looking at the card can you tell me what you would expect (expect the LL) to do with (ADDRESS)?

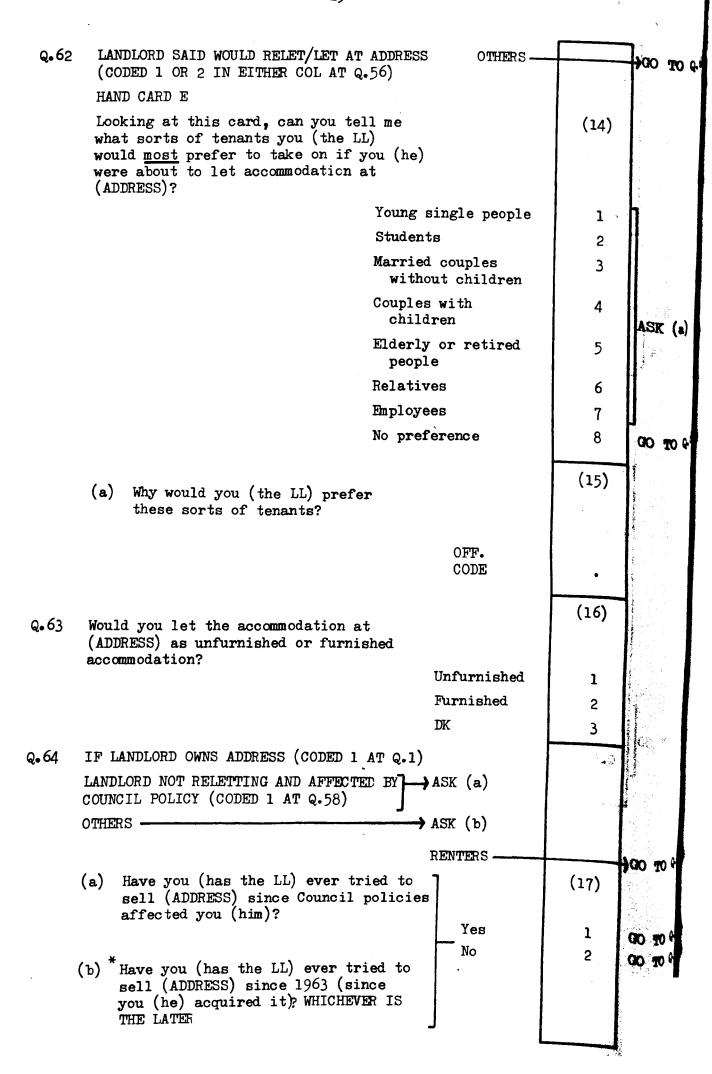
CIRCLE CODE IN COL B

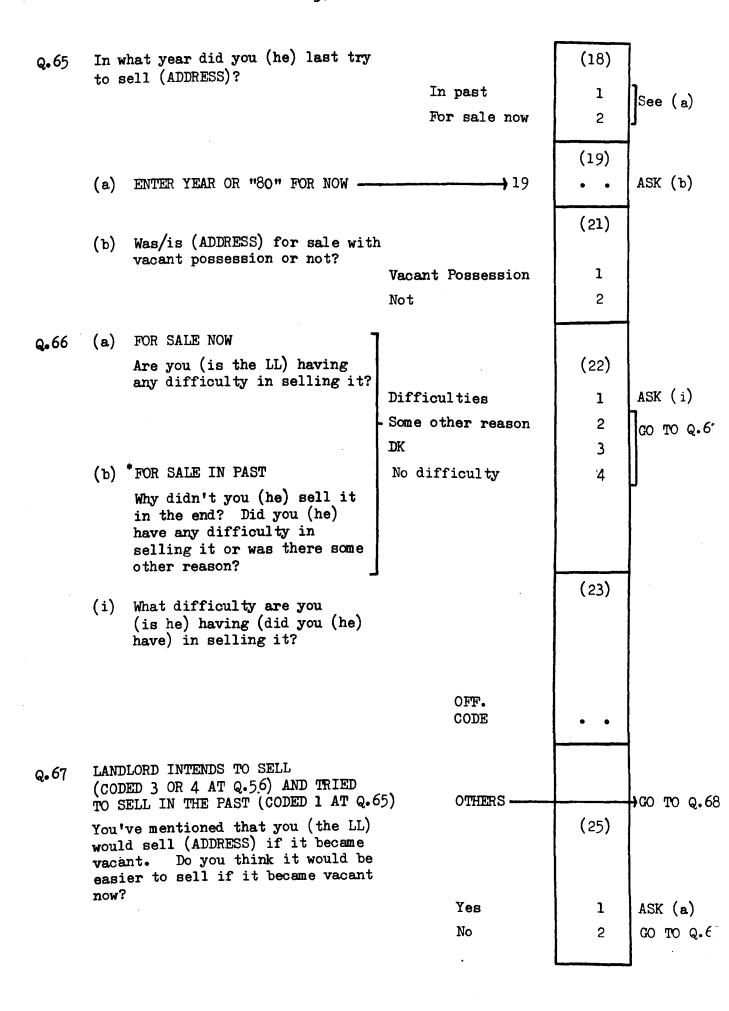
CARD D	A (69)	^B (70)	
Let it/Relet it as it is	1	1	IF 1 OR 2 CIRCLED GO TO Q.61
Improve/Convert it to let	2	2	IN COL A AND NO
Sell it (all or part) as it is	3	3	COL B OR IF 1 OR
Improve/convert for sale	4	4	2 CIRCLED IN BOTH COLS
Keep it empty (all or part)	5	5	
Landlord would occupy it (all or part)	6	6	
Relatives would occupy it (all or part)	7	7	IF 3-8 CIRCLED
Something else (SPECIFY)	8	8	IN EITHER COL GO TO Q.57

Q•57	What are your (the LL's) reasons for manting to relet/let at (ADDRESS)? UNDERLINE MAIN REASON	not	(71)	
		OFF. CODE	•	
			(72)	
		OFF. CODE	•	
Q.58	(Can I just check) have any Council policies, regulations or requirements		(73)	
	influenced you (him) in this decision?	Yes	1	ASK (a)
		No	2	7
		DK	3	GO 10 6
			(74)	1
	(a) How have they affected you (him)?	,		· · · · · · · · · · · · · · · · · · ·
		OFF. CODE	• •	
			(76)	
Q•59	Thinking of all the reasons you have (the LL has) for not wanting to relet/let (ADDRESS) how important is the effect of Council policy? Is it the most important reason, of equal importance to other reasons, or of	,		e on the second
	minor importance only?	Most Important	1	
		Equal Importance	2	GO TO
		Minor Importance	3	10.

COUNCIL POLICIES OF INFLUENCE

	COUN	CIL POLICIES OF INFLUENCE			
Q. 60	(a)	Have you (has the LL) relet the tenancy (relet any tenancies) at (ADDRESS) since these policies affected you (him)?		(77)	
			Yes	1	ASK (i)
			No	2	GO TO Q.62
		CIL POLICIES OF NO INFLUENCE			
Q. 60	(b)	May I just check, have you (has the LL) ever taken on a new tenant (new tenants) at (ADDRESS) since 1963 (since you started letting)? WHICHEVER IS LATER			
				(78)	
	(i)	When was the last time you (he) took on a new tenant at (ADDRESS)			
		ENTER YEAR OR 99 FOR DK	19	• •	ASK (ii)
				(80)	
	(11)	You have said you (he) would not relet/let there now. What were your (his) reasons for deciding to take on a new tenant the last time you (he) relet?		·	
			OFF. CODE	•	
	NOW	GO TO Q.62		CARD 5	
				DUP:1-8	
				COL:9=5	
Q. 61	acco sell take (the	landlords decide not to relet their mmodation when it becomes vacant and it instead whilst others decide to on a new tenant. What are your LL's) reasons for sajing that you would relet/let at (ADDRESS)?			
		RLINE MAIN REASON		(10)	
				, ,	
			OFF.	• •	
				(12)	
			OFF. CODE	• •	





		ti na na Na Na Matana	•		
Q•67	(a)	Have you (has the LL) done anything to make it easier to sell?		(26)	
		to make it easier to serr.	Yes	1	ASK (i)
			No	2	ASK (b)
	(i)	What have you (has the LL) done?		(27)	
			OFF. CODE	•	
	(b)	Has anything the Council done made it easier to sell?		(28)	
			Yes	1	ASK (ii)
			No	2	GO 70 6
	(ii)	What have the Council done which will make it easier to sell?		(29)	
			OFF. CODE	•	
Q. 68	ASK IF ADDRESS IN GENERAL IMPROVEMENT AREA OR HOUSING ACTION AREA OR REMOVED FROM CLEARANCE PROGRAMME (CODED 01-04/11-19/75 76 AT AREA STATUS CODE)			CO TO II PERSONI SCHEWII	
	This to m (ADD) (a H	may have come up already but I'd like ake some notes, has the fact that RESS) is in (a General Improvement Area ousing Action Area) (has been removed become its slum clearance program cted you (the LL) in any way?	a)	(30)	
			Yes	1	ASK (a)
			No	2	700 TO 1
			DK	3	PERSON! SCHEDUL!
				(31)	
	(a)	How have you (has the LL) been affected? UNDERLINE MAIN REASON			
		•	OFF.		
			CODE	• •	
				(33)	
			OFF. CODE		
			•	END	

SHEFFIELD CENTRE FOR ENVIRONMENTAL RESEARCH
299 Western Bank
SHEFFIELD S10 2UD. (0742) 760607

SURVEY OF PRIVATE RENTED HOUSING:

LANDLORD INTERVIEW - PERSONAL SCHEDULE

	DANDED INTERVED - LEGONAL COMPACE		
		(1–16)	
	Landlord Name:		
	Data Type	4	
	Landlord Number	• • •	
	Address Sample Issue No.	• • • •	
	Address Sample Issue No.		
	Address Sample Issue No.		
Q.1	Do you (does the LL) have any other residential lettings apart from the one (those) at the address(es) we have been	(17)	
	talking about?	1 COMPLETE 2(a)-(d)	COMPLETE 2(a)-(d)
	No	2	COMPLETE 2(a)+2(d)
		(18–19)	
Q.2	·(a) ENTER NO. OF LETTINGS AT SAMPLED ADDRESS(ES)—————————————————————————————————		
	(b) How many other lettings do you (does the LL) have in Sheffield?	(20–22)	
	ENTER NO. —————		
	(c) How many other lettings do you (does the LL) have in the rest	(23–26)	
	of England and Wales?		
		(27–30)	
	(d) ENTER TOTAL: (a) + (b) + (c)		
Q.3	How many lettings did you (the LL) have in Sheffield at the end of 1977?	(31–33)	
	ENTER NO		

							. 1
Q•4	ac le	n I just check, have you (has the I quired any property for residential tting in Sheffield since the end of 74?	-			(34)	
	-/			Yes		1	00 70
				No		2	00 10
Q•5	We:	re all, some or none of these				(35)	
	ac	quired by inheritance or gift?		A11			
				Some		1	GO 10
4				-		2	
				None		3	1 co 40
Q. 6	pro	en you (the LL) bought these operties was it important or not UNNING PROMPT)				(36–38)	
	RIN	NG CODE THAT APPLIES	Imp.	Not Imp.	DK		
	(a)	In what part of Sheffield the properties were situated?	1	2	3		
•	(b)	What state of repair and improvement the properties were in?	1	2	3		
	(c)	Whether the properties could be let as one letting or could be let as several lettings?	1	2	3		
	पा	CODED 1 AT ANY OF ITEMS (a)-(c) GO	TO 0.7	7]	
			TO Q.8				1 N N N N N N N N N N N N N N N N N N N
			-0 q,			 	
Q.7	Whv	were these (why was this)				(39)	3 y 1 1 1 1 1 1 1 1 1 1 1 1 1 1 1 1 1 1
46. 1		ortant to you (the LL)?		OFF.			adugica sa
				CODE			
						(41)	
	(a)	(May I just check) in deciding which properties to buy have you (has the LL) taken into account any Council policies				(41)	And the same of th
		affecting them?		Yes		, ,	
				No		1	ASK (i)
						2	\$00 TO (
	(i)	In what way has Council policy				(42)	
	(-/	affected your (his) decision			İ		a =
		about which property to buy?		OFF.		•	

Q. 8	Have you (has LL) ever d to buy properties becaus		(43)	1
	Council policy?			
		Yes	1	ASK (a)
		No	2	GO TO Q.9
			(44)	
	(a) In what way has Cou affected your decis	_		}
	buy property?	OFF.		
		CODE		1
			(45)	
Q•9	HAND CARD F. Looking a	t this card	(45)	
4,00	can you tell me which of			
	changes listed on the ca most help you (help your			
	as a landlord?	Easier repossession of		
	•	accommodation	1]
		Higher rents	2	ASK (a)
		Less Tax on Rent Income	3	
		Changes to Council policies	4	ASK (b)
		More frequent review of rent levels	5	ASK (a)
		Rents linked to costs	6	
			(46)	
	(a) Would any changes t			
	client)?	orp your	}	
		Yes	1	ASK (b)
		No	2	GO TO Q.10
			(45)	
	(b) What changes would	you	(47)	
	(your client) most	like to see?		
		OFF. CODE	•	
		0022		
		DDG.		
	CLASSIFICATION OF LANDLO		(
Q.10	In your (in his) capacit are you (is your client)	y as a landlord a private	(48)	
	individual, a company or	something else?		
		Private individual	ı	GO TO Q.11
		Company	2	GO TO Q.19
		Something else (SPECIFY)	3	n
		Charity/Trust	4	GO TO Q.21
			4	ļη

	CLASSIFICATION OF INDIVIDUAL LANDLORDS	OTHERS		→ co ro a
			(49)	
Q.11	Sex	Male	1	
4,4 – 4.		Female	2	
	THE PROPERTY WEARD	,	(50)	
Q.12	Age last birthday? ENTER AGE IN YEARS		• •	
			(52)	
4.13	Apart from managing your (his) property		() 21	
Q.13	do you (does he) have a paid job now?		ĺ	
		Yes	1	ASK (8)
		No	2	GO TO
			(5 3)	
	(a) Is it full time or part time?			
		Full	1	GO TO
		Part	2	7
			(54)	
	Are you (is he)? RUNNING PROMPT		\247	
Q.14	Are you (is he)? RUNNING PROMPT Retire	d	1	ן
	Unempl	oyed	2	GO TO
	Sick		3	
	A Hous	ewife	4	T
	or is a	managing ty your (his)		GO TO
	full t	ime job	5	
		;		
			(55)] [
Q.15	Occupation (or last)?			
		مسر		
		off. Code		
			()	
			(57)	
Q.16	In what country were you (was he) born?	GB	1	,
		Other	2	See (i)
		(SPECIFY)	_	4
		i	(58)	× *
	(i) INTERVIEWER CODE	С	1	
	(i) INTERVIEWER CODE	W	2	
		N	3	

Q.17	HAND CARD G. Looking at the card,		
(a g • ≠ 1	thinking of your (the LL'S) income from all residential lettings, before tax and after outgoings such as rates and running costs, can you tell me in which group your (the LL's) income from rent comes?	(59)	
	ENTER CODE FROM CARD; 98 FOR REFUSAL, 99 FOR DK-		
	Enter collections, ye for indicate, yy for En	• •	
Q.18	Still looking at the card and thinking now of your (his) total income, before deductions, and including income such as pensions and rent income, can you tell me in which group your (his) total income comes?	(61)	
	ENTER CODE FROM CARD; 98 FOR REFUSAL, 99 FOR DK —	• •	
	CLASSIFICATION OF NON INDIVIDUAL LANDLORDS		
۵.19	Are you (is LL)? RUNNING PROMPT	(63)	
Q. - >	a Public Company/Partnership	1	
	a Private Company/Partnership	2	
Q.20	Is your (is LL's) business concerned mainly with residential property or not?	(64)	
	Mainly residential	1	GO TO Q. 21
	Not	2	ASK (a)
		(65)	
	(a) What is the main business? OFF.	, ,	
	CODE		
Q.21	HAND CARD G. Looking at this card, thinking of your (the LL's) income from all residential lettings, before tax and after outgoings such as rates and running costs, can you tell me in which group your (the LL's) income from rent comes?	(67)	
	ENTER CODE FROM CARD; 98 FOR REFUSAL, 99 FOR DK-		
	(a) (About) what percentage does the	(69–71)	
	rent income represent of your (the LL's) total gross income?		
	ENTER PERCENTAGE -	• • •	See (i)
	(i) INTERVIEWER CODE: Percentage Stated	(72) 1	
	DK	2	
	Refused	3	
		L	

END

REFORE COMPLETING THE QUESTIONNAIRE PLEASE READ THESE NOTES

- 1. The questionnaire is in two sections. Part A has questions about any improvements which you may have carried out to the sampled address and questions about your policies in respect of letting this address. The address which we have sampled is noted on page 1 of the questionnaire.

 Part B has questions about any changes which you, as a landlord, would like to see made to Government and Local Authority policies affecting landlords. It also has a few questions about yourself, for classification
 - landlords. It also has a few questions about yourself, for classification purposes, so that we can see how different kinds of landlords are affected by Government policies, by relating the views and facts that people tell us to the kinds of landlords who have taken part in the survey.
- 2. It may be that more than one of the addresses you own in Sheffield has come up in the sample. If this applies in your case, we will have sent you a copy of Part A of the questionnaire for each of these addresses. We should be grateful if you would complete a Part A questionnaire in respect of each of the sampled addresses identified, as well as completing a copy of Part B, the general questions, a single copy of which will have been enclosed.
- 3. Many questions can be completed by ringing the code number beside the answer which is appropriate to you. Next to the code number you will find instructions about which question you should answer next.

 For those questions (e.g. Q.26 of Part A) where we have not pre-coded possible answers for you to ring or provided a box for you to enter figures or numbers, please write as much as you would like to answer the particular question. At the end of the space provided for answers to these questions there are instructions about the question you should answer next.
- 4. If you feel that a question which we have asked you to answer does not apply to you, it would be helpful if you could give the reasons for this by writing them under the question concerned.

	PART A: THE ADDRESS				
	The address we have sampled	is:			
-			Mika walio yila waka waka kata waka ka		-
Q.1	In what year did you acquir this address?				
		PLEASE ENTER YEAR IN BOX	ブ		
Q. 2	Did you		PLEASE RING NUMBER		-
		Buy it	. 1	co to	Q.3
		or Inherit it	2	GO TO	Q.4
		or Acquire it in some other way? (PLEASE EXPLAIN)	. 3	OO TO	Q. 3
	Did you acquire it mainly .	• • • •			-
₩• ⊃		as an investment	. 1		
		or to live in all of it	2		
		or to live in and let part	. 3	•	
		or for a relative	- 4	00 TO	Q.4
		or for an employee	• 5		
		or for some other reason? •••• (PLEASE EXPLAIN)	. 6		
	Did you acquire it				-
Q.4		with vacant possession	. 1 1		
		or with sitting tenants?	. 2	GO TO	Q.5
Q.5	Is this address let	unfurnished		00 m	_
4.7		or furnished?		00 100	
		or lurnished!	2	OO TO	Q. 7
Q. 6	Is the letting a controlle	d tenancy?		1	
		No	2	OO TO	Q.7
	= (Some tenancies which were	existing in 1957 are "controll	ed" which mea	me	

Q.

Serial Number

the rent generally cannot be put up, apart from the rates, while that tenant or his first successor is living there. This is not the same as "registration" which is when the Rent Officer or Rent Tribunal fixes a "Fair Rent")

How do you regard this address today?

Do you regard it as:

an investment with the return coming mainly
from rent income

or an investment with the return coming
mainly from an increase in the market value
of the property

or do you regard it in some other way?

(PLEASE EXPLAIN)

- Q.8(a) Did this address have any of the amenities listed in the box below in 1963 (or or the date you acquired it, if that was later than 1963)?

 PLEASE RING YES OR NO ACAINST EACH AMENITY LISTED IN THE
 BOX BELOW IN COLUMN (a)
 - (b) Does this address have any of the amenities today?

 PLEASE RING YES OR NO IN COLUMN (b)

AMENITY		(a) 1963		io
1. Bath or shower in bathroom 2. Wash-hand basin	YES YES	NO NO	YES YES	NO NO
3. Kitchen sink	YES YES	NO NO	YES	NO
4. Hot water supply to 1, 2 and 3 5. Inside W.C.	YES	NO	YES	. MO MO

- (1) IF THE ADDRESS HAD ALL AMENITIES 1-5 IN 1963 (OR ON THE DATE OF ACQUISITION IF THIS WAS LATER THAN 1963), PLEASE SKIP QUESTIONS 9-24 AND GO STRAIGHT TO QUESTION 25.
- (11) IF THE ADDRESS LACKED SOME OR ALL OF THE AMENITIES IN "1963" AND NONE OF THOSE LACKING THEN HAVE BEEN INSTALLED SINCE, PLEASE SKIP QUESTIONS 9-21 AND GO STRAIGHT TO QUESTION 22.
- (111) IF THE ADDRESS HAS BEEN IMPROVED SINCE "1963" BY THE ADDITION OF ANY OF THE AMENITIES 1-5 WHICH WERE LACKING IN "1963", PLEASE OO TO QUESTION 9.

2- 9	In what year were those improvements done?
	IF THEY WERE ALL DONE IN THE SAME YEAR, PLEASE ENTER THE YEAR IN THE BOX
	BUT IF THEY WERE DONE IN DIFFERENT YEARS, PLEASE EXPLAIN WHEN THE WORKS WERE DONE:
	·
	NOW GO TO Q.10
Q.10	Thinking back to the time the improvements were done, what were your reasons for doing them then and not before?
	NOW GO TO Q.11
Q.11	PLEASE ANSWER THIS QUESTION IF THE INPROVEMENTS WERE ALL DONE IN THE SAME YEAR (IF NOT PLEASE TO TO Q.12)
	How much did the improvements (and any repairs done at the same time) cost?
	PLEASE INCLUDE ANY PART OF THE TOTAL COST COVERED BY A GRANT PAID BY SHEFFIELD COUNCIL
	PLEASE NOTE IF YOU ARE ABLE TO GIVE ONLY AN ESTIMATE
	PLEASE ENTER THE COST IN THE BOX
	NOW GO TO Q.12
-	

Q. 12	Was any part of the cost of these improvements covered by an improvement grant paid by Sheffield Council?	PLEASE RING NUMBER	•					
	Yes	. 1	00 TO Q.1					
	No	2	00 TO Q.1					
Q.13	What was the amount of the grant paid to you by the Council?							
	PLEASE ENTER AMOUNT IN THE BOX	x æ						
	NOW CO TO Q.14		•					
Q. 14	In what year was the grant paid?							
	PLEASE ENTER YEAR IN THE BOX	19						
	NOW GO TO Q.15							
Q. 15	What percentage of the "eligible costs" of the works was covered by the grant?							
	By "eligible costs" we mean that part of the total	PLEASE RING NUMBER						
	costs of improvements and repairs on which the Geunoil were prepared to pay the grant. Was it50%.	1	· !					
	or 60%	2	00 TO Q.17					
	or 75%;	3	00 TO 6.16					
	or IF YOU DO NOT KNOW: RING	4	00 TO Q.11					
Q.16	have carried out the works if you had received	PLEASE RING NUMBER						
	only a 50% grant?		.					
	No	2	00 70 0.11					
	Don't know	3	00 TO 9.16					
	(a) Why is that?							
	NOW OC TO Q.17							

5.27	pid the Council place a condition on the graditing you to keep this address available for letting for a specific number of years?	8.22 G	PLEASE RING NUMBER	NOW GO TO <u>Q. 20</u>
0.18	Did you apply to the Council for a grant to improve this address?	Yes	PLEASE RING NUMBER 1	00 TO Q.19
2 19	Why did you do the works without a grant?			
9-80	Quite often the Council asks landlords to carry out repairs and improvements. Had the Council asked you to do the improvements to this address? (a) What action did the Council take?	Yes	PLEASE RING NUMBER 1 2	00 TO Q.20a 00 TO Q.21
	FON 00 TO Q.21			

Q.22 Would you like to make improvements to this endress by installing any of the emenities limited in the box at Question 8 that it does not have today?

PLEASE RING NUMBER

Yes	•	•	•	•	•	•	•	
No	_	_		_	_	_		

1 2

00 TO Q.2

Q.23 What are your main reasons for not making those improvements, up till now?

NOW 30 TO Q.24

Q.24 Would you do improvements to this address under any of the circumstances listed below?

PLEASE RING THE NUMBER FOR YES OR NO FOR EACH CIRCUMSTANCE LISTED

		RING N	IUM BEER
		Yes	No
1.	Would you improve without a grant if address became vacant?	1	2
2-	Would you improve and continue to let if the Council served a Compulsory Improvement Notice?	1	2
3.	Would you improve and continue to let if the Council gave a 75% grant?	1	2
4.	Would you improve and continue to let if the Council gave a 50% grant?	1	2
5•	Would you improve and continue to let without an improvement grant?	7	2

g. 25	Supposing that this address were to become variant tomorrow, would you	PLEASE RING NUMBER 1 2 3 4 5 6	go tro	
2. 26	What is your main reason for not wanting to relet this address? NOW CO TO 9-27			
Q. 27	Have you relet at this address since 1963 (or since you acquired it if that was later than 1963)? Yes No No PLEASE ENTER YEAR IN THE BOX-	PLEASE RING NUMBER 1 2	GO TO (a) & GO TO	(p)
	(b) What was the main reason you took on a new tenant the last time you relet this address?			

Q. 28 Some landlords decide not to relet their ecommodation when it becomes vacant whilst others decide to take on a new tenant. What is your main reason for wanting to relet this address?

NOV GO TO Q.29

29	sin	e you ever tried to sell be 1963 (or since you act t was later than 1963)		PLEASE RING NUMBER	
			Yes	1	00 TO Q.29
	¢		No	2	(a) (b) &(c) NOW GO TO PART B
	(a)	In what year did you (1 no sell?	last) try		
			PLEASE ENTER YEAR IN THE BOX-	19	
	(b)	Was it for sale		PLEASE RING NUMBER	
			with vacant possession	1	
			or with sitting tenants?	2	
	(o)	Why didn't you sell it	in the end?	•	
		PLEASE EXPLAIN ANY DIFF YOU HAD IN SELLING IT	TCULTIES		

NOW OO TO PART B

	PART B: GENERAL		Serial Number	:
. 1	the one(a) in the address(es) we	tings, apart from	PLEASE RING NUMBER	0
		have others	1	PLEASE COMPLETE Q.2(a)&(b)
	No ?	nave not	2	00 TO Q.3
. 2(a)	How many residential lettings de altegather in Sheffield? (INCI residential lettings, vacancies, lettings in the address(es) we have	will all current and the		
(b)	How many other lettings do you he the rest of England and Wales?	ASE ENTER NUMBER IN THE BOX		
• 3	What single change to existing would most help you as a landlor PLEASE CHOOSE ONE FROM THE LIST	legislation and policy rd?	PLEASE RIN NUMBER	g ·
		ier repossession of commodation	1	ገ
	High	her rents	2	00 TO Q.4
	Less	s Tax on Rent Income	3	
		nges to Council Policies Effecting landlords	4	00 TO Q.5
	•	e frequent review of ent levels	5	7
•		ts linked to costs	1 . 1	00 TO Q.4
	Some	ething else	7	

Q.d Mould any changer to Council policies in Sheffield mainh affect landlords, including those concerned to disprovement grants, help you as a landlord?

PLEASE RING NUMBER

Yes

2

GO MO O

45 What changes would you most like to see?

NO 5 0 0.6

Q.6 Is there anything else you would like to say about the way. Government or Council policies affect the ability of private landlords to carry out improvements to their property or their willingness to let accommodation?

					G		PLEASE NUMB	3)	ndlord of the address(es)	as the lan	our especity	In your	Q.• ?
TO Q.						1	1	•••••	a private individual				
TO Q.	TO	TC	. OC	O		2	2		or a company				
TO TH					П	3	3	•••••	or a charity or trust .				
PTOM O						4	4	******	or something else (PLEASE EXPLAIN)				
TO Q.	TO	TC	XO 9	a	IG	BER 1	PLEASE NUMB	nership	a public company/partner or a private company/ partnership			Are you	a, 8
					iG		PLEASE NUMB		mainly with	ooncerned	mar ba sines s	Is you	Q. 9
TO TH TOM C S PAC	TTOM	PIC	BOT'	B		1	1	••••••	residential property				
TO Q.	TO (TC	: Oi	G		2	2	•••••	or not				
						2	2		or not	business?	is the main	What is	1 0

FOR COMPANIES AND OTHER ORGANISATIONS THIS IS THE END OF THE QUESTIONNAIRE

THANK YOU VERY MUCH FOR HELPING US

EVERYTHING YOU HAVE TOLD US WILL BE TREATED IN THE STRICTEST CONFIDENCE

p, 11	Ara you		PLEASE RING NUMBER	
		Male	2	
j. 12	What was your age last birt	hday?	years	
ing 13	Do yez ourrently have	a full-time paid job	PLEASE RING NUMBER 1 2 3	00 TO Q.1
14	Are you	retired	PLEASE RING NUMBER 1 2 3	GO TO Q. 1 GO TO THE BOTTOM OF THE PAGE
• 15	What work do you do? (IF RETIRED OR UNEMPLOYED, F	PLEASE CIVE DETAILS OF YOUR LAS	ST JOB)	

THIS IS THE END OF THE QUESTIONNAIRE

THANK YOU VERY MUCH FOR YOUR HELP

EVERTHING YOU HAVE TOLD US WILL BE TREATED IN THE STRICTEST CONFIDENCE

(1-21)

9

SHEFFIELD CENTRE FOR ENVIRONMENTAL RESEARCH 299 Western Bank,

Sheffield SlO 2UD.

Name and Address:

(0742 760607)

SURVEY OF PRIVATE RENTED HOUSING
1980-81 INTERVIEWS WITH HOUSEHOLDS MOVING OUT OF 1979 RENTED ADDRESSES:
CONTACT DETAILS AND INTERVIEWER CALL RECORD

Mover to be Contacted: Data Type Movers Out SIN Card No. 0 \mathbf{F} New Address: 1979 Address SIN F 1 1979 A.U. SIN Ç 1979 H.H. SIN \mathbf{E} 1979 Address: 1979 Address Landlord No. U 1979 Address SArea Status Code E 1979 Ward Code Movers 1979 Contact:

S

	1980/81 Interviewer No.	•
0	NEW ADDRESS AVAILABLE?	(22)
	Yes: Contact Attempted	1
FFICE	Yes: Contact not Attempted (SPECIFY)	2
E	No: Deceased	3
U	No: Moved, but new	

address not traced

	SOURCE OF NEW ADDRESS	(23)
O F	1979 Survey Contact Used	1
F	Forwarding Address from Movers In Survey	2
C	LA Lettings Record	3
E	Student Records	4
Ū	Housing Asc. Records	5
S E	Other (SPECIFY)	6

O F F	NEW ADDRESS	(24-28)
I C E	1979 Ward Code Sheffield Within Inner Area	1
U S E	Outside Inner Area	2

	MOVER CONTACTED BY	(29)
0	Forsonal Interview	1
U	Postal Questionnaire	2

INTERVIEWER'S CALL RECORD

	NO.	DAY	DATE/MONTH	TIME
	-1			
	2			
	3			
	4			
l				

PERSONAL INTERVIEW CALL OUTCOME	(30-35)
No. of calls made Date of call (ENTER MON. & YR.)	8 .
Household Yes—Complete	1
Household Partial	2
Interviewed? — No	3

REASON FOR UNSUCCESSFUL PERSONAL CONTACT	(36-37)
Address Occupied - No Contact after 4 calls	01
Address Occupied - Not Effective (deaf/too ill)	02
Address Occupied - On holiday/away	03
Address Occupied - Mover(s) never lived at ADDRESS	04
Address Occupied Mover(s) moved on (OFTAIN DETAILS)	05
Address Occupied - Refusal (GIVE REASONS)	06
Address Unoccupied	07
Address Boarded up	08
Address Demolished	09
Other Reasons (SPECIFY)	10

O F	RESULT OF POSTAL QUESTIONNAIRE	(38)
F	Returned - completed: no reminder	1
CE	Returned - completed: after reminder	5
n	Returned as refusal (NOTE REASONS)	3
S E	Not returned after reminder	4

DETAILS OF NEW	DETAILS OF NEW ADDRESS		
Private Residence? No (SPECIFY)		1 2	
Age of Private Residence	Pre 1919 1919-1945 Post 1945	(40) 1 2 3	
Details of Private Re Occupied by Mover	(41)		
Whole House: Terraced Semi-detached Detached		1 2 3	
Pungalow Flat/Rooms in Converted House		5 6	
Purpose-built Flat Flat over commerci Other (SPECIFY)		7 8	

SHEFFIELD CENTRE FOR ENVIRONMENTAL RESEARCH 299 Western Bank.

Sheffield S10 2UD.

(0742) 760607

SURVEY OF FRIVATE RENTED HOUSING
1980-81 INTERVIEWS WITH HOUSEHOLDS MOVING OUT OF 1979 RENTED ADDRESSES:
HOUSEHOLD INTERVIEW SCHEDULE

Mover is:			CARD 2
			(1-5)
Address is:		Data Type	9
	0	Mo sin	
	U	Card No.	2

- 1. INTRODUCE YOURSELF AND PROJECT:
 ASK TO SPEAK TO HOUSEHOLD/PERSON GIVEN ON CONTACT DETAILS
- 2. IF CORRECT HOUSEHOLD/PERSON:
 EXPLAIN REASONS FOR CONTACTING MOVER AGAIN AND CONDUCT
 INTERVIEW IN RESPECT OF CURRENT HOUSEHOLD MEMBERS WHO
 MOVED FROM THE 1979 ADDRESS GIVEN ON CONTACT SCHEDULE
- 3. IF NOT CORRECT HOUSEHOLD:

 CHECK IF HOUSEHOLD GIVEN ON CONTACT SCHEDULE HAS EVER
 LIVED AT THE ADDRESS IF SO: OBTAIN CURRENT ADDRESS

COMPOSITION OF 1980/81 HOUSEHOLD AT NEW ADDRESS

INTERVIEWER: CODE STATUS OF PERSON INTERVIEWED:	(6)
Head of Current Household (and moved from 1979 address)	1
Housewife (non HOH - but moved from 1979 address)	2
Non Current HOH or Housewife but head of group moving from 1979 address	3
Other (SPECIFY)	4

Q.1	Can I just check, when you moved from ADDRESS, where you were living at the end of 1979, did all or just some of the members of your household at that address move with you to this address? PROBE FULLY	(7)	
	All 1979 HH moved together to this address	1	GO TO Q.3
	All 1979 HH moved but split up and not all moved to this address	2	GO TO C'S
	Only some of 1979 HH moved but all who moved, moved to this address	3	00 TO Q.3
	Only some of 1979 HH moved but movers split up and not all moved to this address	4	00 TO Q.2
Q. 2	We'd like, if possible to talk to everyone who has moved to a new address, since our first survey in 1979, about their new accommodation. Do you have an address for the other members of the household you were living with at ADDRESS in 1979 who moved elsewhere?	(8)	
	NOTE (BE SYMPATHETIC) DEATHS	}	
	Information Given	1	See (i)
	INTERVIEWER CODE DK	2	٦
	Refused	3	GO TO Q.

(i) OBTAIN NAMES, AND ASK IF THEY HAVE THEIR NEW ADDRESS

	NIM.	NEW ADDRESS		1979 PERSON	AUDRESS AVAILABLE			
N.	ME NEW	ADDREAD	O F	NUM BER	Yes	No		
1			F I	•	1	2	(9-10)	
2			C E	•	7	2	(11-12)	
3			บ	•	1	2	(13-14)	
4			S	•	1	2	(15–16)	
5			E	•	1	2	(17–18)	

Q.3 May I just check, how many people moved here
from your old accommodation unit at ADDRESS?
ENTER NUMBER—
.

Did anyone who did not live with you at (20)2.4 your old accommodation unit at ADDRESS move to this address with you? Yes Ask (a) 1 No 2 GO TO Q.5 How many other people joined you? (a) (21)ENTER NUMBER-When you came to live at this address (22)2.5 did you join a household at this address whose members were already living here at the time you moved in? By that I mean anyone already living in this accommodation unit but not in other accommodation units in this building. TF MOVER(S) IS LODGER WITHOUT BOARD AT NEW ADDRESS THIS IS NOT SAME AS JOINING AN EXISTING HOUSEHOLD Yes Ask (a) No 2 GO TO CHECK DNA - Moved to Institution (SPECIFY) How many people were already living (a) (23)in this accommodation unit when you moved here? ENTER NUMBER-

INTERVIEWER CHECK

- (i) ASK Q.6 (IF MOVED TO INSTITUTION ENTER NO. OF MOVERS ONLY)
- (ii) ASK Q.7-15 FOR MEMBERS OF HOUSEHOLD WHO MOVED TO NEW ADDRESS FROM 1979 ADDRESS
- (iii) ASK Q.7-10 ONLY FOR MEMBERS OF HOUSEHOLD (IF ANY) WHO DID NOT MOVE TO NEW ADDRESS FROM 1979 ADDRESS.

 (IF MOVED TO INSTITUTION, DO NOT ASK ABOUT OTHER RESIDENTS)
 - (iv) COMPLETE HOUSEHOLD STRUCTURE CODE (Q.16) IN RESPECT OF ALL MEMBERS OF HOUSEHOLD (BUT IF INSTITUTION CODE IN RESPECT OF MOVER(S) ONLY)
 - (v) IF MOVERS JOINED EXISTING HOUSEHOLD AT NEW ADDRESS, CODE RELATIONSHIP OF HEAD OF MOVING GROUP TO HEAD OF HOUSEHOLD (Q.17)
 - (vi) ASK Q.18 ONWARDS, AS INDICATED, OF THE HEAD OF THE MOVING GROUP WHICH MOVED TO NEW ADDRESS FROM 1979 ADDRESS

HOUSEHOLD COMPOSITION

I'd like now to ask you about the people who live here as permanent members of your household.

I stress again that everything you tell me will be treated confidentially.

CARD 2

Q.6 Firstly, how many people are there in your household, including yourself?

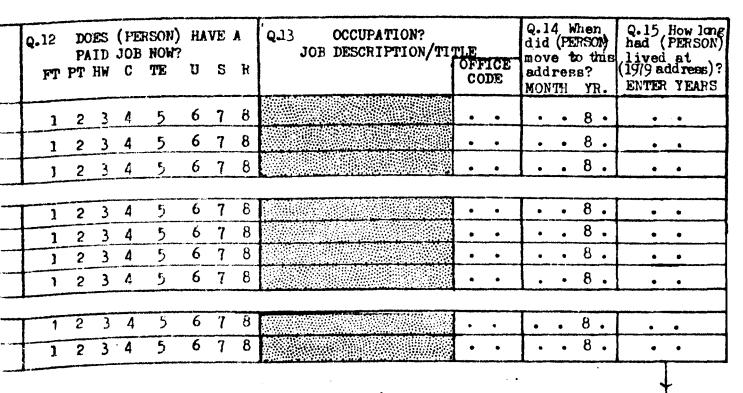
(24-25)

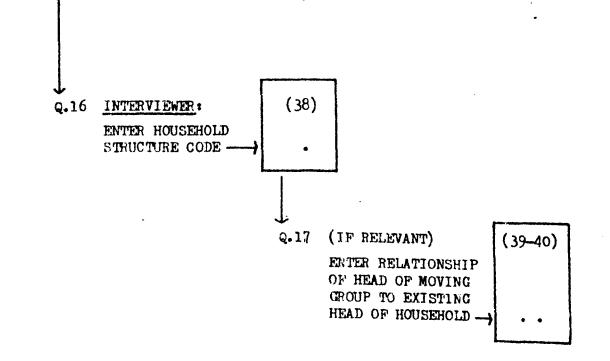
INTERVIEWER: COMPLETE Q. 7-15 FOR EVERY HOUSEHOLD MEMBER AS OVERLEAF

Column Nos.	rerson no.	Q•7 NAME?	Q.8 RELNSHIP ROH?	CODE	Q.9 SE F	X? M	Q-10 A GE?	Q-11 MA Si	RITA	l s D	TATUS W Se
26-41)	1		NOH	0]	1	2		1	2	3	4 5
42-57)					1	2		1	2	3 4	4 5
58-73)	<u> </u>				1	2	•	1	2	3	4 5
	CARD 3	DUF: 1-4 COL:5	- 3								
(6-21)					1	2	• •	1	5	3 4	4 5
22-37)	•			••	1	2	• •	1	2	3 2	1 5
38-53)				••	1	2	• •	1	2	3 4	5
51-69)	•			••	1	2	• •	1	2	3 4	1 5
	CARD 4	DUP: 1-4 COL:5.	4								<u> </u>
21)	•				1	2	•	1	2	3 4	5
-37)				••	1	2	• •	1	2	3 4	

CODE	RELATIONSHIP TO HOH
01 02 03	Head of Household Partner/Spouse Son/Daughter
04	Son/Daughter-In-Lew Father/Nother
05 06	Father/Mother-In-Law
07 08	Brother/Sister Grandson/Granddaughter
09 10	Other Relation Boarder
11	Cotenant Other unrelated
13	Not escertained

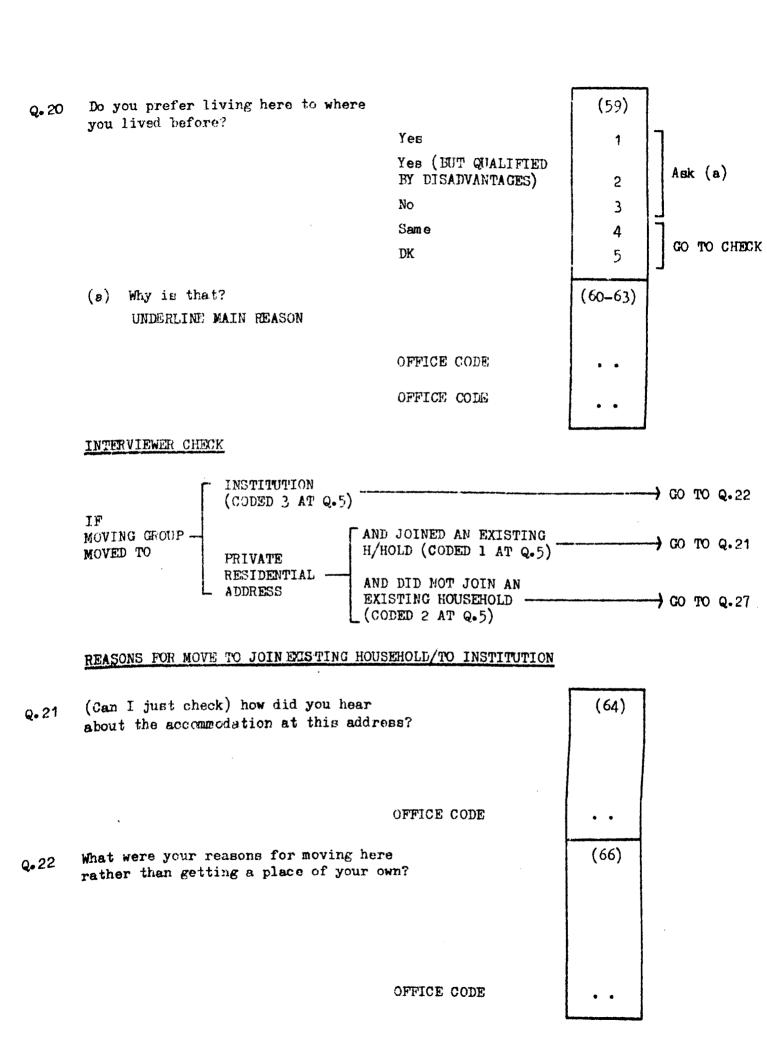
CODE	HOUSEHOLD STRUCTURE
1	One adult aged under 60
2	Small adult household - related
3	Small adult household - unrelated
4	Small Family
5	Large Family
6	Large adult household - all related
7	Large adult household - not all related
8	Older small household
9	One adult aged 60 or over





REASONS	FOR	MOV	ING

	REASONS FOR MOVING			
Q. 18	Now I would like to talk to you about your move from your last address, that is ADDRESS. People move for many different reasons. Can you tell me the reasons why you moved from your last address?		(41)	
	FROEE FULLY. UNDERLINE MAIN REASON	OFFICE CODE	• •	
			(43)	
		OFFICE CODE	• •	
Q.19	At the time you moved from your last address were you the head of that household - by that I mean the person in whose name the accommodation was rented?		(45)	
		Yes	1	See (i)
		No	2	GO 100 8
	(i) INTERVIEWER (DO NOT ASK) IS HEAD OF MOVING GROUP		(46)	
	ALSO HEAD OF CURRENT HOUSEHOLD?	Yes	1	٦ .
	·	No	2	GO 70 0
erlan irlametik sekilmerk				
	FOR OFFICE USE ONLY: PAST ACCOMMODATION		(47–58)	
	NO. OF PERSONS IN		•	
	HH STRUCTURE CODE		•	
	BATH/SHOWER CODE			
	INSIDE W.C. CODE			
	SELF CONTAINMENT	CODE		
	FURN/UNFURNISHED	CODE		
	RESIDENT LANDLORD			
	RENT PER WEEK COD	E £	• • • •	p



Q• 23	May I just check, before you moved here had you tried to find somewhere else to live, that is, to rent or to buy a place for yourself? Yes	(68) 1	
	No	2	
ଢ୍• 24	Was that to rent or to buy? FROSE FULLY. CODE MOST SERIOUS ATTEMPT	(69)	
	To rent private: unfurnished	1	
	To rent private: furnished	2	
	To rent from the Council	3	
	To rent from Housing Association	4	
	To buy own place	5	

ACTION TAKEN	APPL YES	IED? NO	
Asked Estate Agents about a house/flat to rent?	1	2	(70-79)
Answered advertisements about a house/flat to rent?	1	2	
Cone to look around houses/flats to rent privately?	1	2	
Put your name on the Council Waiting List?	1	2	<u> </u>
Been saving up to buy?	1	2	į
Opened up a Building Society account?	1	2	
Cone to look around houses/flats to buy?	1	2	
Made offers to buy houses/flats?	1	2	
Done anything else? (SPECIFY)	1	2	
NO ACTION TAKEN (RING 2)		2	

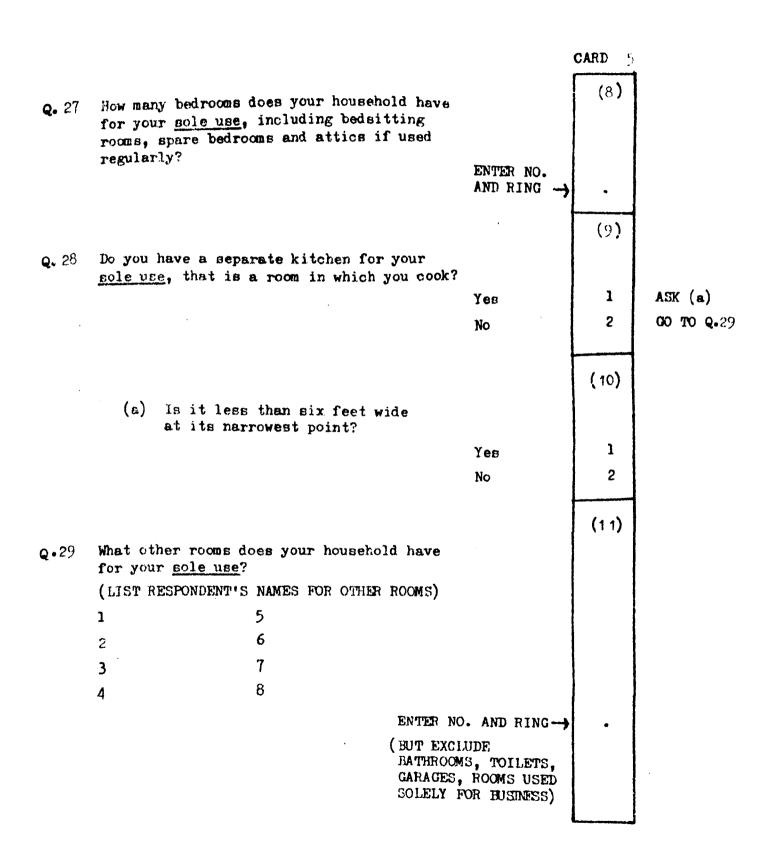
Q.26 Why did you not get a place for yourself in the end?

CARD 5 DUP:1-4 COL:5-5 (6)

OFFICE CODE 3.9 OT OO.

NOW GO TO Q.78

MOVERS WHO DID NOT JOIN EXISTING HOUSEHOLD/ MOVE TO INSTITUTION PRESENT ACCOMMODATION: ASK HOH



•			r	7	ļ
Q. 30	May I ju	ist check, do you share any : address with members of oth	roome er	(12)	
	househol	lds?	Yes	1	1 CP (-)
			No	2	ASK (a)
					W 10 4
)		(13)	}
	(a)	Which rooms do you share?			
		(LIST RESPONDENT'S NAMES FOR SHARED ROOMS)			
		1			
		2			
		3		1	,
		4			
			ENTER NO. AND RING		
		(BUT EXCLUDE BATHROOM KITCHENS LESS THAN 6 USED SOLELY FOR BUSIN	FT. WIDE AND ROOMS		
				(14)	
Q.31	May I c	heck, when moving between th	ne		
	parts o	f your accommodation, do you use a hall, stairs, passage	•		
	or land	ling that is used by another			
	househo		Yes	1	A57 (a)
			No	2	ASK (a)
		·	140	_ ~	4 07 00
				(15)	
	(a)	Do you have to do this		''''	
	(0)	to get to the bathroom			
		or toilet?	Yes	1	
			No	2	

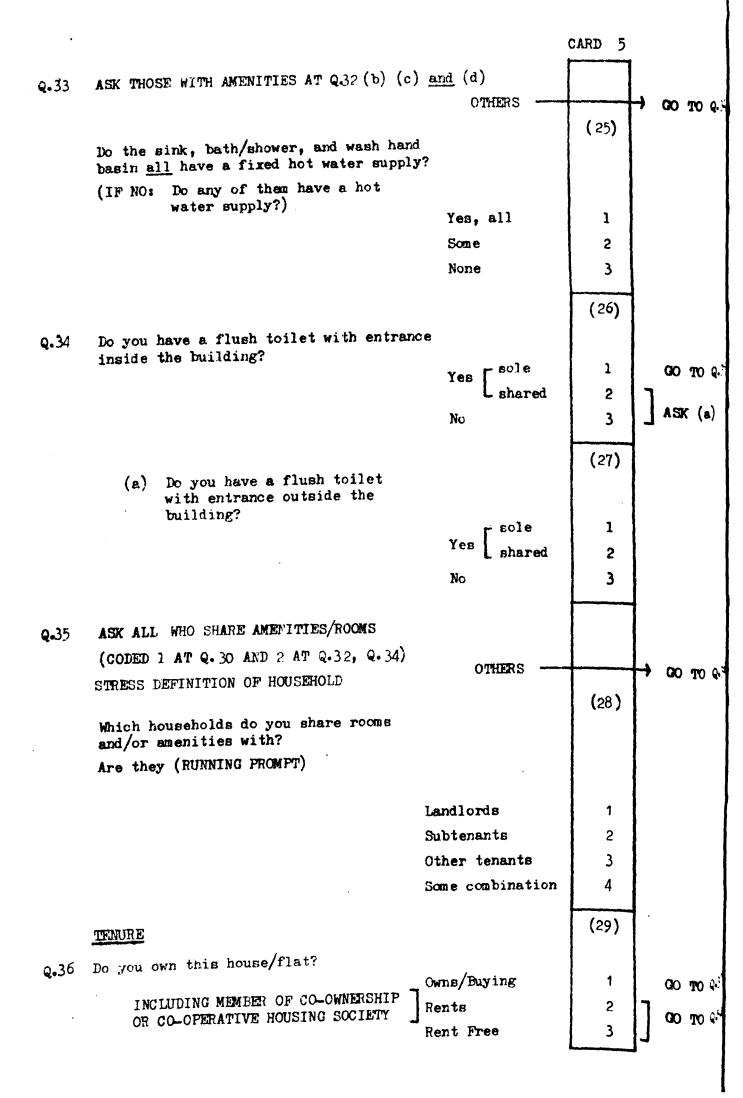
				(16)	
	(b)	Do you have to do this to move between the other rooms in your accommodation?			
		2.5	Yes	1	
			No	2	
					1
		•		(17)	
	(0)	How many other households use the hall, stairs, passage or landing that you use to move between any of your rooms or amenities?			
			ENTER NO. AND RING	.	1
			•		j

INTERVIEWER:

Q.32 and Q.34 WHERE APPLICABLE ASK:

Do you share it with another household?

Q. 32	(a) Do you have a cooker, or		(18)	
	stove with an oven?	rsole	1	۱ -
		Yes Lahared	2	ASK (i)
,		No	3	00 TO (b)
	(i) Where is it?		(19)	
	• •	Kitchen	1	
		Bedrocm	2	
		Living Room	3	
		Hallway	4	
		Other	5	
	(b) A plumbed in kitchen sink?		(20)	
		Foole	1	
		Yes shared	2	
		No	3	
	(c) A fixed bath or shower?		(21)	
		Yes sole	1 2] ASK (i)
		No	3	CO TO (d)
	(i) Is it in a separate bathroom?		(22)	,
	50 0.72 0 0a .	Yes	1	
		No	2	
	(d) Apart from the sink, is there a fixed wash hand basin?		(23)	
		Yes [sole	1	ASK (i)
		Lahared	2	7
		No	3	GO TO Q. 33
	<pre>(i) Are there any wash hand basins in your bedroom(s)? (How many?)</pre>		(24)	
		ENTER NO	•	



BUYERS - PREFERENCES

Q•37	What things were you particularly looking for when deciding on the house/flat you wanted to buy? PROBE FULLY		(30-35)	
		OFFICE CODE	• •	
Q. 38	Did you look at houses in any other areas, apart from this one?	Yes No	(36) 1 2	Ask (a) Ask (b)
	(a) Why did you decide against other areas?		(37)	
	NOW GO TO Q.39 (b) Why did you want to choose a house in this particular area?	OFFICE CODE	(39)	
		OFFICE CODE	• •	

Q.39	How long did it take you to find this house(flat) from the time you started locking for one seriously?	(41)	
	ENTER TIME IN MONTHS	• •	
Q.40	About how many others did you look over - I mean actually go into and look round - before deciding on this one?	(43)	
	ring 1 for no others ————	1	GO TO Q.4'
	OR ENTER NUMBER	• •	Ask (a)
	(a) What was it that made you decide against the other houses(flats)?	(46)	
	OFFICE CODE	• •	
	(b) (Can I just check) did you have difficulty in getting a mortgage or loan to buy any of the others?	(48)	
	Yes	1	Asak (c)
	. No	2	00 TO Q.41
	(c) What difficulty did you have in getting a mortgage or loan?	(49)	
	OFFICE CODE	• •	·

Q.41 So to sum up, what was the most important reason for choosing this particular house (flat)?

(51)

OFFICE CODE

Q.42 Have you installed any of the items listed on the card in this house since you acquired it?

HAND CARD A

	I TEM		INSTALLED?		100/		NEEDED?	
		I IEM	YES	ио	FIRST	ADD/ REPL.	YES	NO
(53-55)	1.	Fixed bath/shower	1	2	1	2	1	2
(56-58)	2•	Fixed kitchen sink	1	2	1	2	1	2
(59-61)		Fixed washhand basin	1	2	1	2	1	2
(62-64)	4.	Inside flush toilet	1	2	1	2	1	2
(65-67)	5.	Hot water supply	1	2	1	2	1	2
(68-69)	6.	Built new extension for kitchen/bathroom	1 .	2			1	2
(70-72)	7•	Converted attic/loft into a room	1	2			1	2

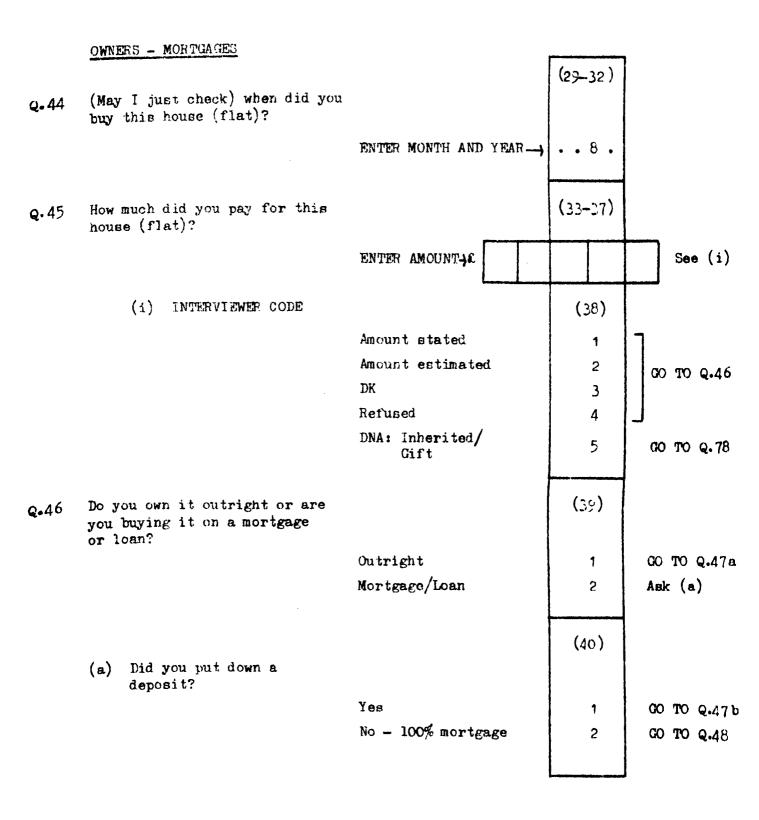
FOR EACH INSTALLATION 1-5 RUNG 1 (YES) ASK (a) AND RING CODE

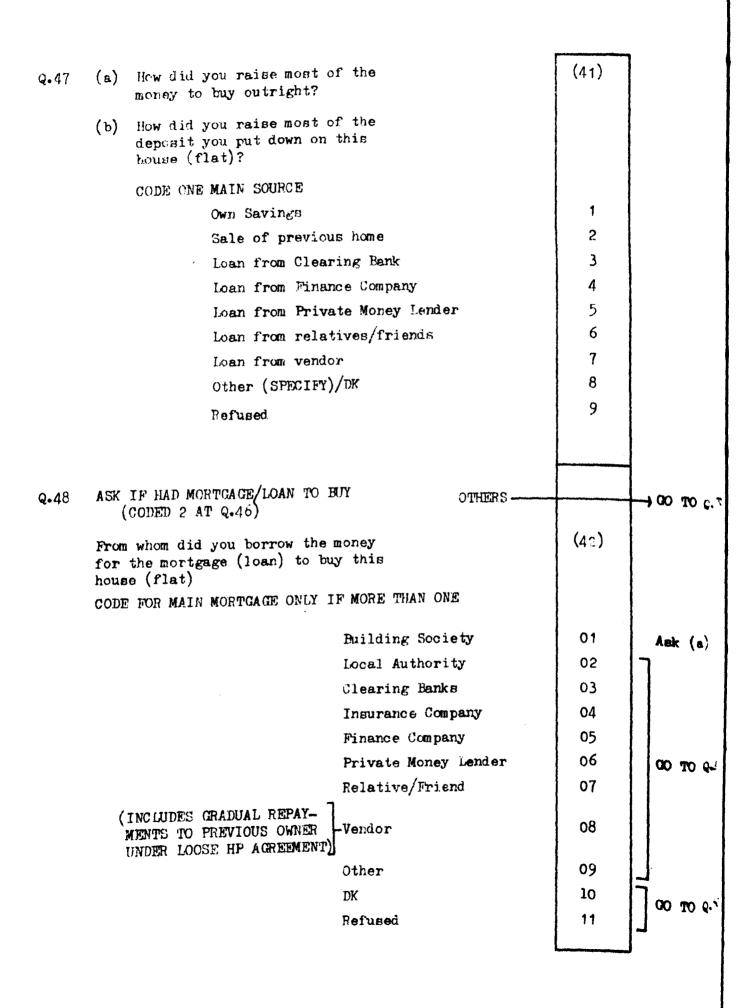
1-7 RUNG 2 (NO) ASK (b) AND RING CODE

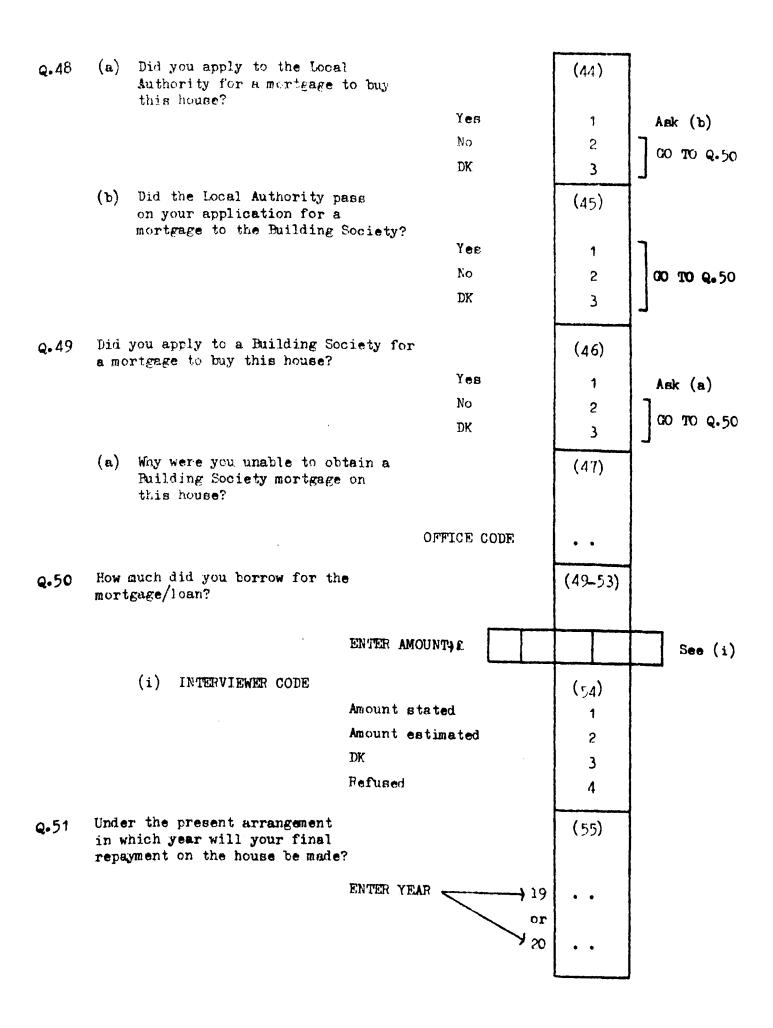
- (a) Was this a replacement of an existing (ITEM), an additional one, or the first one at this house?
- (b) Is the installation of (ITEM) needed?

NOW CO TO Q.42(c)

6;•42(c)	Have you carried out any major repairs to this address since you bought it? INTERVIEWER USE PROMPT CARD (i) What repairs have been done?	Yes No/DK	CARD 6 DUP: 1-4 COL:5=6 (6) 1 2	ASK (i) ASK (ii)
Q•43	(ii) Do any major repairs need doing? (SPECIFY) ASK IF IMPROVEMENTS/REPAIRS DONE OR NEEDED (CODED Yes AT Q.42 or 42(c))	Yes No DK OFFICE CODE	. (16–25) 1 2 3 .	SPECIFY GO TO Q.43
(a)	Did you buy this house (flat) with the intention of improving it? Why did you buy this house (flat) instead of one which did not need improvements or repairs?	Yes No	(26) 1 2 (27)	ASK (a)
		OFFICE CODE	• •	·







Q• 52	How much was your last instalm your mortgage (loan), includin endowment insurance premium n to cover the mortgage (loan)?	ng any	(57-60)	
		ENTER AMOUNTY &		See (1
	(i) INTERVIEWER CODE PER	PIOD	(61)	
	(1)	Weekly	1	
		Four Weekly	2	
		Calendar Monthly	3	
		Quarterly	4	
		Annually	5	
	(ii) CODE		(62)	
	•	Amount stated	1	
		Amount estimated	2	
		DK	3	
		Refused	4	
Q•53	When you took out the mortgage were you required as a condition the mortgage/loan to carry out repairs or improvements to this house (flat)?	on of any	(63)	
	By repairs I mean (••)	ļ	
		Yes	1	Ask (a'
		No	2	7
		DK	3] 00 TO "
	(a) What have you been require to do?	d.	(64-73)	
		OFFICE CODE		

RENTERS - PREFERENCES	 	1
Q.54 Were you on the Council Waiting List before you moved here?	(74)	
Yes	1	Ask (a)
No	• 2	GO TO Q.55
(a) How long had you been on the list?	(75)	
less than 1 year	1	
1 year but less than 2 years	2	
2 years but less than 3 years	3	
3 years but less than 4 years	4	
4 years but less than 6 years	5	
6 years or more	6	
DK .	7	
Q.55 Is this house(flat) rented(provided) furnished or unfurnished?	(76)	
Furnished	1	
Unfurnished	2	
Q.56 Who do you rent it from? PROBE FULLY	(77)	
Private landlord in building	1	17
Private landlord not in building	2	00 TO Q.66
Local Authority	3	00 TO Q.57
Housing Association	4	00 TO Q.65
Housing Co-operative/ Co-ownership Housing Society	5	co to Q.69
Employer (non LA)	6]]
Relative	7	GO TO Q.66
University/Póly	. 8	7
Other (SPECIFY)	9	GO TO Q.69

`	LOCAL AUTHORITY TENANTS	
Q•57	Can I just check what is the name of this estate?	(78)
	OFFICE CODE	• •
Q.58	Was this estate your first choice? Yes No Didn't mind which estate	(80) 1 2 3
		CARD 7 DUP:1-4 COL:5=7
Q•59	Which estate was your first choice?	(6)
	OFFICE CODE	• •
Q. 60	Why did you want to move to that estate?	(8)
	OFFICE CODE	• •
Q.61	Why did you accept an offer of a house (flat) on this estate?	(10)
	OFFICE CODE	
	NOW GO TO Q.63	
Q. 62	Why did you want to move to this estate?	(12)
	OFFICE CODE	• •

GO TO Q. GO GO TO Q. G

q. 63	Had you been made offers of accommodation which you refused before you accepted the offer of a house(flat) here?		(14)	
	yne offor a distance, and	Yee		Anti- (a)
		No	1 2	Ask (a)
		2112	-	00 TO Q.64
	(a) What were your reasons for refusing the offer(s)?		(15)	
		OFFICE CODE	• •	
Q.64	Is this the type of accommodation that you wanted?	ı	(17)	
		веY	1	00 TO Q.69
		No	2	Ask (a)
	(a) What type of accommodation did you want?		(18)	
	NOW GO TO Q.69	OFFICE CODE		
Q. 65	At the time you were offered this house(flat) were you on the Housing Association's Waiting List?		(20)	
		Yes	1	co m q.69
		No	2	٦
		DK	3	Ask (a)
	(a) How did you find out about this house(flat)		(21)	·
		OFFICE CODE	• •	

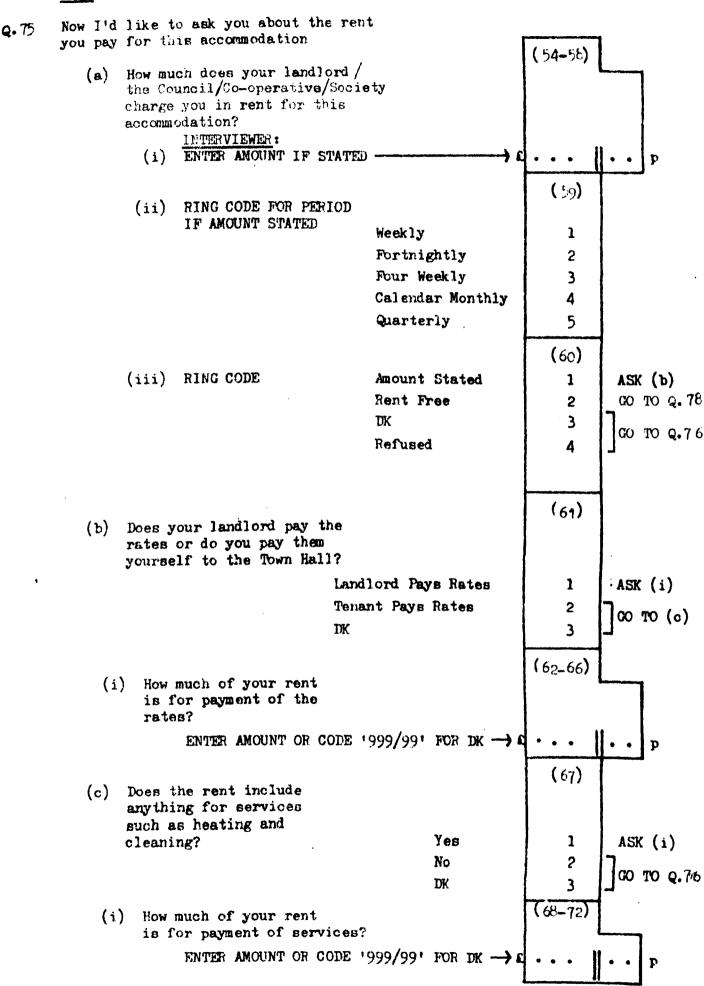
PRIVATE LANDLORD TENANTS

2. 66	At the moment you are renting from a private landlord. When you made your last move would you have preferred, if possible, to move to accommodation rented from the local authority?	(23)	
	Yes	1	7
	No	2	Ask (a)
	DK	3	OO TO Q.6
	(a) Why is that?	(24)	
	OFFICE CODE	• •	
Q.67	Are you on the Council Waiting List now?	(26)	
	Yes	1	
	No	2	
Q. 6 8	Had you been made any offers of accommodation by the Council which you refused before you moved here?	(27)	
	Yes	1	Ask (a)
	No •	2	ן יי
	DK	3	GO TO Q.62
	(a) When was that?	(88)	
	ENTER YEAR OF (LAST) OFFER	• •	
	(b) On what estate was the accommodation?	(30)	
	OFFICE CODE	•	
	(c) What were your reasons for refusing the offer?	(32)	
			·
	OFFICE CODE	•	

ALL TENANTS

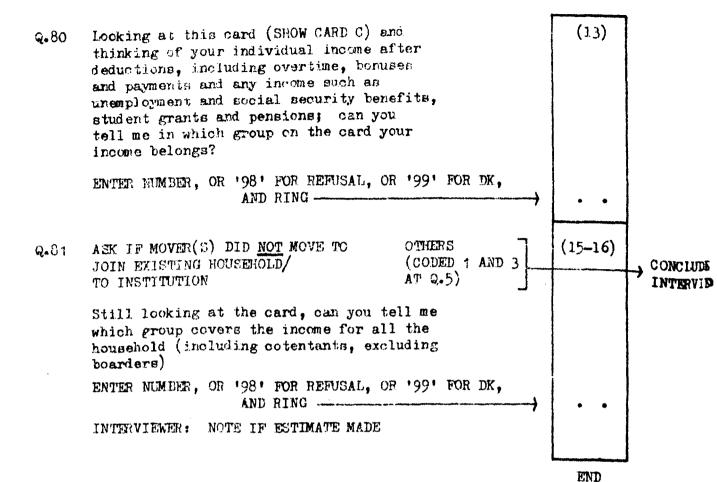
Q. 69	When you made your (last) move would you have preferred to buy a place instead of renting? IF CO-OWNER SAY: By that I mean a place to own for yourself rather than as a co-owner.	Yes No DK	(34) 1 2 3	Ask (a) GO TO Q.70
	(a) What had you done about trying to find somewhere to buy? Had you? INDIVIDUAL PROMP	ьф	(35-40)	
	ACTION	YES	NO	
	 Been saving up (opened B.S. account)? Made enquiries with agents about houses to buy? Looked at particular properties? Made offers for particular properties? Done anything else? (SPECIFY) 	1 1 1 1	2 2 2 2 2	
	6. No action taken (FING 2) ———————————————————————————————————	1 E CODE	2 (41)	
Q. 70	(b) Why did you not buy a place in the end? (Can I just check) what made you decide to rent, rather than buy?	E CODE	(43) •• (45)	
	OFFIC	E CODE		

Q.71	ASK IF RENTS FROM PRIVATE LANDLORD (CODED 1, 2, 6 or 7 AT Q.50) OTHERS	. (47)	
	This may have come up already but I'd like to make some extra notes here. You were living in accommodation rented from a private landlord in 1979. What were your reasons for moving to private rented accommodation again when you moved here?		CO TO C
	OFFICE CODE		
Q. 72	How did you first find out about this house (flat)?	(49)	
	CODE FOR FIRST SOURCE ONLY		
	Enquired at estate agents	1	
	Saw advertisement in paper	2	
	Saw advertisement in University/Poly	3	
	Heard about it from landlord	4	•
	Heard about it from friends/relatives	5	
	Knew previous tenant(s)	6	
	Heard about it from CAB/Housing Aid/ Social Worker	7	
	Heard about it from University/Poly Accommodation Office	8	
	Other (SPECIFY)	9	
Q•73	How long had you seriously been looking for somewhere (else) to rent before you found this house (flat)?	(50)	
	Less than 1 month	1	
	1 month but less than 3 months	2	
	3 months but less than 6 months	3	
	6 months but less than 1 year	4	
	l year or more	5	
Q. 74	Did you encounter any difficulties in finding a suitable place to rent?	(51)	
	Yes	1	Asak (a)
	No .	2	GO 70 G
	(a) What was the main difficulty that you had?	(52)	
	OFFICE CODE	• •	



Q.76	ASK IF DOES NOT RENT FROM LOC OR HOUSING ASSOCIATION	AL AUTHORITY LA/HA		GO TO Q.77
	Is your rent a Fair Rent regithe Rent Officer or the Rent or have you and your landlord your rent privately?	Tribunal	(73)	
		Fair Rent Registered	1	
		Rent Privately Agreed	2	
		DK but thinks Fair Rent Registered before became tenant	3	GO TO Q.78
		Rent Free	1	
		Does not apply: LA/Hsg.Ass. tenant	5	
		DK	6]]
Q.77	Do you have any "Rent Free" w		(74)	
		Yes No	1 2	Ask (a)
		VO	2	00 TO Q.78
	(a) How many weeks are Rent Free?		(75)	
		OFFICE CODE		
	•			

				P-	_
	TO A	ALL - OWNERS AND RENTE	RS		
	** 4 477	a dina p		CARD 8	
	HAN	O CARD B		COL:5=8	
				(0)	
Q.78	Thir	king about your accommod	iation here	(6)	
	the	card best describes you	r feelings		
	roda	t your present accommode			co ro q.79
			Very satisfied	1	1 00 10 Q.19
			Fairly satisfied	2	Aak (a)
			Neither satisfied nor dissatisfied	3	
			A little dissatis- fied	4	7 (2)
			Very dissatisfied	5	Ask (b)
			•		_
	(a)	What are the reasons wheyou are not completely	\mathbf{y}	(7-10)	
		satisfied?			
	/ - 				
	(b)	What are the reasons when you are dissatisfied?	y.		
		INTERVIEWER UNDERLINE N	MAIN REASON		
			OFFICE CODE		
Q. 79	May	I ask in which country ;	you were born?	(11)	
	Inte	RVIEWER CODE DIRECTLY	British Isles	1	
			Rest of Europe	2	
			Caribbean	3	
		·	India/Pakistan/Bangladesh	4	
			Middle East	5	
			Other (Specify)	6	
			Refused	7	
				(12)	
			f c	1	
			INTERVIEWER CODE - W	2	
			LN	3	
				L	i .



STRICTLY CONFIDENTIAL

SHEFFIELD CENTRE FOR ENVIRONMENTAL RESEARCH 299 Western Bank, Sheffield S10 2UD. (0742) 760607

QUESTIONNAIRE FOR COMPLETION BY HOUSEHOLDS INTERVIEWED IN 1979 WHO HAVE MOVED TO A NEW ADDRESS

PLEASE READ THE FOLLOWING NOTES BEFORE COMPLETING THE QUESTIONNAIRE

- We should be grateful if the questionnaire is filled in by the

 Head of your Household, unless you have moved in to live with a household which was already living at your new address when you joined them: in which case you should complete the questionnaire yourself.
- 2. The questionnaire has been printed in several sections, each in a different colour. You will not need to complete every section since some of them will not apply to your particular circumstances. The first section applies to everyone.
- 3. The questionnaire has printed instructions telling you which sections and which questions within each section we would like you to answer. Depending on your particular answer to a question it is not always necessary to answer the next question.
- 4. For some questions (e.g. Q.2) we have provided a list of possible answers. For these questions please select the one answer which applies to you and ring the appropriate number in the column. Next to the number you ring is an instruction telling you what is the next question to answer. For some other questions (e.g. Q.7) we have provided a box for you to fill in the information we have asked for, and either next to or below the box are instructions about the next question to answer. For others (e.g. Q.13) we would like you to write down your answers with as much detail as possible. Below the space provided you will find instructions about the next question to answer.

- 5. We hope you will complete all the questions which apply to you. If, however, you are unable or unwilling to answer any particular question, we are anxious that you should complete the rest of the questions so that we get as full a picture as we can from everyone who has moved since we first interviewed them in 1979.
- 6. If you cannot provide the precise answer to a question, please give us an estimate instead and a note that you have done so. There may be some questions which we have asked you to answer which do not apply to your own circumstances. We have tried to cater in advance for everyone's circumstances, but if you think a question does not apply then please make a note explaining this.
- 7. We need to see how the information we collect from our survey about the reasons why people move, the kind of housing they move to and from, and their reasons for choosing their new home, is related to their different circumstances. This is why in the final section we have asked you to provide us with some information about your household. As with all your answers this information will be treated absolutely confidentially and it will not be possible for anyone to find out anything about individuals or households. The serial number at the top of the questionnaire is needed to check whether questionnaires have been returned so that we can send out reminders and letters of thanks.
- 8. Please use the space provided at the end for any comments you would like to make to make about our questionnaire or any points you would like to make which have not been covered by our questions. When you have completed it please check it through in case you have left out something you would like us to know and return the whole questionnaire to us promptly in the enclosed stamped addressed envelope.

:: :: ::

		Serial Number:		
	FOR ALL: REASONS FOR MOVING			
1	What were your reasons for moving f your last address in Sheffield, tha	rom t is		
	PLEASE WRITE YOUR ANSWER IN THE SPA IF THERE WAS MORE THAN ONE REASON, UNDERLINE THE MOST IMPORTANT ONE	CE BELOW. PLEASE		
	FOR ALL: PRESENT ACCOMMODATION			
.2	Is the address where you live now a residence (that is a house or flat you either own or rent from the Coma landlord) or is it something difflike a hostel or a student's Hall Residence?	which uncil or ferent of		go ma a a()
		A private residence		00 TO Q.2(n)
		Something different (PLEASE EXPLAIN)	2	GO TO Q.3
2(a)	When you moved here did you move i live with a household which was al living here at the time you moved	ready		
	(IF YOU LIVE IN A FLAT OR IN ROOMS WE ARE REFERRING TO ANYONE ALREADY LIVING IN YOUR PARTICULAR FLAT NOT THE OTHER FLATS IN THE BUILDING. IF YOU ARE A LODGER AND DO NOT HAY MEALS WITH YOUR LANDLORD PLEASE	TO		
	ANSWER NO)	Үев	1	CO TO Q.3
		No	2	GO TO Q.4
				ः - ः स् र

FOR THOSE WHO MOVED IN WITH A HOUSEHOLD ALREADY LIVING AT THEIR NEW ADDRESS OR MOVED TO A HOSTEL

Q.3 What were your reasons for moving here <u>rather</u> than getting a place of your own?

PLEASE WRITE YOUR ANSWER IN THE SPACE PELOW

NOW GO TO Q.3(a)

Q.3(a) Did you try to find somewhere else to live before you moved here, that is, had you tried to rent or to buy a place for yourself?

YOU MAY HAVE ALREADY MENTIONED THIS AT Q.3
BUT PLEASE RING THE NUMBER APPROPRIATE TO YOU AT THIS QUESTION AND CONTINUE

Yes 1 GO TO CO TO CO TO CO

Q.3(b) When you were looking for somewhere else to live, what did you most want to get?

Was it

to rent an unfurnished house or flat
from a private landlord

or to rent a furnished house or flat
from a private landlord

or to rent a house or flat from the Council

or to buy a house or flat
or something else % PLEASE EXPLAIN)

Q.3(c) Why were you unable to get a house, or flat, for yourself in the end?

PLEASE ANSWER IN THE SPACE BELOW

FOR THOSE WHO HAVE MOVED TO A PRIVATE RESIDENCE (OWNED OR RENTED): DETAILS OF PRESENT ACCOMMODATION

Q.4	Is the accommodation occupy ····	you and your household		
		e of a terraced house		1 7
	or the whole	of a semi-detached house	1	2
	or the whole	of a detached house	1	GO TO Q.6
	or the whole	of a bungalow		4
	or a flat in	a building which was built	1	5
		a house which has been cor	nverted	6
		a bedsitter in a house which erted to these	h has	GO TO Q.5
	or a flat ov	er commercial premises		3
	or something	else? (PLEASE EXPLAIN)	9	,]
	living in the house?	· .	Yes No	GO TO Q.6
	How old is the buildi	ng? Was it built		
Q. 6	PLEASE	Before 1919		7
	ESTIMATE IF YOU DO NOT	or Between 1919 and 1944	1	2 CO TO Q.7
	KNOW EXACTLY	or After 1945?		3
Q.7	How many bedrooms do for your sole use, in rooms, spare bedrooms regularly?	es your household have neluding bedsitting s and attics if used	,	
		PLEASE ENTER NUMBER IN TH	Е вох ———	AND CO TO Q.7(a
		,		

Q.7(a) Do you have a separate kitchen for your sole use, that is, a room in which you cook?

> Yes No

GO TO

Q.7(b) How many other rooms does your household have for your sole use? EXCLUDING BATHROOMS, TOILETS, GARAGES AND ROOMS USED SOLELY FOR BUSINESS

PLEASE ENTER NUMBER IN THE BOX.

AND GO TO

Q.8 Would you please ring the appropriate number in the box below to indicate whether or not your household has use of each of the amenities listed in the left hand side of the box.

> By sole use we mean for the sole use of your By shared use we mean you share it with another household living in the building.

Amenity	Yes Sole Use	Yes Shared Use	No
1. A cooker or stove with an oven	1	2	3
2. A plumbed in kitchen sink	1	2	3
3. A fixed bath or shower	1	2	3
4. A fixed wash hand basin	1	2	3
5. Hot water supply to <u>all</u> of 2, 3 and 4 above	1	2	3
6. A flush toilet with entrance inside the building	1	2	3
7. A flush toilet with entrance outside the building	1	2	3

NOW GO TO Q.9

Do you own or rent this house or flat? Q.9

Own or buying it?

Rent or have rent free?

2

GO TO : PLEASE : STRAIG TO Q.15

^{*} PLEASE RING 2 IF YOU ARE A MEMBER OF A CO-OWNERSHIP OR CO-OPERATIVE HOUSING SOCIETY

FOR OWNER OCCUPIERS: REASONS FOR CHOOSING THIS HOUSE (OR FLAT)

Q.10 What things were important to you when deciding on the type of house you wanted to buy? (e.g. age of property, state of repair, number of rooms, whether terraced, semi or detached, etc.)

NOW GO TO Q.10(a)

Q.10(a) What was important to you when deciding on the neighbourhood where you wanted to buy a house?

NOW GO TO Q.10(b)

Q.10(b)Did you look at houses in neighbourhoods other than the one where you live now?

Yes 1 GO TO Q.10(c)
No 2 GO TO Q.11

Q.10(c) Why did you decide against these other neighbourhoods?

NOW GO TO Q.11

Q•11	How long did it take you to find this house, or flat, from the time you started seriously looking for a house to buy? PLEASE ENTER TIME TAKEN IN THE		·· yrs ···mths	AND GO T
Q•12	Did you look at any other houses by actual going into them and looking around before you decided to buy the one you live in not	-		
		Yes	1	GO TO
		Ņо	2	GO TO
Q•12(a	a) What was it that made you decide against buying the other houses? (If you had any problems in getting a mortgage or loan to buy any of these, please also describe the difficulties you had.)			•
		/		
				r
	NOW GO TO Q.13			
Q•13	To sum up, what was the most important	er en en		

reason for choosing this particular house or flat?

- Q.14 We would like to know whether you have made any improvements to your house since you acquired it.
 - (a) Please put a tick in Column (a) for <u>each</u> of the items listed in the box below to indicate if you <u>have</u> installed it.
 - (b) For each item you have installed please put a tick in Column (b) to indicate if this was to install for the first time an item the house did not already have or to install it as a replacement or addition.
 - (c) For each item you have not installed please put a tick in Column (c) if it needs installing.

	(a)		(b)	(c)
ITEM	INSTALLED	FIRST	REPLACED/ ADDITION	NEEDS DOING
1. A fixed bath or shower				
2. A fixed kitchen sink				
3. A fixed wash-hand basin				
4. A hot water supply to items 1, 2 and 3				
5. An inside flush toilet				
6. A new extension for kitchen or bathroom		<u></u>		
7. The conversion of an attic or loft into a room				

NOW GO TO Q. 15

Q.15 We would also like to know if you have carried out any major repairs to your house since you acquired it.

Please would you make a note below of any major repairs that you have carried out, or any that need doing. (It would help us if you could be as specific as possible.)

(a) Major repairs carried out

(b) Major repairs that need doing

Q.16	PLEASE ANSWER THIS QUESTION IF YOU HAVE DONE IMPROVEMENTS OR REPAIRS OR IF EITHER ARE NEEDED. IF NOT, PLEASE GO TO Q.17	•		
	Did you buy this house with the intention of improving it?			
		Yes No	1 2]] co To
Q.16(a)	What were your reasons for buying this house instead of one which did not need improvements or repairs?			
	NOW GO TO Q.17	-		
	FOR OWNER OCCUPIERS: MORTGAGES			
	We are interested in the prices people buying hou for the first time have paid and the kind of mort they have. The following questions are concerne with these issues. As with all the information give us this will of course remain absolutely con	tgage ed you	ial.	
Q•17	When did you buy this house (or flat)? PLEASE ENTER MONTH AND THE YEAR IN THE B	30X —— >		AND GO TO
Q.17(a)	How much did you pay for this house (or flat)?			
	PLEASE ENTER THE PURCHASE PRICE IN THE BO	ох	£.	AND GO TO :
	Do you own it outright or are you buying it on a mortgage or loan?	***************************************		
	Own it outright		1	PLEASE STRAIG
	Have a mortgage/	'loan	2	TO Q.31

Q.18	From whom did you borrow the money for the mortgage/loan to buy this house (flat)? IF YOU HAVE BORROWED FROM MORE THAN ONE SOURCE PLEASE RING THE NUMBER FOR					
	THE MAIN ONE.	Building Society	1	٦		
		Local Authority	2	1		
		Clearing Bank	3			
		Insurance Company	4	CO TO Q.18(a)		
		Finance Company	5			
		Other (PLEASE EXPLAIN)	6	}		
0 18(a)	How much did you borrow for the					
6. 10(,)	mortgage/loan? PLEASE ENTER THE AMOUNT IN	THE BOX		AND GO TO Q.18(b)		
Q.18(b)	What is the term of the mortgage/losis, under the present arrangement or many years are you repaying the mor loan? PLEASE ENTER THE NUMBER OF	tgage/)	AND GO TO Q.18(c)		
Q.18(c)	How much was your last instalment o mortgage/loan, including any endowm insurance premium necessary to cove PLEASE ENTER THE AMOUNT TO AND PERIOD (e.g. MONTH) I	r it? THE NEAREST &	per			
	NOW GO STRAIGHT TO Q.34					

	TO THOSE WHO ARE RENTING THEIR HOUSE OR FLAT: PREFERENCES		
Q.19	Were you on the Council Waiting List before you moved here?		-1
	Yes	1	GO TO Q.13
	No	2	GO STRAIG
Q.19(a	How long had you been on the list? Was it •••••		
	less than 1 year	1	7 7
	1 year but less than 2	2	
	2 years but less than 3	3	GO TO Q.X
	3 years but less than 4	4	10 40.1
	4 years but less than 6	5	
	6 years or more?	6]
Q• 21	Who do you rent it from?		J ⁻
	Is it The Council or a New Town Corporation	1	7 00
	A private landlord who does not live in the	1	GO TO Q. C.
	building	2	
	A private landlord who does live in the building	3	GO TO Q.?
	Your employer *	4	10 10 6.
	A relative	5	ĺ
	A Housing Association	6	
	A Co-operative Housing Society	7	GO TO Q.3"
	A Co-ownership Housing Society	8	
	Some other person or organisation? (PLEASE EXPLAIN)	9	
	(1 544.00 40.40.)		j

^{*} IF YOUR EMPLOYER IS THE COUNCIL: RING 1

FOR COUNCIL TENANTS

PLEASE ANSWER THIS QUESTION AND THE ONES THAT FOLLOW IF YOU ARE A COUNCIL TENANT IN SHEFFIELD.

IF NOT PLEASE GO STRAIGHT TO Q.31.

Q.22 Is the housing estate where you live now the <u>estate</u> where you most wanted to get a Council house or flat?

Yes	1	GO STRAIGHT TO Q.24
No	2	GO TO Q.22(a)
Didn't mind which estate	3	GO STRAIGHT TO Q.25

- Q.22(a) On which housing estate did you most want to get a Council house or flat?
 - (b) Why did you want to get a house or flat on that particular estate?

NOW GO TO Q.23

Q.23 Why did you accept the offer of a house (or flat) on the estate you live in now?

NOW GO STRAIGHT TO Q.25

- Q.24 Why did you want to move to this particular estate rather than any other estate?
- Q.25 Did the Council make you any offers of a house or flat which you refused before you accepted the offer of a house or flat on this estate?

Yes 1 No 2

GO TO Q.25(a)
GO STRAIGHT
TO Q.26

Q.25(a) What were your reasons for refusing the offer, or offers, of other houses or flats?

NOW GO TO Q.26

Q.26 Is your present house, or flat, the accommodation that you wanted when you moved? For example, have you got the type of accommodation (house, flat or bungalow, etc.) that you wanted and have you got the number and size and rooms that you wanted?

Yes 1
Did not have a preference No 3 CO TO Q.3

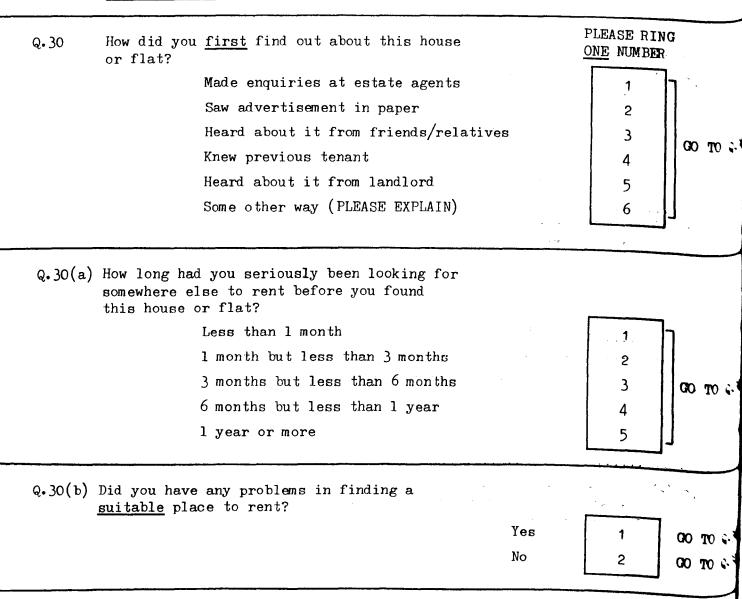
Q.26(a) What type of accommodation did you want?

NOW GO STRAIGHT TO Q.31

	TO TENANTS OF PRIVATE LANDLORDS (INCLUDING	LANDLORDS WHO AR	E EMPLOYE	RS/RELATIVES)
Q.27	At the moment you are renting from a private landlord. When you made your last move would you have preferred, if possible, to move to a Council house or flat?			
		Yes	1	GO TO Q.27(a)
		No	2	GO TO Q.27(b)
		No preference/ Don't know	3	GO TO Q.28
Q. 27(a)	Why would you have preferred a Council house or flat?			
·	NOW GO TO Q.28			
Q. 27(b)	Why did you not want to move to a Council house or flat?			
	<u>NOW GO TO Q.28</u>			
Q. 28	Are you on the Council Waiting List now?	Yes	1 2	GO TO Q.28(a)
Q. 28(a)	Had you been made any offers of a Council house or flat which you refused before you moved here?			
		Yes	1	GO TO Q.28(b)
		No	2	GO TO Q.29
Q. 28(b)	What were your reasons for refusing the offer or offers of accommodation?			
	NOW GO TO Q.29			

Q.29 You were living in accommodation rented from a private landlord in 1979. What were your reasons for moving to private rented accommodation again when you moved here? (YOU MAY HAVE MENTIONED THE REASONS ELSEWHERE IN THE QUESTIONNAIRE FUT, IF SO, WE WOULD BE GRATEFUL IF YOU WOULD MAKE SOME EXTRA NOTES HERE.)

NOW GO TO Q.30



 $Q_{\bullet}30(c)$ What was the main problem that you had?

TO ALL TENANTS

when you made your last move would you have preferred to buy instead of continuing to rent? (If you are a co-owner we would like to know if you would have preferred to buy a place for yourself rather than as a co-owner.)

:		ì
Yes	1	GO TO Q.31(a)
No	2]
No preference/ Can't say	3	GO TO Q.32

PLEASE RING

ONE OR MORE

4.31(a) Had you taken any of the steps listed below in order to find somewhere to buy? Had you

PLEASE RING APPROPRIATE NUMBERS FOR ANY OF THE STEPS TAKEN:

Been saving up for a deposit?

Opened a Building Society Account?

Made enquiries with agents about houses to buy?

Gone into and looked around properties?

Made offers to buy particular properties?

Had you done something else?

(PLEASE EXPLAIN)

or had you taken none of these steps?

Q.31(b) What were the reasons why you did not buy somewhere in the end?

PLEASE UNDERLINE THE MAIN REASON

NOW GO TO Q.33

what were your reasons for deciding to rent, rather than buy? (IF YOU ARE A CO-OWNER, PLEASE EXPLAIN WHY YOU DECIDED ON CO-OWNERSHIP.)

TO ALL TENANTS: RENTS

We would like to know the rents that people in different circumstances are charged for the accommodation they have. As with all the information that you give us, this will of course remain absolutely confidential.

Q.33 How much does your landlord (or the Council or Housing Association, or Society) charge you in rent for your accommodation?

PLEASE ENTER THE AMOUNT AND PERIOD (e.g. WEFKLY) IN THE BOX

£ - p per

Q.33(a) Does this rent include the rates or do you pay them separately yourself to the Town Hall?

Rent includes rates
Paid separately
Don't know

00 Tr 3

Q. 33(a)

2

1

00 90 %

Q.33(b) How much of your rent is for payment of the rates?

PLEASE ENTER THE AMOUNT IN THE BOX

£ - p

AND OC *

IF YOU DO NOT KNOW THE AMOUNT, WRITE "DON'T KNOW"

Q.33(c) Does the rent include anything for services such as heating and cleaning?

Yes

No

00 TC 4

DK

 $\frac{2}{3}$ $\int \cos \pi v = \frac{1}{3}$

Q.33(d) How much of your rent is for payment of services?

PLEASE ENTER THE AMOUNT IN THE BOX

î – p

AND Q.

IF YOU DO NOT KNOW THE AMOUNT, WRITE "DON'T KNOW"

FOR EVERYONE: ABOUT YOUR HOUSEHOLD

%	where you were living at the end of 1979, did all or just some of the members of your household at that address move with you to this address?							
		Everyone moved, and	all to this address	1	lı			
		Everyone moved, but another address	some moved to	?				
		Only some moved, but moved to this add	-	3	(A) TO Q. 34 (A			
		Only some moved, and moved to this add		1				
%(a)	Did anyone who did as part of your hou address in 1979 mov with you?	sehold at your old						
	With you.		Yen	1	on to g. M()			
			No	2	00 TO Q.34(e			
34(b)	How many other peop	ole joined you?						
3 4 (v)		PLEASE ENTER THE NUM	IBER IN THE POX		AED OD TO Q.M(c)			
у <u>(</u> (c)	IF YOU SAID EARLIED A HOUSEHOLD ALREAD ADDRESS, PLEASE AND IF NOT, PLEASE CO							
	How many people wer	re already living in when you joined them?	,					
		PLEASE ENTER THE NUM	IBER IN THE BOX ———		AND GO TO			
35	How many people are household including	e there in your g yourself?						
		PLEASE ENTER THE NUM	IBER IN THE POX ———		AND GO TO Q. 36			

Q.36 We explained earlier why we would like some details about the members of your household.

For each member of the household would you answer the following questions:

- (a) What is their relationship to the Head of the Household? (e.g. wife, daughter, friend)
- (b) What sex are they?
- (c) What is their age?
- (d) What is their marital status?
- (e) Do they have a paid job now (full or part-time), or are they a student, retired, a housewife or unemployed?
- (f) What is their present (or past) occupation?

Household Member	RELATION- SHIP	SEX	AGE	MARITAL STATUS	PAID JOB OR OTHER?	OCCUPATION
1						
2						
3						
4						
5						
6						

IF THERE ARE MORE THAN SIX PERSONS IN YOUR HOUSEHOLD, PLEASE CONTINUE AT THE BACK

Q.37	When did you (and your household) move from your 1979 address, that is	
	PLEASE ENTER MONTH AND YEAR IN THE BOX————————————————————————————————————	AND CO TO Q.37(a)
Q.37(a)	When did you (and your household) move into this address?	
	PLEASE ENTER MONTH AND YEAR IN THE BOX ———————————————————————————————————	AND GO TO Q.37(b)
Q.37(b)	How long had you lived at the 1979 address? PLEASE ENTER NUMBER OF YEARS AND MONTHS IN THE BOX ———————————————————————————————————	AND GO TO Q. 38
Q. 38	What is your individual income after deductions? Please include in your income overtime bonuses and payments and any income such as unemployment and social security benefits, student grants and pensions. PLEASE ENTER AMOUNT AND PERIOD IN THE BOX —per	AND CO TO Q.38(a)
Q.38(a)	PLEASE SKIP THIS QUESTION AND GO TO Q.39 IF YOU JOINED A HOUSEHOLD WHEN YOU MOVED HERE, OR IF YOU LIVE IN A HOSTEL. What is the income (after deductions) for all members of your household, including overtime bonuses and payments and any income such as unemployment and social security benefits, student grants and pensions? PLEASE ENTER AMOUNT AND PERIOD IN THE BOX	AND GO TO Q•39
Q. 39	Because the letter which came with this questionnaire may have been forwarded to you by someone else, we may not know to which part of Sheffield, or elsewhere in the country you have moved. We want to know how far and to where people have moved. Could you please therefore write in below your address giving the street name, town and county?	

FOR EVERYONE: YOUR FEELINGS ABOUT YOUR ACCOMMODATION

Q.40 Thinking about your accommodation in general which of the following statements best describes your feelings about it?

Are you very satisfied or fairly satisfied or neither satisfied nor dissatisfied or a little dissatisfied or very dissatisfied?

1 00 Tr :
2 3 00 Tr :
4 5 00 Tr :

Q.40(a) What are the reasons why you are not completely satisfied?

NOW GO TO Q.41

Q.40(b) What are the reasons why you are dissatisfied?

NOW GO TO Q.41

ANY COMMENTS?

If you have any other comments which have not been covered by our questionnaire, we shall welcome them. Please write them in the space below.

THANK YOU VERY MUCH FOR HELPING US. PLEASE CHECK THROUGH THE QUESTIONNAIRE IN CASE YOU HAVE MISSED OUT ANYTHING YOU WOULD LIKE US TO KNOW.

EVERYTHING YOU HAVE TOLD US WILL REMAIN ABSOLUTELY CONFIDENTIAL.

YOU SHOULD RETURN THE COMPLETED QUESTIONNAIRE IN THE ENCLOSED STAMPED ADDRESSED ENVELOPE.

SHEFFIELD CENTRE FOR ENVIRONMENTAL RESEARCH
299 Western Bank,
SHEFFIELD Slo 2UD. (0742) 760607

SURVEY OF PRIVATE RENTED HOUSING:

1980-81 INTERVIEWS WITH HOUSEHOLDS MOVING INTO VACANCIES:

INTERVIEW CALL RECORD

Address is:

	(1-13)
Data Type	7
MI SIN	
Card No.	1
Landlord No.	
Address SIN	
1979 Household No.	
1979 A.U. No.	
Area Status Code	
Registered HMO	•
1980/1 Interviewer No.	•

CALL RECORD

No.	Day	Date/ Month	Time
1			
'			
2			
3			
4	!		
1 1			

REASON FOR CALL	(21)
Vacancy Already Identified	1
Vacancy Not Identified	(22)
Call Back Period No.	•

VACANCY IDENTIFIED BY		
YEB	1	(23–31)
LA Waiting List	1	
LA Rating	1	
Student Records	1	
Housing Association	1	
Electoral Register	1	
Landlord Survey	1	
1979 Tenant Survey	1	
1980/1 Movers Survey	1	

CALL OUTCOME	(32)
No. of Calls Made	
	(33–36)
Date of Call Enter Mo and Year	8 .
	(37)
Household Interviewed?	
Yes	1
No	2
RESULT OF SUCCESSFUL CONTACT (RING CODE)	(38)
All 1979 Household Present - No new members at Address	1
All 1979 Household Present - Some new members at Address	2
Some 1979 Household Present - No new members at Address	3
Some 1979 Household Present - Some new members at Address	4
All 1979 Household Moved - New Household Present from Address	5
	(39)
REASON FOR UNSUCCESSFUL CONTACT (RING CODE)	(39)
Address Occupied - No contact after 4 calls	1
Address Occupied - Not effective (deaf/too ill)	2
Address Occupied - On holiday/away	3
Address Unoccupied	4
Address Boarded Up	5
Address Demolished	6
Non-Residential Address	7
Refusal (GIVE REASON)	8
Other reasons (SPECIFY)	9
	(40)
SUCCESS OF INTERVIEW	
Complete	1
Partial	2
Other	3

.

SHEFFIELD CENTRE FOR ENVIRONMENTAL RESEARCH 299 Western Pank SHEFFIELD 510 2UD. (0742) 760607

SURVEY OF PRIVATE RENTED HOUSING:

1980-81 INTERVIEWS WITH HOUSEHOLDS MOVING INTO VACANCIES: HOUSEHOLD INTERVIEW SCHEDULE

				CARD 2	
	Address is:			(1-9)	
			Data Type	8	
			MI SIN		
			Card No.	2	
			Address SIN	• • •	
				(10)	
	INTRODUCE YOURSELF				
	CHANGES TO HOUSEHOLD				
	INTERVIEWER CODE STATUS OF PERSON	N INTERVI	EWED:		
		Head o	of Household	1	
		Housewif	fe (non HOH)	2	
		Othe	er (SPECIFY)	3	
				(11-13)	
Q.1	May I just check, are there any or households living at (ADDRESS) now apart from your own and any relational friends or boarders who live with as part of your household?	W, ives,			
	INTERVIEWER: IF	-NO: RI	NG CODE	1	GO TO Q.2
		-YES: EN	TER NUMBER —		GO TO Q.3
				(14)	
Q. 2	Do you occupy the whole of (ADDRE or are there any vacant or empty accommodation units?	ss)			
		Occupy	whole address	1	GO TO Q.4
		Vacanci	es at address	2	CO TO CHECK

		·		_
Q•3	Are there any vacant or empty accommodation units within (ADDRES	ຮ)	(15)	
	at the moment?	Yes	1	GO TO CHECK
		No	2	
		, 110	2	GO TO Q.4
	INTERVIEWER CHECK:			
	ESTABLISH LOCATION OF EMPTY UNITS			
				<u> </u>
Q• <i>1</i> !	(Just thinking about your own hous Were all, just some, or none of the members of your household who live permanently today also living here the end of 1979?	e here	(16)	
	EXCLUDE ANY NEW BOARDERS, AND CHIL	TIO TIN		
	BORN SINCE 1979	THE CIA		
	,,,,	All lived here then	1	7
		Only some lived here	.2	GO TO Q.5
		None lived here then	3	GO TO Q.9
				00 10 Q.9
Q•5	Have any members of the household who were living at this address at the end of 1979 moved away since then to live somewhere else permanently?		(17)	
	EXCLUDE BOARDERS, CHILDREN (UNMARP IN 1979)	IED		
	EXCLUDE (BE SYMPATHETIC) DEATHS			
		Yes	1	GO TO Q.6
		No	2	3
			ے	00 TO Q.7
			(10)	
Q•6	As part of our study we would also like to talk to people who have moved to another address since our first survey about their new accommodation. Can you tell me which members of your household		(18)	
	have moved since 1979?	T. O		
		Information Civen	1	See (i)
	INTERVIEWER CODE	Refused	2	7
	L	DK	3	GO TO Q.7

Q.6(i) OBTAIN NAMES, AND ASK IF THEY HAVE A FORWARDING ADDRESS TO WHICH WE CAN WRITE

(19-23) (24-28)

	NAME	NEW ADDRESS		1979 PERSON NO.	1	RESS LABLE No	
	1		O F	•	1	2	
	2		F	•	1	2	
	3		G E	•	1	5	
	4		υ	•	1	2	
	5		SE	•	1	2	
Q. 7	your house (fla private landlor finding out whe taken place to preperty. May rent this accom	tiewer called here in 19 t) was rented from a d. We are interested ther any changes have the ownership of rented I just check, do you modation from a private OBE FULLY Yes, same priv Yes, different No, now rent No, now rent (SPECIFY) No, now belong	in it still vate LL t private from LA from Hsg. from othe	Assn. r	(;	29) 1 2 3 4 5 6	SEE CHECK GO TO Q.48

INTERVIEWER CHECK:

IF ALL PRESENT HH RESIDENT AT END OF 1979
(CODED 1 AT Q.5)
CONCLUDE INTERVIEW

IF ONLY SOME PRESENT HH RESIDENT AT END OF 1979
(CODED 2 AT Q.5)
CO TO Q.8

Q.8 How many members of this household did not live at this address at the end of 1979?

(30-31)

ENTER NUMBER -

INTERVIEWER:

- (i) ASK Q.9
- (ii) ASK Q.10-Q.13 ONLY, FOR ALL MEMBERS OF THE HOUSEHOLD RESIDENT AT ADDRESS IN DECEMBER 1979
- (111) ASK Q.10-Q.22 FOR MEMBERS OF HOUSEHOLD WHO MOVED TO ADDRESS SINCE DECEMBER 1979
- (iv) COMPLETE HOUSEHOLD STRUCTURE CODE (Q.23)
- (v) ASK Q.24-Q.26 OF THE MOVING GROUP(S)
 FORMED BY MEMBERS OF HOUSEHOLD WHO MOVED TO
 ADDRESS SINCE DECEMBER 1979

HOUSEHOLD COMPOSITION

I'd like now to ask you about the people who live here as permanent members of your household.

I stress again that everything you tell me will be treated confidentially.

treated confidentially.

CARD 2

(33-34)

Q.9 Firstly, how many people are there in your household, including yourself?

INTERVIEWER: COMPLETE Q.10-22 FOR EVERY HOUSEHOLD MEMBER AS OVERLEAF

PERSON NO.	Q. 10 NAME?	Q.11 RELNSHIP T HOH? C	ODE	Q.12 SEX? F M	Q.13 AGE?	Q14 MARITAL STATU Si M D W S
3) 1		NOH	01	1 2		1 2 3 4 5
2) .	1			1 2		1 2 3 4 5
5)				1 2		1 2 3 4 5
CARD 3	DUP: 1-4 COL:5	= 3				
			••	1 2		1 2 3 4 5
) •				1 2		1 2 3 4 5
) .			••	1 2		1 2 3 4 5
) .			••	1 2		1 2 3 4 5
)			<u></u>	1 2	<u> </u>	1 2 3 4 5
CARD 4	DUP: 1-4 COL:5	=4				1
) •			••	1 2	• •	1 2 3 4 5
					4	
Q.18 PERSON	Q.19 Where did immediate:	y before m		TO ALIOT Q.21	Where do	id (PERSON) live

CARD 4	Q.18 PERSON NO.	Q.19 Where did (PERSON) immediately before	live moving OFFICE	PAST	Q-21 Where did (PERSON) one year ago?	
COL 5=4	NO.	here? (ENTER ADDRESS)	CODE	MOVING GROUP NO.	(ENTER "HERE"/ "Q.19"/ ADDRESS	CODE
(25-30)	•		•	•		
´31 – 36)	•		•	•		
17-42)	•		•	•		
3–48)	•		•	•		
9-54)	•		•	•		
5-60)	•		•	•		•
(61–66)	•		•	•		
(67-72)	•		•	•		
(73-78)	•		•	•		•

CODE	RELATIONSHIP TO HOH
02 03 04 05 06 07 08 09 10 11 12 13	Partner/Spouse Son/Daughter Son/Daughter-In-Law Father/Mother Father/Mother-In-Law Brother/Sister Grandson/Granddaughter Other Relation Boarder Cotenant Other unrelated Not ascertained

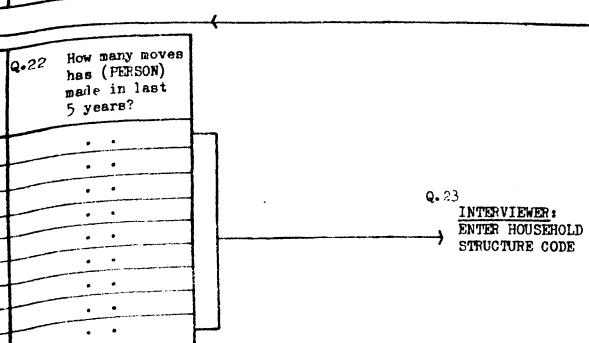
CODE	HOUSEHOLD STRUCTURE
1	One adult aged under 60
2	Small adult household - related
3	Small adult household - unrelated
4	Small Family
5	Large Family
6	Large adult household - all related
7	Large adult household - not all related
8	Older small household
9	One adult aged 60 or over

CARD 5

DUP: 1-4 COL: 5=5

(10)

	DA	TT	JOB.	rson) now?			A	Q16 OCCUPATIONS JOB DESCRIPTION	· /TI	TLE	Q.17 Who	
FT	PT	HW	C	TE	U	S	R			CODE	to this	address? YEAR
<u> </u>	2	3	4	5	6	7	8					8 .
<u></u> -	2	3	4	5	6	7	8			•		8.
<u>-</u>	2	3	4	5	6	7	8					8.
سن									-			
1	2	3	4	5	6	7	8					8 .
-	2	3	4	5	6	7	8					8.
疒	2	3	4	5	6	7	8					8.
<u></u>	2	3	4	5	6	7	8					8 .
÷	2	3	4	5	6	7	8				1	8 .
	-2	3	4	5	6	7	8			•		8.



CARD 5 PAST MOVING CROUP

3

2

(11-14) (15-18) (19-22) (23-19)

ì

ASK HEAD OF EACH MOVING GROUP

Q. 24 Now I'd like to talk about your last address, that is the address you lived at immediately before moving here. People move for different reasons, can you tell me the reasons why you moved from your last address?

UNDERLINE MAIN REASON

(27-	•	•
-28)	٠	-141
(29	•	•
- 30)	•)—1.6V
(31-	•	•
32)	•	•
(33-	•	•
-34)	•	-20,

Q• 25	Which of the following descriptions of housing tenure applied to you at your last address? Did you	! ;
	(RUNNING PROMPT) Rent from the Council	01
	Rent unfurn. from private LL	02
	Rent furnished from private LL	03
	Rent from H.Assn./Charit.Trust	04
	Rent a University/Poly Flat	05
	Rent from your employer	06
	Own your own home	07
	Live at your parents! home	08
	Live in instit./sheltered hostel	09
	Live with another household	10
	Board with another household	11
	Live in Univ. / Poly Hall Residence	12
	ENTER CODE THAT APPLIES FOR EACH MOVING GROUP AND RING	\rightarrow

		,					
			1	2	3	4	
Q.26	your last you head By that ! in whose	ime you moved from t address, were of that household? I mean the person name the accommoda— owned or rented?	(35)	(36)	(37)	(38)	
		Yes	1	1	1	1	
		No	2	2	2	2	
	INTERVIE	MEL CHECK		•			
		COME OF PRESENT HH RE (CODED 2 AT Q.) CONCLUDE INTERVIE OF PRESENT HH RESIDEN (CODED 3 AT Q.) SEE (i)	W				
		NOT ASK) WAS CURR LAST ADDRESS (CODED	ENT HoH A	LSO HoH AT Q.26)		(39)	
					Yes	1	00 TO Q.27
					No	2	GO TO Q.33
	LAST ADDI	ESS: ASK HOH				(40)	
Q. 27	in your h	st check, how many penousehold at your lastime you moved here?		1			
	INCLUDE A	Anyone who did not mo Address	VE TO	ENTER NUM	MBER	• •	
Q. 28	How many	rooms were there in ; ation?	your last			(42)	
	INCLUDE:	BEDROOMS, KITCHENS 16 FT. WIDE, AND OTH					
	EXCLUDE:	WC, BATHROOMS, GARA USED SOLELY FOR BUS		5			
				ENTER TOO NO. OF RO		• •	

	INTHEVER - Q.29 AND Q.30:			
	PROTE FOR SOLE OR SHARED USE			
			(44)	
Q. 29	Did you have a fixed bath or shower?			
		Yes Sole	1	
		Shared	2	
		No	3	
			(45)	
Q. 30	Did you have a flush toilet with			
	entrance inside the building?			
		Yes Sole	1	
		L Shared	2	Ask (a)
		No	3	
			(46)	1
	(a) Did you have a flush toilet		(46)	
	with entrance outside the			
	building?	Yes Sole	1	
		Shared	2	
		No	3	
	•			
0.33	•		(47)	
Q.31	When moving between the rooms in your last accommodation (including the			
	bathroom and toilet) did you have to			
	use a hall, stairs, passage or landing			
	that was also used by another household living at that address?			
		Yes	1	
		No	2	
				}
			(48)	ĺ
Q.32	Do you prefer living here to where you lived before?			
	you 11700 001010.	Yes	1	٦ .
		No	2	Aak (a)
		Sam e	3	00 TO :-
			(40)	
	(a) Why is that?		(49)	
	V/			ĺ
		OFFICE CODE		

PRESENT ACCOMMODATION: ASK HOH

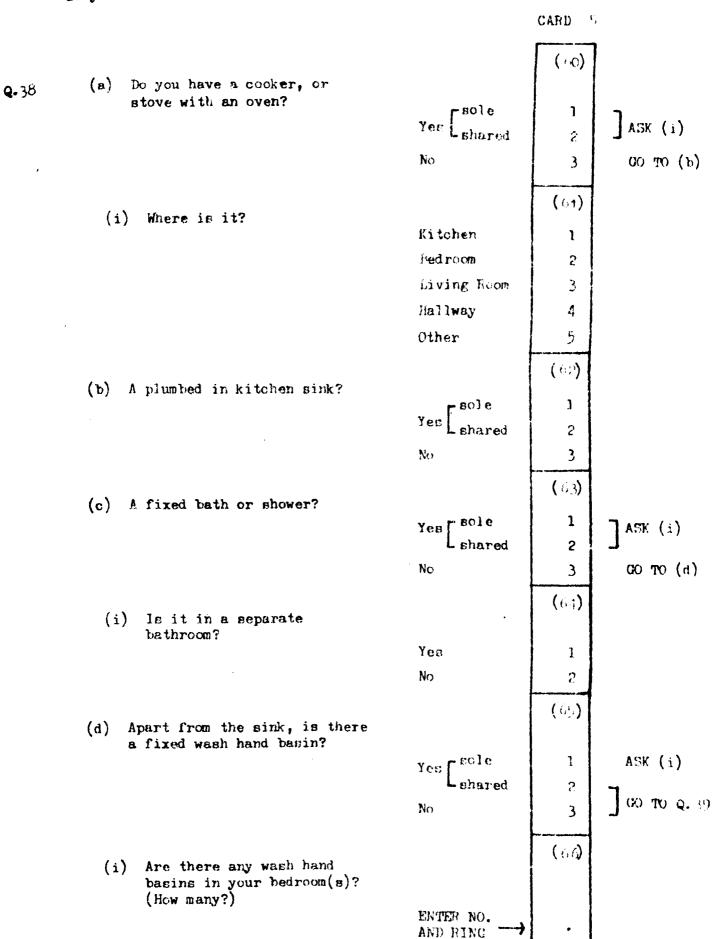
				(CARD 5	
Q. 33	How many bedrooms for your sole use, rooms, spare bedro regularly?	including bedsit	ting		(50)	
	- '			ENTER NO. AND RING	•	
Q. 34	Do you have a sepa sole use, that is	rate kitchen for ; a room in which ye	your ou cook?		(51)	
				Yeв	1	ASK (a)
				No	2	00 TO Q.35
		than six feet wid rowest point?	de		(52)	
				Yes	ı	
				No	2	
		•			(53)	
Q. 35 .	What other rooms d for your sole use?		d have			
	(LIST RESPONDENT'S	NAMES FOR OTHER	ROOMS)			
	1	5				
	2	6		·		
	3	7				
	4	8				
			ENTER NO	. AND RING-	•	
			(BUT EXCLI BATHROOM GARAGES,	-		

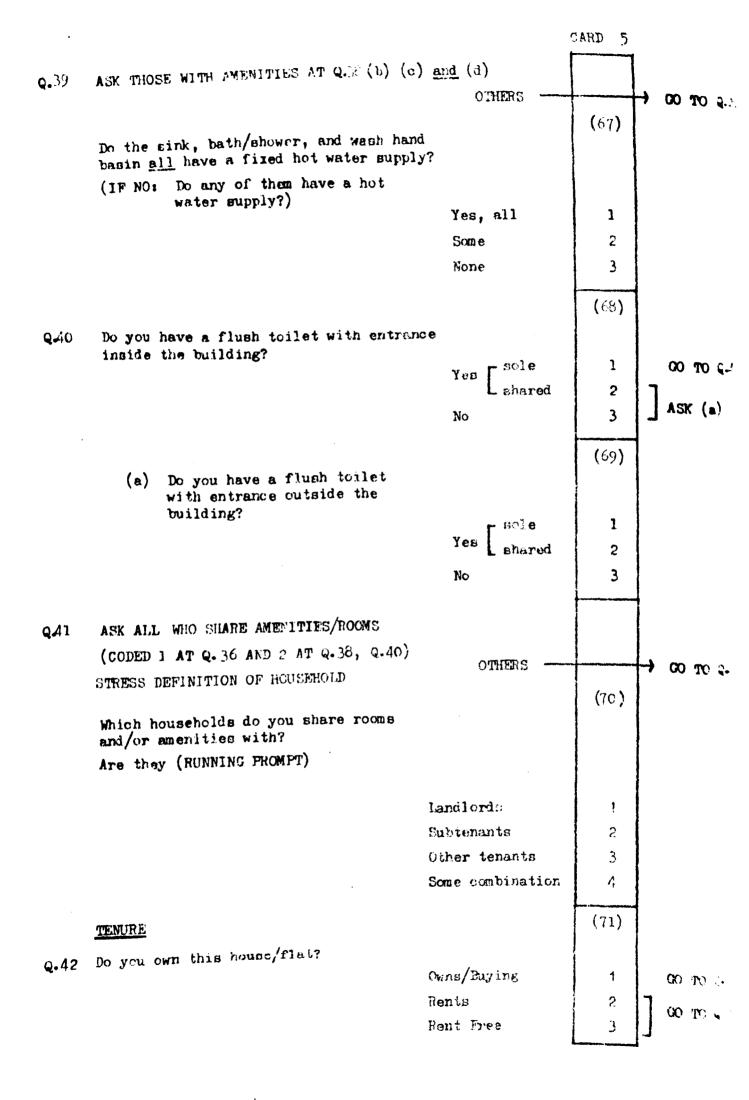
				CARD 5	
Q. 36	at this	just check, do you share any rs address with mombers of othe	PO OM E	(54)	
	househo	old s ?	Yes	1	ASX (*
			No	2	00 ¶ ÷
				(55)	
	(a)	Which rooms do you share?	· · · · · · · · · · · · · · · · · · ·		
		(LIST RESPONDENT'S NAMES FOR SHARED ROOMS)			
		1	ļ		
		2	İ		
		3	į		•
		4	ENTER NO. AND RING		
		(HUT EXCLUDE HATHROOMS KITCHENS LESS THAN 6 F USED SOLELY FOR BUSINE	, TOILETS, T. WIDE AND ROOMS		
		Company of the Compan	•	(56)	
Q. 37	parts o have to or land	theck, when moving between the of the accommodation, do you have a hall, ntairs, passage lier that is used by another		- , , ,	
	Louveho	iii:	Yes	1	ASK (a'
			No	2	00 TO 4
				15.5	
	(a)	Do you have to do this to get to the bathroom		(57)	
		or toilet?	Yes	1	
			No	2	
			İ	(58)	
	(b)	Do you have to do this to move between the other rooms in your accommodation?		()0)	
			Yes	1	
			No	2	
				150	
	/ 1	Now many other households	İ	(59)	
	(c)	How many other households use the hall, stairs, passage or landing that you use to move between any of your rooms or amenities?			
			ENTER NO. AND RING		

INTERVIEWER:

Q.38 and Q.40 WHERE AFFLICABLE ACK:

Do you share it with another household?





RUYERS PREFERENCES

Q.4 3	What things were you particularly look for when deciding on the house (flat) you wanted to buy? PROBE FULLY	ing	(72)	
		OFFICE CODE	• •	
Q.44	Did you look at houses in any other areas, apart from this one?		(78)	
	distinctions *	Yes	1	Ask (a)
		No	2 CARD 6 DUP:1-4 COL:5=6	Ank (t)
	(a) Why did you decide against these other areas?			
	NOW GO TO Q.45	OFFICE CODE	• .	
	(b) Why did you want to choose a house in this particular area?		(10)	
		OFFICE CODE		

Q•45	hous	long did it take you to fi le (flat) from the time you ted looking for one seriou		(14)	
			ENTER TIME IN MONTHS		
Q.46	look and	t how many other houses di- ever - I mean actually go look round - before decidi	into	(16)	
	tnis	one?	RING 1 FOR NO OTHERS	1	00 TO Q.
			OR ENTER NUMBER	• •	ABk (a'
	(a)	What was it that made you decide against the other houses (flats)?		(19)	
			OFFICE CODE		
	(b)	(Can I just check) did you have difficulty in getting a mortgage or loan to buy any of the others?	€	(21)	
			Yes	1	Ask (c)
			No	8	00 TO 40
	(0)	What difficulty did you he in getting a mortgage or lean?	ave	(22)	
			OFFICE CODE	• •	

Q.47 So to sum up, what was the meat important reason for choosing to a particular house (flat)?

(24)

OFFICE CODE

• •

Q.48 Have you installed any of the items listed on the card in this house since you acquired it?

HAND CARD A

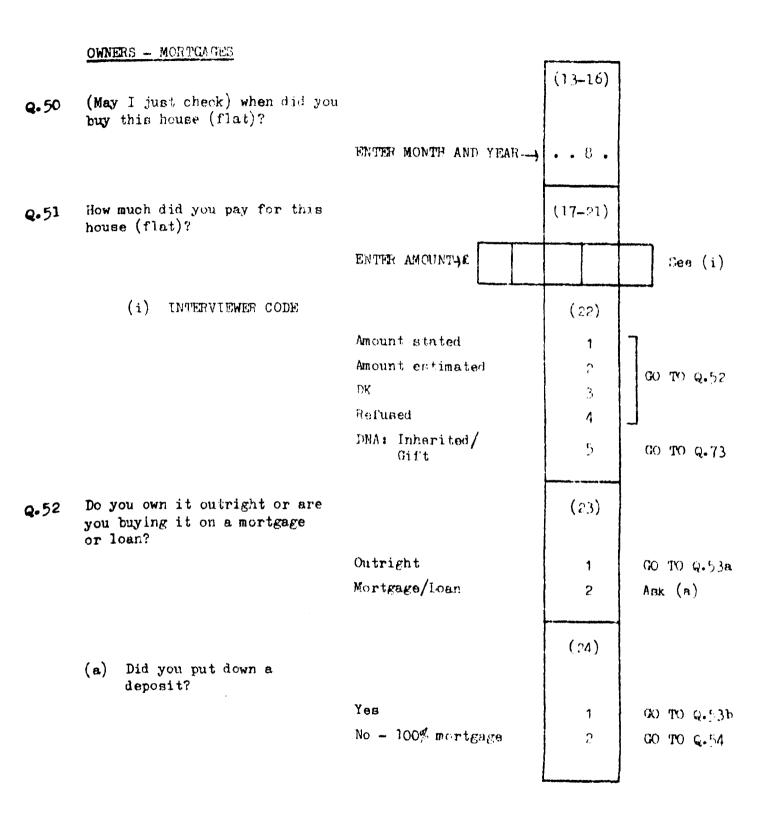
		I TFM	INSTALLED?		ADU/		NEEDED?	
		7.154	YES	NO	FIRST	REPL.	YES	NO
(39-41)	1.	Fixed bath/shower	1	2	1	2	1	2
(42-44)	2.	Fixed kitchen	1	2	1	5	1	2
(45-47)	3•	Fixed washhand basin	1	2	1	2	1	2
(48-50)	4.	Inside flush toilet	1	2	1	2	1	2
(51-53)	5•	Hot water supply	1	5	1	5	1	2
(54-56)	6.	Built new extension for kitchen/bathroom	1	2			1	2
(57-59)	7•	Converted attic/loft into a room	1	2		·	1	2

FOR EACH INSTALLATION 1-5 RUNG 1 (YES) ASK (a) AND RING CODE

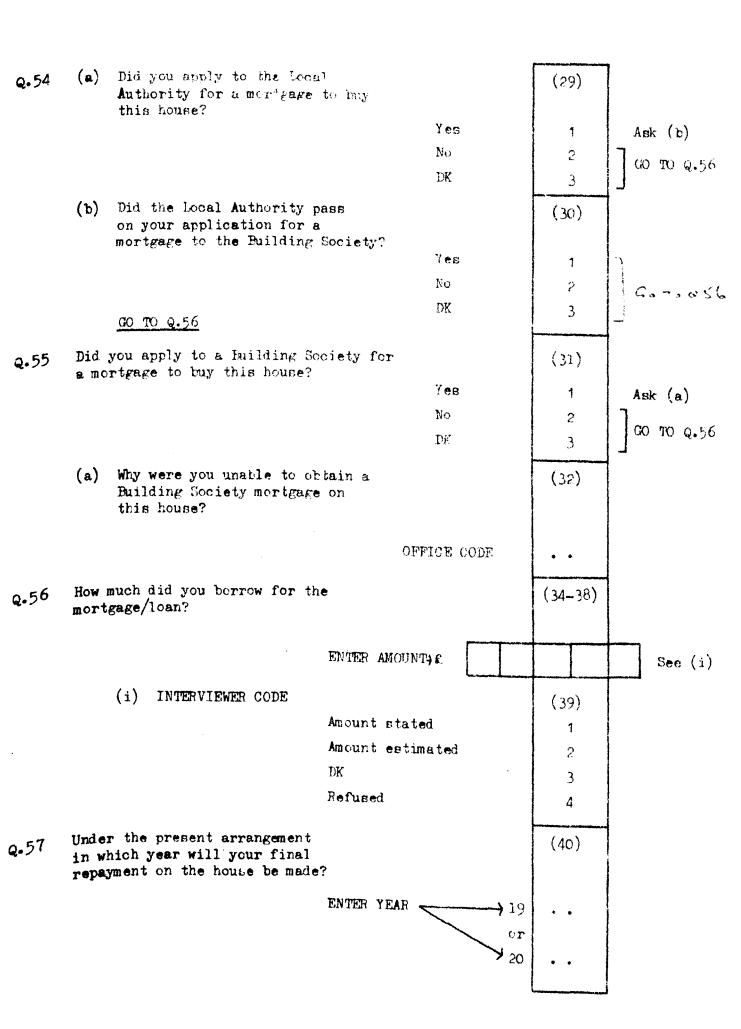
1-7 RUNG 2 (NO) ASK (b) AND RING CODE

- (a) Was this a replacement of an existing (ITEM), an additional one, or the first one at this house?
- (b) Is the installation of (ITM) needed?

	Have you carried out any major repairs to this address since you bought it? INTERVIEWER USE PROMPT CARD		(60)	
		Yes	1	ASK (:
		No/DK	8	ASK (1
	(i) What repairs have been done?		(61-69)	
		OFFICE CODE	•	
	(ii) Do any major repairs need doing?		(70-80)	i
	(SPECIFY)	Yen	1	SPECIF
		No	2	7
		DK	3	J 00 20 4.1
		OFFICE CODE	•	_
Q.4 9	ASK IF IMPROVEMENTS/REPAIRS DONE OR NEEDED (CODED Yes AT Q.48 OR 48(c))	OTHERS -		→ 00 70 1.4
	(CODED 108 AT C.45 On 40(C))			
			CARD 7 PMP:1-4 COL:5=7	E.
	Did you buy this house (flat) with the intention of improving it?		(10)	
		Yes	1	ASK (*
		No	5	
(a)	Why did you buy this house (flat) instead of one which did not need improvements or repairs?		(11)	
		OFFICE CODE	• •	



Q- 53	(a)	How did you raise most of the money to buy outright?		(25)	
	(b)	How did you raise most of the deposit you put down on this house (flat)?			
		CODE ONE MAIN SOURCE			
		Own Savings		01	
		Sale of previous home	3	02	
		Loan from Clearing Ba		03	
		Loan from Finance Com		04	
		Loan from Private Mor	ney Lender	05	
		Loan from relatives/f	riends	06	
		Loan from vendor		07	
		Other (SPECIFY)		08	
		DK		09	
		Refused		10	
		THE MODIFICACIE/LOAN TO PUY	A FRE CENTS CO		
Q.54	ASK (IF HAD MORTCAGE/LOAN TO BUY CODED 2 AT Q.52)	OTHERS ———		AT Q.10
	From for hous	whom did you borrow the money the mortgage (loan) to buy this e (flat)		(27)	al A
	CODE	FOR MAIN MORTGAGE ONLY IF MORE	E THAN ONE		
		Build	ing Society	01	Ask (a)
		Local	Authority	02	7
		Clear	ring Banks	03	
		Insur	ance Company	04	
		Finan	ace Company	05	
		Priva	ite Money Lender	06	GO TO Q.55
		Relat	ive/Friend	07	
	,	INCLUDES GRADUAL REPAY— MENTS TO PREVIOUS OWNER JNDER LOOSE HP AGREEMENT)	r	08	
		Other	•	09	
		DK		10	J Can man a sh
		Refus	red	11	GO TO Q.50



Q. 58	How much was your last instalm your mortgage (loan), includin endowment insurance premium r to cover the mortgage (loan)?	ng any		(42–45)	
	-	ENTER AMOUNTAR			See (i)
		·		(16)	,
	(i) INTERVIEWER CODE PER			(46)	
		Weekly		1	
		Four Weekly		2	
		Calendar Monthly		3	
		Quarterly		4 5	
		Annually		J	
	(ii) CODE			(47)	
	(11)	Amount stated		1	
		Amount estimated		2	
		DΚ		3	
		Refused		4	
Q. 59	When you took out the mortgage were you required as a conditte the mortgage/loan to carry our repairs or improvements to the house (flat)?	t any is		(48)	
	By repairs I mean (Yes		1	Ask (a)
		No		2	7
		D K		3	00 10 Cag
	(a) What have you been require to do?	ed		(49–58)	
		OFFICE (CODE	• •	
	CHECK IF SITTING TENANT PURCHASER (CONCLUDE INTERVIEW	CODED 6 AT Q.7)			

OTHERS -

RENTERS PREFERENCES

		CARD 7	
Q. 60	Is this house (flat) rented furnished or unfurnished?	(59)	
	Furnished	1	
	Unfurnished	2	
Q.61	Who do you rent it from?	(60)	
	Frivate LL in building	1	٦
	Private LL not in building	2	GO TO Q.62
	Housing Association	3	7
	Local Authority	4	GO TO Q.66
	Employer	5	7
	Relative	6	GO TO Q.62
	Other (SPECIFY)	7	
Q. 62	At the moment you are renting from a private landlord. When you made your (last) move, would you have preferred, if possible, to move to accommodation rented from the Local Authority?	(61)	
	Үев	1	
	No	2	
	DK	3	
Q. 63	Are you on the Council waiting list now?	(62)	
	Yes	1	Ask (a)
	No	2	٦
	DK	3	GO TO Q.64

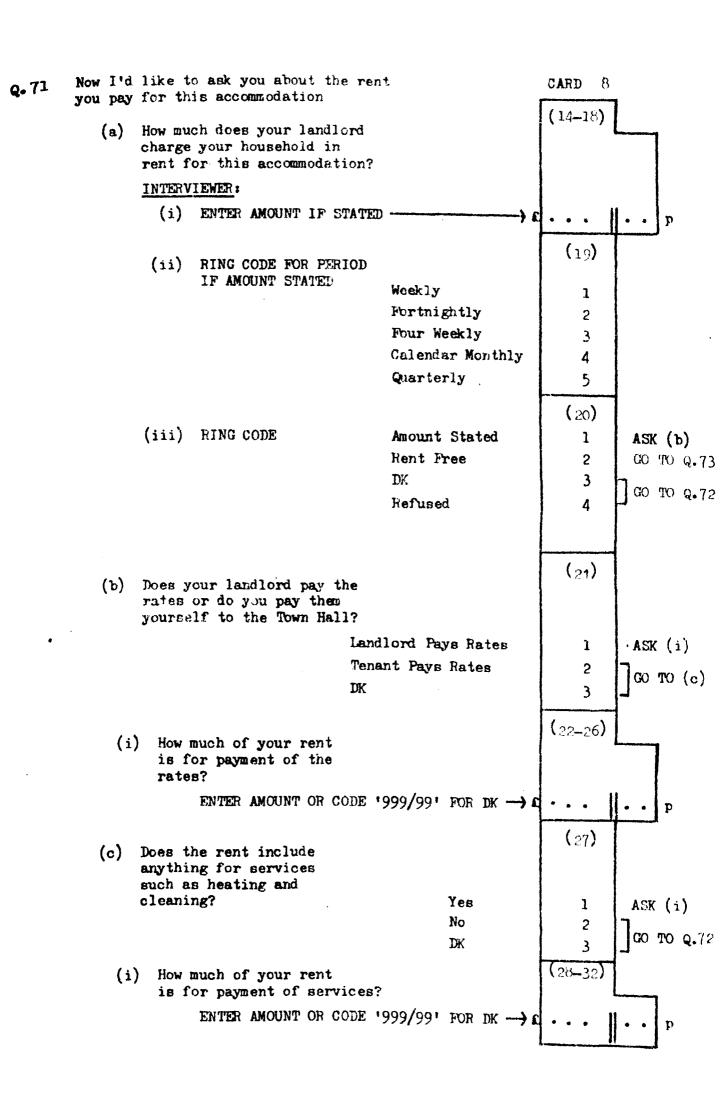
				•
Q. 63	(a)	How long have you been on the Council waiting list?	(63)	
		Less than I year	. 1	
		1 year but less than 2 years	2	
		2 years but less than 3 years	3	
		3 years but less than 4 years	4	
		4 years but less than 5 years	5	
		6 years or more	6	
		DK	7	
Q. 64	Coun	I just check, were you on the cil waiting list at the time	(64)	
	you	moved here? Yes	1	
		No	2	
		Was IA Tenant before moved here	3	
		DK	4	
Q. 65	acco	you been made any offer of mmodation by the Council re you moved here?	(65)	
	0610	Үев	1	Ask (a)
		No	2	
		DK	3] 00 TO Q.66
	(a)	When was that?	(66)	
		ENTER YEAR OF (LAST) OFFER) 19	• •	
	(b)	On what estate was the accommodation?	(68)	
		OFFICE CODE	• •	
	(o)	Why did you refuse the offer of this accommodation?	(70)	
		OFFICE CODE	• •	

•

Q. 66	you	you made your (last) move would have preferred to buy a place ead of renting?		(72)	
			Yes	1	Ask (a)
			No	2	7
			DK	3] GO TO Q.67
	(a)	What had you done about trying to find somewhere to buy?		(73–78)	
		Had you? INDIVIDUAL PROMP	T		
		ACTION	YES	NO	
	1.	Been saving up (opened B.S. account)?	1	2	
	2.	Made enquiries with agents about houses to buy?	1	2	
	3.	Looked at particular properties?	1	2	
	4.	Made offers for particular properties?	1	2	
Γ	5.	Done anything else? (SPECIFY)	1	2	
-	6.	No action taken (RING 2)	1	2	
		-)(SPECIFY)		(79)	
		OFFIC	E CODE	• •	
				CARD 8 DUP:1-4 COL:5=8	
	(b)	Why did you not buy a place in the end?		(6)	
		OFFIC	E CODE	• •	
q.67		I just check) what made you de to rent, rather than buy?		(8)	

OFFICE CODE

Q.68 How did you first find out about this house (flat)?	(10)	
CODE FOR FIRST SOURCE ONLY		
Enquired at estate agents	1	
Saw advertisement in paper	2	
Saw advertisement in University/Poly	3	
Heard about it from landlord	4	
Heard about it from friends/relatives	5	
Knew previous tenant(s)	6	
Heard about it from CAB/Housing Aid/ Social Worker	7	
On Local Authority/Housing Association Waiting List	8	
Other (SPECIFY)	9	
Q.69 How long had you <u>seriously</u> been looking for somewhere (else, to rent before you found this house (flat)?	(11)	
Less than 1 month	1	
1 month but less than 3 months	2	
3 months but less than 6 months	3	
6 months but less than 1 year	4	
1 year or more	5	
Q.70 Did you encounter any difficulties in finding a suitable place to rent?	(12)	
Yев	1	Ask (a)
No	2	CO TO Q.71
(a) What was the main difficulty that you had?	(13)	
OFFICE CODE		



Q.72 Is your rent a Fair Rent registered by the Rent Officer or the Rent Tribunal or have you and your landlord agreed your rent privately?

Fair Rent Registered	1
Rent Privately Agreed	2
DK but thinks Fair Rent Registered before became tenant	3
Does not apply: Rent Free	4
Does not apply: LA/Hsg.Ass. tenant	5
DK	6

(33)

HAND CARD B

Q. 73	Thir	nking about your accommod	lation here	(34)]
₩,* 1.3	in a	general, which of the sta card best describes you	itements on		
		at your present accommoda			
			Very satisfied	1	GO TO Q.74
			Fairly satisfied	2	1
			Neither satisfied nor dissatisfied	3	Ask (a)
			A little dissatis- fied	4	Ask (b)
			Very dissatisfied	5	J ABA (L)
	(a)	What are the reasons wh you are not completely satisfied?	Ŋ	(35–38)	
	(b)	What are the reasons wh you are dissatisfied?	Ŋ		
		INTERVIEWER UNDERLINE M	IAIN REASON		
			OFFICE CODE	• •	
				• •	
Q. 74	•	I ask in which country y	ou were born?	(39)	
	11411	MATINET CODE DIRECTED	British Isles	1	
			Rest of Europe	2	
			Caribbean	3	
			India/Pakistan/Bangladesh	4	
			Middle East	5	
			Other (Specify)	6	
			Refused	7	
				(40)	
			l c	1	
			INTERVIEWER CODE W	2	

Q•75	Locking at this card (SHOW CARD C) and thinking of your individual income after deductions, including overtime, bonuses and payments and any income such as unemployment and social security benefits student grants and pensions; can you tell me in which group on the card your income belongs?		(41)
	ENTER NUMBER, OR '98' FOR REFUSAL, OR '99	FOR DK,	• •
Q. 76	Still looking at the card, can you tell me which group covers the income for all the household (including cotenants, excluding boarders)	€ .	(43)
	ENTER NUMBER, OR '98' FOR REFUSAL, OR '99	9' FOR DK,	
	INTERVIEWER: NOTE IF ESTIMATE MADE		
Q.77	I explained earlier that in 1979 we had spoken to the people who used to live here before you. As part of our study we would also like to talk to people who moved to another address since our first survey about their new accommodation. They were asked then if they would take part in a further interview if they moved by you have their new address so that we can write to them there?	·	(45)
	DETAILS OF ADDRESS(ES)	Address given	1
		Don't have Address	2
		Address Refused	3
		Letter from SCER will be forwarded	4
		Previous tenant deceased	5

APPENDIX 5 QUESTIONNAIRES USED IN 1985/86 FOLLOW-UP SURVEYS

- Appendix 5 (ai) Resurvey 1985
 - Building Schedule and Call Record
 - (aii) Household Schedule
 - (aiii) 1979 Data for Sample Address
- Appendix (bi) Landlord Questionnaire
 - (bii) Postal Questionnaire to Landlords

UNIVERSITY OF SHEFFIELD

DEPARTMENT OF TOWN AND REGIONAL PLANNING

6, Claremont Place, Sheffield S10 2TB (78555 Ext 6180)

SHEFFIELD PRIVATE RENTED HOUSING RESURVEY, 1985: BUILDING SCHEDULE AND CALL RECORD

CARD 1

Address:

(1-18)
• • •
•
1
• •
• • •
• •

CALL RECORD

PUNCHERS ---- NEXT PAGE

COMPLETE DETAILS BELOW AND OVERLEAF AS SURVEY PROGRESSES

BO. OF HOUSEHOLD SPACES OCCUPIED

BO. OF HOUSEHOLD SPACES VACANT

TOTAL

101;=			
Household Space No.			
Location in Building			
Call Record 1 (Time/Date) 2 3			
No. of calls.	•	•	•
Call Outcome: Success Interv. Occup. No Contact Occup. Refused Vacant Other (WRITE IN)	1 2 3 4	1 2 3 4	1 2 3 4
Tenure of H'hold Space: Owner Occupied (incl resid landl'd) Tenanted Other (WRITE IN)	1	1	1 2
H'hold Interv. No. for Successful Intervs.	•	•	•

REFERENCE TO COMPLETE DETAILS OVERLEAF WHEN SURVEY COMPLETE FOR THIS ADDRESS

BUILDING CALL OUTCOME Building occupied - Sole household: interv 1 household: all int 1 household: some int.	(20–21) 01 02 03
Building occupied - no contact after 4 calls Building occupied - refusal at contact (GIVE REASONS)	04 05
Building unoccupied — for sale board — empty, not for sale — bldg works in progress — boarded up	06 07 08 09
Non residential Demolished Other (SPECIFY)	10 11 12
SUCCESSFUL CONTACT DETAILS No of Household spaces occupied vacant total	(23-26)
No of household interviews carried out	(30)
BUILDING TENURE Owner sole occupier Resident landlord Council Housing Association	(28) 1 2 3 4 5
Abs. Priv. Landlord Other (SPECIFY)	{
CLASSIFICATION OF HOUSEHOLD SPACE Bldg. occupied by 1 h'hld only Other bldg: flat over com. prem. : flats - entrance	(30) 1 2
from outside: shared not shared	3 4
BUILDING CLASSIFICATION Detached house	01
Semi-detached house Find terrace - no back addit. - 1 storey back add. - 2 storey back add.	02 03 04 05
Mid terrace - no back addit. - 1 storey back add. - 2 storey back add.	06 07 08
Flat over commercial premises Other (SPECIFY)	09 10
	(35)
DATE OF CONSTRUCTION Pre 1919 1919-1945 Post 1945	1 2 2
NUMBER OF STOREYS, EXCLUDING ATTIC	(37)
WIDTH OF BUILDING FRONTAGE IN METRES	(39–40)

	1	(42)
NUMBER O	F ELEVATIONS SURVEYED ENTER NO	•
	· ·	711
FOUNDATI	ONS	(11/1)
FOUNDALL		
(a)	No evidence of settlement	1
(b)	Some settlement but no longer active	2
(c)	Localised live settlement (cracks on bricks/mortar, courses out of alignment)	3
(a)	Extensive live settlement (major cracks over whole wall, lintels and sills out of true)	
	Over one whole wall	4
	two three	4 5 6
	four	7
		(46)
EXTERNAL	WALLS	
(a)	No defects to pointing and bricks/stones	1
(b)	Bricks/stones in good condition; repointing	
(0)	needed	2
(c)	Localised spalling/crumbling of surface plus repointing	3
(a)	Extensive spalling/crumbling	4
(e)	Deformation of wall (bulge observed)	
(0)	one wall two	5
	three	7
[four	8
		(48)
DAMPNESS		
(a)	Damp proof course fitted (holes, electrodes visible)	1
(b)	Damp proof course fitted, but signs of rising damp	2
(c)	No damp proof course, but no signs of rising damp	3
(a)	Rising damp present, no damp proof course	4
	· · · · · · · · · · · · · · · · · · ·	······

			(50)
	DOORS AND WINDOWS	copp \	
(a)	No defect to woodwork apparent	RING CODE	1
		•	(52-53)
(b)	Localised decay in window		
(0)	frames and sashes	ENTER NO	• •
			(55-57)
(c)	Extensive decay in above,		
(-)	need replacing	ENTER NO. ——	• •
			(59)
(a)	External doors and frames		(22)
ν-,	need replacing	ENTER NO	•
			(61)
PAINTING			` ′
	Newly painted		1
• •	Painting in good condition		2
•	Needs repainting	į	3
•			(63)
			(03)
ROOF COV			
	No defects apparent		1
	A few slates slipped/broken		2
	Patches of slates need replacing		3
(d)	Whole roof slope needs replacing one slope		Į.
	two		4 5
			((~)
			(65)
ROOF STR			
(a)	No defects: straight ridge and pitch		1
(b)	Slight deformation of ridge and pitch		2
(c)	Extensive deformation		3
(d)	Roof spread		4

			(67)	
HIMNEYS				
(a)	No defects apparent		1	
(b)	Stacks need repointing/fix or replace flashing		2	
(c)	Pots loose and repairs as in (b)		3	
(a)	Stacks leaning and need replacing		4	
			(69)	
FOR	(b), (c) or (d) ENTER NO. OF CHIMNEYS AFFECTED			
	TOTAL CONTRACTOR DE DE DE CONTRACTOR DE DE DE DE DE DE DE DE DE DE DE DE DE		(71)	
_	TTERS AND RAIN WATER PIPE			
(a)	No defects apparent		1	
(b)	Renew rain water pipe only		2	
(c)	Renew gutter only		3	
(a)	Renew gutter and rain water pipe	1	4	
(e)	Complete renewal of eaves, gutters, rain water p and barge boards	ipe	5	
			(73)	
FOR	(b), (c) or (d) ENTER NO. AFFECTED		•	
ļ			(75)	
CJACENT	BUILDINGS	1		
0	external condition of sample building better, same or worse than adjacent buildings?			
	Ве	tter	1	
r	Sa	me	2	
	Wo	rse	3	
			1	

FOR INTERVIEWER COMMENTS

CONFIDENTIAL

THIVERSITY OF SHEFFIELD

PPARTMENT OF TOWN AND REGIONAL PLANNING

Claremont Place, Sheffield S10 2TB (78555 Ext 6180)

	Yes Yes
PUNCHER ————————————————————————————————————	No No
H'hol Card Calls	•

MAKING CONTACT AT ADDRESS, INTRODUCE YOURSELF AND EXPLAIN PURPOSE OF SURVEY.

"SING Q8 1 to 5 CHECK TENURE OF HOUSEHOLD, IF ANY OTHER HOUSEHOLDS LIVE IN BUILDING
IND IF ANY HOUSEHOLD SPACES ARE VACANT. COMPLETE DETAILS BELOW - AND ON BUILDING

CHECULE AT END OF INTERVIEW.

4. 1	Do you own or rent this house? Owns/is buying Rents/rent free	(15) 1 2	Ask (a) GO TO Q.2
;	(a) (May I check) are there any people at this address who pay you rent for their accommodation or who live here rent free?	(17)	
	Yes No	1 2	GO TO Q.4 GO TO Q.6
4.2	Who do you rent it from (who is it provided by)? Private landlord living in building Private landlord not living in building PROMPT AS NECESSARY Your employer A relative (not living in building) The Council Housing Association Other (SPECIFY)	(19) 1 2 3 4 5 6 7	GO TO Q.3 GO TO Q.5
4.3	Are there any other tenant households at this address? Yes No	(21) 1 2	GO TO Q.4 Ask (a)
	(a) (Can I just check) Are you provided with board?	(23)	
	Yes No	1 2	GO TO CHECK AT Q.6

Q.4 (Do you pro	vide board) (Is board provide of these people?	ed) for all,	(25)	
		All Some None	1 2 3	GO TO CHECK AT Q.
altogether, STRESS DEFI	ther) tenant households are at this address? NITION OF HOUSEHOLD	there,	(27-25)	- AND GO TO CHECK
ENTER PROBE	TOTAL NUMBER OF HOUSEHOLDS AND ENTER VACANCIES		•	JAT Q.6
Q.6 CHECK, AND	CODE TENURE OF HOUSEHOLD		(31)	
Owner Reside Tenant Tenant	Occupier Occupier with Boarders ont Landlord of Resident Private Landlor of Non-Resident Private Lar of Other Landlord onant	rd ndlord	2 3 4 5 6 7	
ACCOMMODATION AN	D AMENITIES			
INTRODUCE SECTION)N			
TO TENANTS SAY	I'd like to talk about the amenities you have in the after which you pay rent (free). I'd like to make somethe accommodation used by Include any boarders or comembers of your household other tenants, sub-tenants landlord if he lives here)	receive rent- me notes about your household tenants as but not any (or your		
TO OWNERS SAY	I'd like to talk about the amenities you have in your tion and to make some notes accommodation used by your (Include any boarders in your hold (but not any of the town you let off part of your hold)	accommoda- s about the household. our house- enants to		
Q.7 How many be use of your	drooms do you have for the a household?	sole	(33)	
THAT THE BEIN	SITTING ROOMS, SPARE BEDROOM IF USED REGULARLY	is enter no. —	•	

Q.8	What other rooms does your household have for your sole use?	(35)	
	EXCLUDE BATHROOMS, TOILETS, GARAGES, ROOMS USED SOLELY FOR BUSINESS AND KITCHENS LESS THAN 6'6" WIDE		
	ENTER NO.	•	
Q.9	IF MORE THAN ONE HOUSEHOLD AT ADDRESS (May I just check), do you share the use of any rooms at this address with members of other households?	(37–45)	GO TO Q.10
	PROMPT AS NECESSARY AND CODE ALL THAT APPLY	Yes No	
	WC Bathroom Kitchen Living Room Other (SPECIFY)	1 2 1 2 1 2 1 2 1 2	
- 40	Do you have a flush toilet with	(47)	
Q. 10	entrance inside the building? PROMPT Yes Sole use No	1 2 3	
Q.11	Do you have a fixed bath or shower permanently connected to a water supply and waste pipe?	(49)	
	PROMPT Yes Sole use in bathroom Sole use in other room Shared use in bathroom Shared use in other room	1 2 3 45	
. 0	Do you have a wash hand basin?	(51)	
Q.12	PROMPT Yes Sole use in bathroom Sole use in other room Shared use in bathroom Shared use in other room	12345	
	Do you have a kitchen sink?	(53)	
Q.13	PROMPT Yes Sole use in fully fitted kitchen Sole use in partly fitted kitchen Sole use but no fitted kitchen Shared use in fully fitted kitchen Shared use in partly fitted kitchen Shared use but no fitted kitchen No	1 2 3 4 1 7 6 7	
		·	

Q.14	IF BATH/SHOWER, BASIN AND SINK PRESENT (CODED 'YES' AT Qs 11, 12 OR 13) OTHERS		→ GO TO Q.15
	Do you have a hot water supply to the bath, wash hand basin and kitchen sink?	(55)	
	wash hand basin and kitchen sind. To All To Some	1 2 3	
	To None		
Q. 15	Do you have central heating?	(57)	
	INCLUDE STORAGE HEATERS None Downstairs only	1 2 3	
	Full Other (SPECIFY)	4	
Q. 16	IF TENANTS ASK When did you (HEAD OF HOUSEHOLD) move to this address?	(59–60)	
	IF OWNERS ASK When did you acquire this address?		
	ENTER DATE IN YEAR ————————————————————————————————————	• •	See (i)
		(62)	
	(i) IF 1984 OR 1985 CODE - OTHERS -		4 GO TO Q.17
	Jan - June 1984	1	1
	July - Dec 1984 Jan - June 1985	2 3	

IMPROVEMENTS AND REPAIRS

TO ALL (HEADS OF) HOUSEHOLDS SAY:

I'd now like to ask you some questions about any improvements and repairs which have been done to your house after 1979 (you came to live at this address)(you acquired this house) WHICHEVER IS LATER

SHOW CARD A AND ASK Q.17 Has ITEM been put in (built)(converted)?

IF 'YES' ASK (i) Q.18 Was this a replacement of an existing (ITEM), an additional one, or the first one at this house (flat)?

(ii) Q.19 TENANTS ONLY (OWNERS GO TO NEXT ITEM) Who had the work done - your landlord or you?

IF 'NO' ASK Q.20 Does (ITEM) need putting in (building) (converting)?

						Q.17 Q.18					Q.19 TENANTS ONLY					
						ne	W	as it:	?		rk don			Nec	eded?	
	P	PUNCHER CAI		CARD A	Yes	No.	Repl	Addn	First	L'lord	Ten't	Both	ı DK		No No	
	C	ARD	3	<u>, </u>			<u> </u>									
(1-7)			$\overline{}$	Put in bath or shower in a bathroom	1	2	1	2	3	1	2	3	4	1	2	
(9-15)				Put in an inside toilet	1	2	1	2	3	1	2	3	4	1	2	۲
(17-23)				Put in a wash hand basin	1	2	1	2	3	1	2	3	4	1	2	
(25-31)				Put in a kitchen sink	1	2	1	2	3	1	2	3	4	1	2	
(33-39)			\top	Put in fitted kitchen units	1	2	1	2	3	1	2	3	4	1	2	
(41-47)			\top	Put in central heating	1	2	1	2	3	1	2	3	4	1	2	
(49-55)			1	Put in a hot water heating system	1	2	1	2	3	1	2	3	4	1	2	
(57-62)				Built a new extension for a kitchen	1	2	1	2	3	1	2	3	4			
(64-69)				Built a new extension for a bathroom	1	2	1	2	3	1	2	3	4			
(71-76)				Converted the attic or loft into a room	1	2	1	2	3	1	2	3	4			
(78-80)		d	1	Converted two rooms into one by removing wall	1	2				1	2	3	4			

I'd like to move on and ask some questions about any repairs done <u>after</u> 1979 (you came to live here)(you acquired this house) WHICHEVER IS LATER

SHOW CARD B AND ASK Q.21 (i) Has ITEM had any work done to it?

IF 'NO' RING CODE AT 21 (i) and ASK Q.23

- IF 'YES' (a) ASK Q.21(ii) Did it involve READ OUT WORDS ON CARD AS RUNNING PROMPT AND ENTER CODE FROM CARD
 - (b) ASK Q.22 TENANTS ONLY (OWNERS GO TO Q.23) Who had the work done your landlord or you?
 Q.23 Does it need repairing (need more repair work done to it)?

	PUNCH		CARD B	Q.21 (i) Done? No RING "1"	(ii) Yes ENTER CODE AND RING		NANTS (rk done Tenant	by	DK	Q.2 (Mo: Nee Yes	re) ded
(1-5)			Chimney(s)	1	•	1	2	3	4	1	2
(7–11)			Roof	1	•	1	2	3	4	1	2
(13–17)			Gutters	1	•	1	2	3	4	1	2
(19-23)			External Walls	1	•	1	2	3	4	1	2
(25-29)			Window Frames	1	•	1	2	3	4	1	2
(31-35)			Damp Proof Course	1	•	1	2	3	4	1	2
(37-41)	1		Plasterwork	1	•	1	2	3	4	1	2
(43-47)			Electrical Wiring	1	•	1	2	3	4	1	2
(49-53)	11	+	Staircase	1	•	1	2	3	4	1	2
(55–59)	1-1-	1	Floor Timbers	1	•	1	2	3	4	1	2
(61–65)		1	Internal Doors	1	•	1	2	3	4	1	2
(67-71)		\top	External Doors	1	•	1	2	3	4	1	2

WORKS DONE

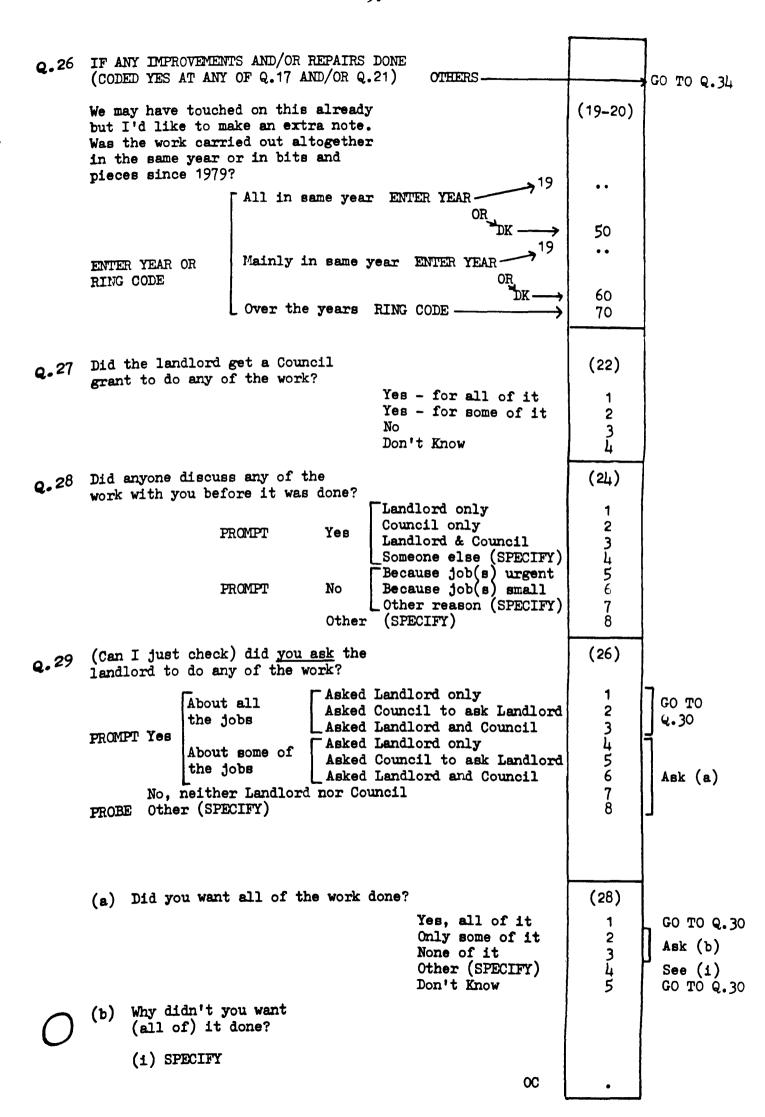
CHECK - OWNER OCCUPIERS -		GO TO Q.39
IF ANY WORK DONE AT ALL ('YES' CODED AT ANY OF AND/OR 21) RENTERS IF NO WORK DONE AT ALL ('NO' CODED AT ALL OF		GO TO Q.24
AND 21)		GO TO Q.25
	CARD 5	
Q.24 Was redecoration needed after any of the works you've told me about had been carried out?	(1)	
Yes No RING CODE	1	Ask (a) GO TO Q.25
(a) Did the landlord do the redecoration?		
PROMPT Yes Landlord did all Landlord did some	2 3	
PROMPT No Landlord paid tenant to do all Tenant paid and did all None done	4 5 6	
Other(SPECIFY)	7	

Q.25 SHOW CARD C (a) Which of the different kinds of repair shown on the card are your landlord's responsibility and which are your responsibility?

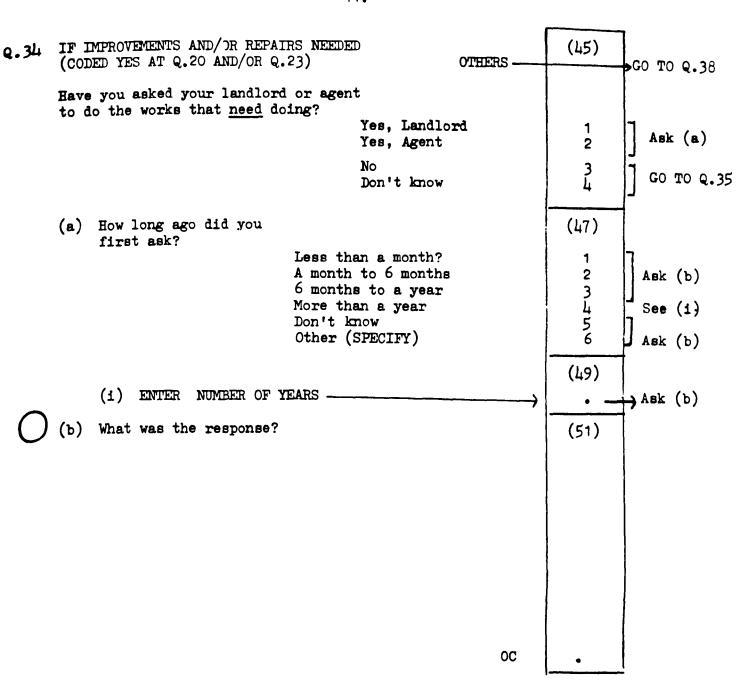
CODE IN GRID AND FOR EACH KIND FOR WHICH LANDLORD RESPONSIBLE, ASK (b)

(b) (Can I just check) Who in fact does the repairs? (Does the landlord do them, or do you get them done yourself?)

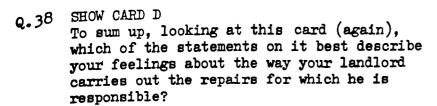
Type of repair		(a) Respo	onsibility	r	(b) Who	Does Repair?				
		Landlord	Tenant	Other	Landl'd did and paid	Tenant did. Landl'd pd.	Tenant did and paid	Both Landl'd & Tenant	Neither	Other
1.	Structural & External like roofs & gutters	1	2	3	1	2	3	ų	5	6
2.	Gas, Water, Electricity Heating & Water Heating	1	2	3	1	2	3	4	5	6
3.	Minor repairs like door hinges and tap washers	1	2	3	1	2	3	14	5	6
4.	Internal decoration	1	2	3	1	2	3	4	5	6



Q.30	41	CARD D To sum up, which card best describes ; work your landlord did?	ch of the statements your feelings about		(30)	
	V	•	Very satisfied Fairly satisfied Neither satisfied no	or	1 2	
			dissatisfied A little dissatisfied Very dissatisfied		3 4 5	
Q.31	Did	you move out of the hou	Be	• 1	(32)	
4.5	whil	e the work was done?	Yes, went to friend, Yes, landl'd arrang	ed other hae. ed other hae.	1 2 3	GO TO Q.33
		PROMPI	No, not necessary, No, big job(s), but No, other reasons (<pre>small job(s) not disturbed</pre>	2 3 4 5 6	GO TO 6.3 GO TO Q.32
Q.32	Did	your landlord offer you rtunity to move out tem	DOIGHT		(34)	
	oppo	rtunity to not the	j	Yes No Don't know	1 2 3	Ask (a) GO TO Q. 34
0	(a)	Why didn't you move?			(36-37)	
		STANDARD PROBES UNDERLINE MOST IMPORTA	NT REASON			
						·
		NOW GO TO Q.34		oc		
Q.33	(a)	Did you continue paying on your house while the was being done on it?	g rent e work		(39)	
		NAS DOZIG		Yes No Don't know DNA Rent free	1 2 3 4	Ask (b)
	(b)	Who paid the rent of t you moved to?	he place		(41)	_
		•	Tenant Landlord Other SPECI Don't know DNA Friends	/Relatives	1 2 3 4 5 6	Ask (c)
	(c)	Who paid for the remov	No rent paid	d by tenant	(43)	J
	(0)	of your furniture?	Tenant Landlord Don't know		1 2 3	
		•	DNA Furnitu house	re stayed at	4	



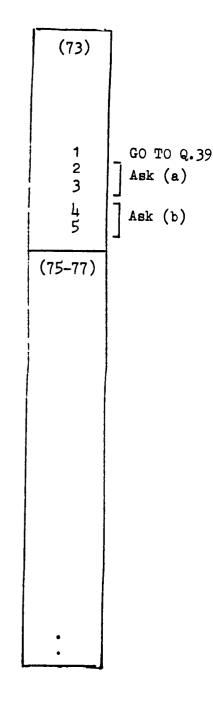
Q.35	What else have you done abou getting the work carried out Have you INDIVIDUAL PR	•		(53-			
	Been in touch Asked the Cou have grants Decided to do	with the Council? ncil for a grant - nowadays? the work yourself	- tenants can	Yes 1 1 1	No 2 2	See	(i)
	Done anything	else? (SPECIFY) OUNCIL DEPARTMENT		1 (63 1	i	See	(ii)
			Env Health Other	2 3 (65			
	(ii) SPECIFY I	ELSE DONE	OC	(0)	,		
Q.36	When do you expect the work to be done?	Within a month		(67	7)	٦	D
		A month up to 6 months up to a More than a year	year	j	3		TO Q.37
		Sometime, but di Other (SPECIFY) Never	fficult to say	(6	5 7	_	TO Q.37
	(i) ENTER NUMBER	OF YEARS	`	(0		AND Q.37	
Q.37	Do you expect by then that the landlord will do (you wi	11 do)		(7			
	RUNNING PROMPT	all the work? or most of it? or just some of other (SPECIFY)	it?		1 2 3 4		;




Very satisfied
Fairly satisfied
Neither satisfied nor dissatisfied
A little dissatisfied
Very dissatsified

(a) Why are you not completely satisfied?

(b) Why are you dissatisfied?
STANDARD PROBES
UNDERLINE MAIN DISSATISFACTION



0C 1 0C 2 Q. 39 Firstly, how many people are there in your household, including yourself?



INTERVIEWER ASK Qs 40 TO 44 ABOUT EACH MEMBER OF THE HOUSEHOLD

	0	FF	CE	USE	Q.40 REL'N SHIP	Q- Ц1 AGE	Q42 Sex		Q. PA	43 ID.	JOB	Ю	w?				Q ЦЦ OCCUPATION CURRENT OR LAST JOB: JOB DESCRIPTION/TITLE. IF MANAGER/	OFFICE CODE
	CA	RD	6				M	F	FT	PT	U	SI	R	STU	HW	C	SELF EMPLOYED NOTE NO OF EMPLOYEES IN ESTABLISHMENT WHERE WORKS	
(4-12)	Ŀ	•		Ţ	нон		1	2	1	2	3	4	5	6	7	8		
(14-22)							1	2	1	2	3	4	5	6	7	8		
(24-32)	Ŀ						1	2	1	2	3	4	5	6	7	8		
(34-42)	L.			1			1	2	1	2	3	4	5	6	7	8		
	Ŀ	•				<u> </u>	1	2	1	2	3	4	5	6	7	8		
(54-62)	1	•				••	1	2	1	2	3	4	5	6	7	8		
(64-72)	1	•					1	2	1	2	3	4	5	6	7	8		
(74-75)	1	•			1		j	2	1	2	3	4	5	6	7	8		
(77-78)	1	•					!	2	1	2	3	4	5	6	7	8		1

(80) OFFICE USE
H'HOLD STRUCTURE

NOTE

FT = FULL-TIME JOB

PT = PART TIME JOB (< 30 HOURS/WEEK)

U = UNEMPLOYED

SI = PERMANENTLY SICK/DISABLED

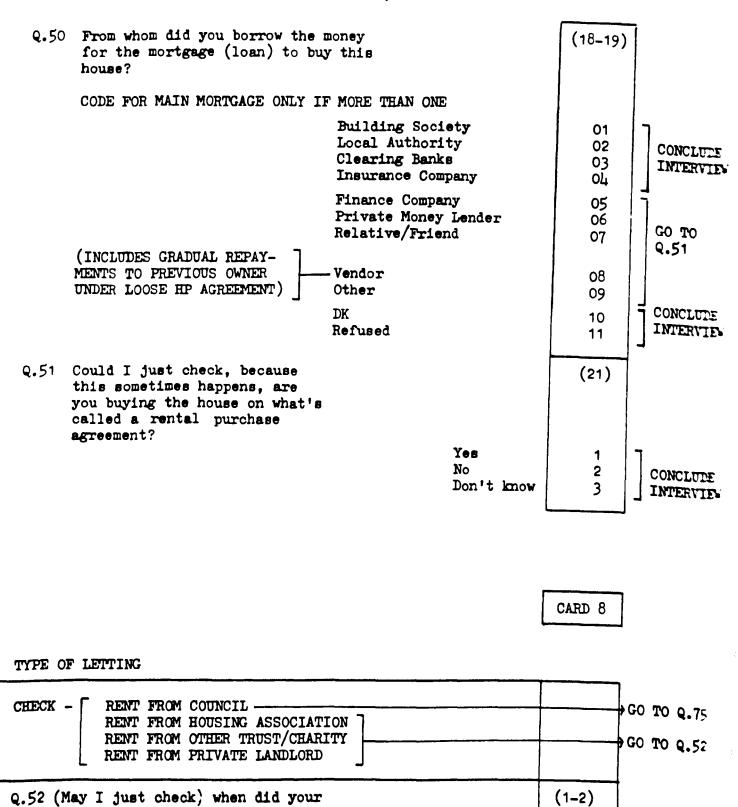
R = RETIRED FROM WORK

STU = STUDENT

HW - HOUSEWIFE (NOT WORKING)

C - CHILD

		15				
			•	!	CARD 7	
or BIET	R OCCUPIERS: HOUSE PRICES	3	•	•		J
OMME	0000122201				(1-2)	
Q.45			TENANTS			GO TO CHECK
	(May I just check) when did you acquire this ho	use?				AT BOTTOM OF PAGE 16
		ENTER	YEAR ———	19	• •	
Q.46	Was the owner before you				(4)	
	RUNNING PROMPT		landlord? who had done it up else (SPECIFY)	?	1 2 3 4 5	
					(6)	
Q.47	(May I just check) were y at the time you bought the did you buy it as a sitti	ne house, I			,	
	PAUSE AND BEFORE CODING A	NEGATIVE A	nswer Ask (1)	Ī		
	(i) (Can I just check) wa tenant here when you					
		Bought	as sitting tenant with sitting tenar of these	nt	1 2 3	
Q. 48	How much did you pay for	this house?	?		(8-12)	
4.4	(1) ENTER AMOUNT		$\longrightarrow \epsilon$			
					(14)	
	(11) RING CODE	Amount stat Don't know Refused	ted		1 2 3	GO TO Q.49
		DNA Inherit	ced/Gift		4	CONCLUDE INTERVIEW
Q.49	Do you now own it outrig	ht or are age or loan?			(16)	
	-		Outright		1	CONCLUDE INTERVIEW
			Mortgage/Loan DK Refused		2 3 4	GO TO Q.50 CONCLUDE INTERVIEW

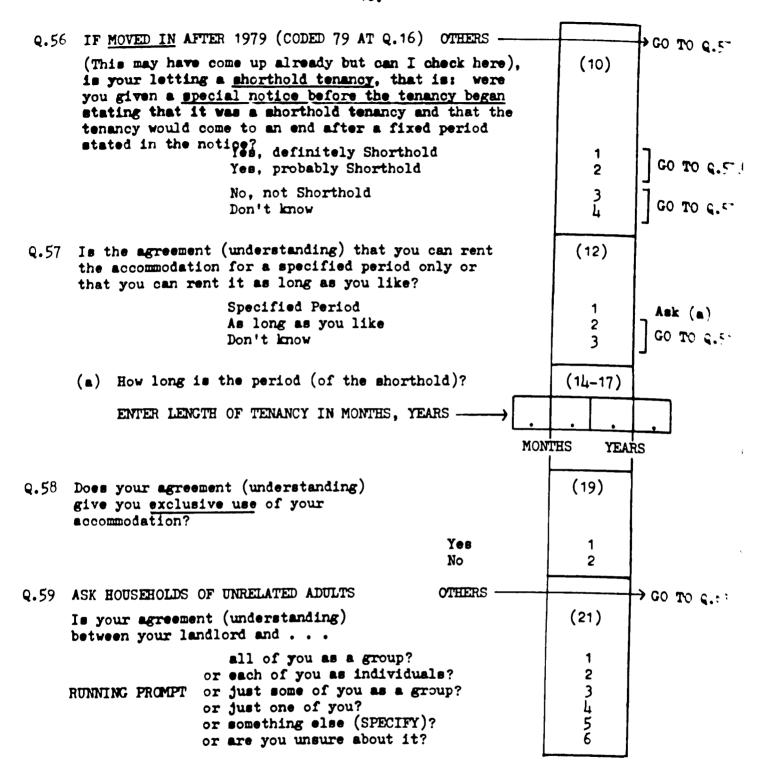


19

letting commence - that is, when did you first become the tenant here?

ENTER DATE AS YEAR -

		(4)	
Q.5 3	Do you rent (have) this accommodation on an unfurnished or furnished basis? Unfurnished (Incl. partly) Furnished	1 2	GO TO CHECK
	CHECK - LANDLORD LIVES IN BUILDING		GO TO Q.75
	I'd like to find out a bit more about the agreement you have with your landlord. There are quite a lot of different agreements and so I need to ask a number of questions to be sure we get accurate information about yours. Some of the questions may sound furny because they don't apply to you but we need to be able to record that.		
Q.54	Have you signed a written agreement - or contract - or do you have a verbal understanding?	(6)	
	Written agreement Verbal understanding Neither Other (SPECIFY) Don't know	1 2 3 4 5	
Q.5 5	Does your written agreement describe your letting as (is it your understanding that your letting is) a tenancy or a licence? DO NOT PROMPT	(8)	
	Tenancy Licence Described as Shorthold Other (SPECIFY) Don't know	1 2 3 4 5	

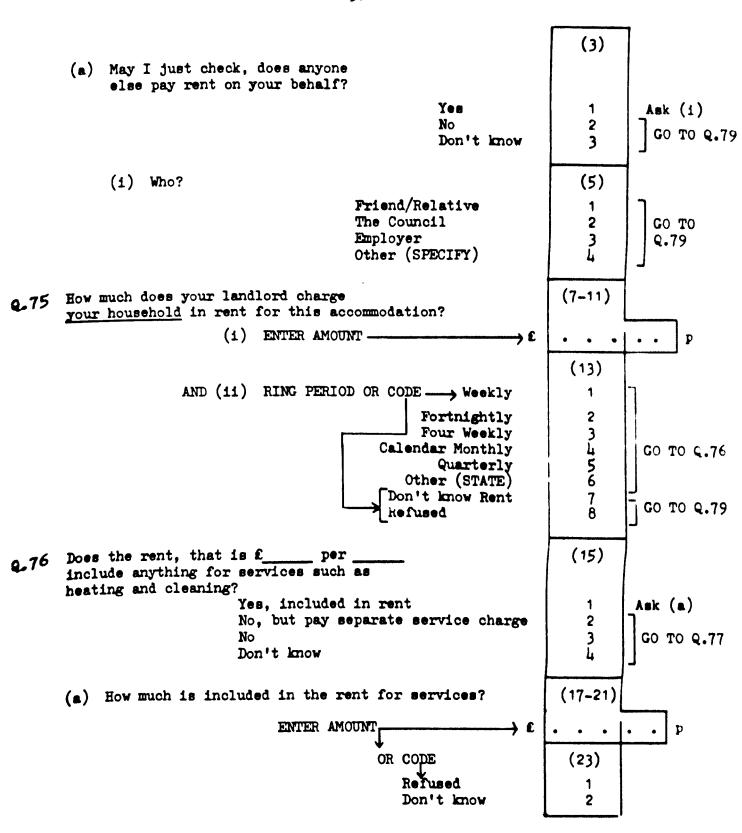


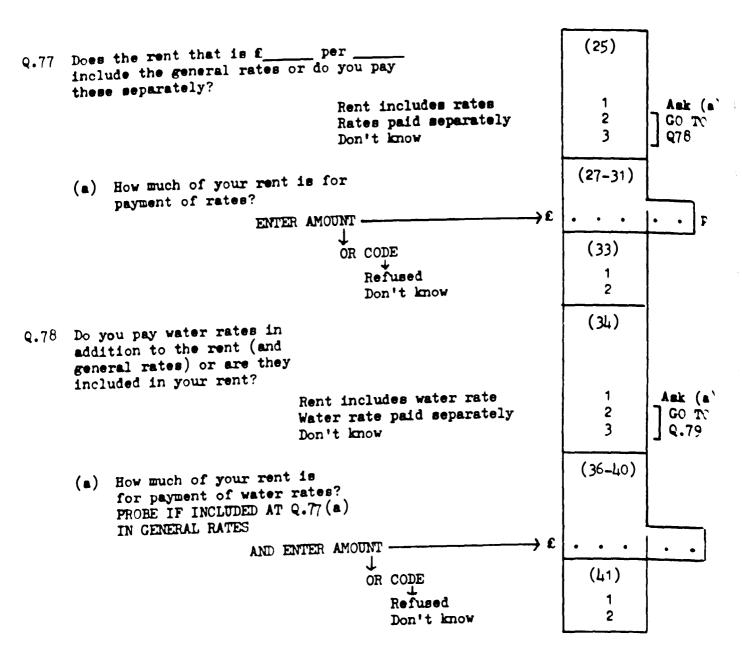
			_
Q.6 0	Who is responsible or liable for the rent? Is it • • •	(23)	
	all of you as a group?	1	
	or each of you as individuals?	2	
	or just some of you as a group?	3 4 5 6	
	RUNNING PROMPT or just one of you?	4	
	or some other arrangement? or are you unsure?	5	
	or are you wisure:	6	
Q.61	IF AGREEMENT IS WITH INDIVIDUALS OR SOME OF GROUP	(25)	1
Q.U.	(CODED 2 OR 3 AT Q.59 OR Q.60) OTHERS	(25)	>GO TO Q.62
		1	7 40 10 Q.02
	Do your agreements (understandings) give each		
	of you the right to use all the accommodation		
	here only in common with the others in your		
	household, or do they give each of you the		
	exclusive right to the use of a particular part of it?		
	Use in common	1	
	Exclusive use	2	
	Don't know	3	
Q.62	Has the landlord got the right to put in someone	(27)	
	else to live here if one of you leaves?	_	
	Yes	1	
	No Then 14 I have a	2	
	Don't know	3	
12	Has the landlord the right to come	(29)	
Q.63	and live here himself?	(2)	
			7
	Yes No	1	
	Don't know	2	GO TO CHECK
	nou.f whom	3	J
-CK	HOUSEHOLDS OF UNRELATED ADULTS -		+ GO TO Q.65
CHECK	OTHER HOUSEHOLDS		ASK Q.64
- 4	Did you become the tenant at the same time as	(24)	
Q.64	you moved in here or were you already living	(31)	
	here before you became the tenant?		
		_	_
	Became tenant when moved in	1	GO TO Q.65
	Already here when became tenant	2	Ask $(a)&(b)$
	(a) How long were you living here	(33)	
	before you became the tenant?	(23)	
	Less than 6 months	1	
	6 months or more	2	
		£	

	(b)	Was the person who was the tenant before you a relative of yours?		(35)	
		PROMPT Yes	Husband/Wife Father/Mother Brother/Sister Son/Daughter Son/Daughter-in-law Other	1 2 3 4 5 6 7	Ask (c) GO TO Q.65
	(c)	Did you take over the tenancy the death of your relative?	on Yes No	(37) 1 2	Ask (d) GO TO Q.65
	(d)	Did your (RELATIVE) take over the tenancy on the death of a member of family as you did?	• •	(39)	
			Yes No Don't know	1 2 3	
Q.65	Does	the accommodation go with the ent job of anyone on your hous	ehold?	(41)	
	pres	ent job of anyone on your hous	Yes No Don't know	1 2 3	Ask (a)to(c)
	(a)	Do you pay rent or do you get the accommodation free with the job?		(43)	
			Pay rent Free with job Other (SPECIFY)	1 2 3	
	(b)	Would you have the right to stay on in this accommodation if you gave up the job or would you have to leave?		(45)	
		•	Stay on Leave Other (SPECIFY)	1 2 3	
	(c)	Would you be allowed to live somewhere else if you wanted to and still keep the job or do you have to live here?		(47)	
		Allo Has	wed to live elsewhere to live here r (SPECIFY)	1 2 3	GO TO Q.66 GO TO Q.72 GO TO Q.66

				1
Q.66	IF OVER COMMERCIAL PREMISES	OTHERS —		GO TO Q.67
	Are you renting the busines premises here?	8	(49)	
		Yes No	1 2	Ask (a) GO TO Q.67
	(a) Does your accommodation go with the business p	n here remises?	(51)	
		Yes No Don't know	1 2 3	GO TO Q.72 GO TO Q.67
Q. 67	Is your accommodation let be someone who normally lives and expects to come back he the end of the letting, or someone who intends to retichere or by neither of these	here re at by re	(53)	
		Neither of these To live here at end of let To live here on retirement Don't know	1 2 3 4	
e. 68	This may sound silly, but i happen sometimes; does your (understanding) state that accommodation is rented for of a holiday?	agreement the	(55)	
		Yes No	1 2	
Q.69	IF STUDENT(S) IN HOUSEHOLD	OTHERS -		GO TO Q.70
Q	Do you rent this accommodate from your College rather the from a private landlord?	ion an	(57)	
		College Private Landlord	1 2	GO TO Q.71
q. 70	Is the accommodation rented in your name or in the name of a company or business?		(59)	
		Own Name Company/Business Don't know	1 2 3	
Q.71	Does your landlord provide with any personal services, such as cleaning, providing or doing the laundry, or me	g linen,	(61)	
	PROBE	Yes - services only Yes - meals only Yes - services and meals No	1 2 3 4	
		ОС	(63) ③	

Q.72 SHOW CARD E Which of the following describes the type of tenancy or letting that you have?	(65)
Regulated "Controlled" Secure Licence Restricted Contract Shorthold Something else (SPECIFY) Don't know	1 2 3 4 5 6 7 8
Q.73 Have you got a Rent Book?	(67)
Yes, here Yes, kept by landlord or No Don't know	1 2 3 4
	(69)
OFFICE CODE (TENANCY TYPE)	·
	CARD 9
Q.74 Is your rent a Fair Rent registered by the Rent Officer or have you and	(1)
your landlord agreed your rent privately? Yes, Fair Rent While tenant(s) here When previous tenant(s)	GO TO 4.** Aak (a) (PTO)



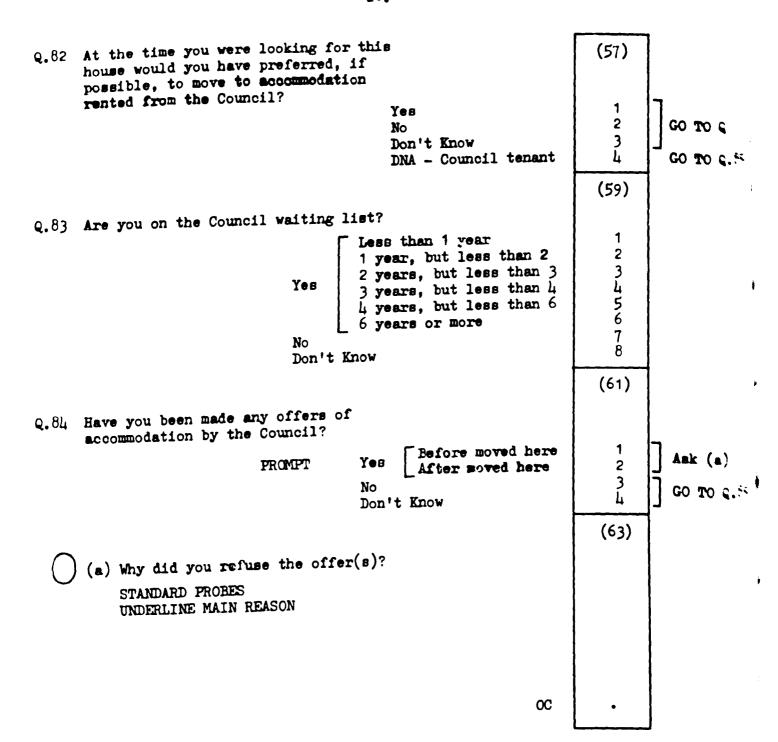


	25.			
HEW I	RENTERS			
Q.79	IF MOVED IN AFTER 1979 OTHERS —			GO TO Q.85
	(a) How did you first find out about this house? CODE FOR FIRST SOURCE ONLY IN COLUMN (a) AND ASK (b)			
	(b) How did you find out about any other accommodation you looked at? CODE SOURCES IN COLUMN (b) AND UNDERLINE CODE FOR MAIN	e		
	SOURCE	(a) (t3-ftt)	(p) (fc-f8)	
	From Estate Agency From Accommodation Agency From landlord's advert in press From landlord's advert elsewhere From contact with previous tenant From friends, relatives or other	01 02 03 04 05	01 02 03 05 05	
	personal contact From present job From Univ/Poly Accomm. Office From other (SPECIFY) None: only looked at this one	06 07 08 09	06 07 08 09 10	
Q. 80	How long had you <u>seriously</u> been looking for somewhere to rent before you found this house?		(50)	
	Less than 1 month 1 month but less than 3 months 3 months but less than 6 months 6 months but less than 1 year 1 year or more		1 2 3 4 5	
Q.81	Did you encounter any difficulties in finding a suitable place to rent?		(52)	
		Yes No	1 2	Ask (a) GO TO Q.82
				·

(a) What was the main difficulty that you had?

OFFICE CODE

(54-55)



INCOME STRESS CONFIDENTIALITY

Q. 85	Looking at this card SHOW CARD F and thinking of your (HoH) individual income before deductions, that is, your own gross income from all sources, including overtime, bonuses and payments and all income such as unemployment and social security benefits, student grants and pensions, can you tell me on which group on the card your income belongs?	(65–66)
	ENTER NUMBER, OR '98' FOR REFUSAL OR '99' FOR DK	} • •
Q. 86	Still looking at the card, can you tell me which group covers the income for all the household?	(68-69)
	ENTER NUMBER, OR '98' FOR REFUSAL OR '99' FOR DK	→・・

Q. 87 Looking at this next card SHOW CARD G do you (HoH) now receive money from any of the sources listed on the card?

1			
CARD G	Yes	No	
State Retirement Pension	1	2	(71)
Family Income Supplement	1	2	(73)
Supplementary Benefit	1	2	(75)
Housing Benefit/Rate Rebate	1	2	(77)
Unemployment Benefit	1	2	(79)

LANDLORDS

- Q.88 STRESS CONFIDENTIALITY OF
 EVERYTHING TENANT HAS SAID
 We are interested in talking to the
 people who own accommodation in our
 sample as well as to the people who
 live in it so we would like to talk
 to your landlord about his policies
 and opinions.
 - (a) (May I just check) does your landlord live in this building?

Yes 1 Ask (t' Don't know 3 Ask (c'

- (b) May I just check his name and exact address?
 ENTER DETAILS AND RING CODE
- (c) Could you give me his name and address (or his agent's name and address if you don't know his)?
 ENTER DETAILS AND RING CODE

LANDLORD	AGENT	CODE	(3)
name address		Landlord only Agent only Landlord & Agent Don't know Refused	12345

(5) 1 2 3 (7) 1 2 3 (9-10)	Ask (a) GO TO Q.90 Ask (b) GO TO Q.90
(12) 1 2 3 4	
(14) 1 2 3	Ask (a)&(b)
(16)	J Q.91
	1 2 3 (7) 1 2 3 (9-10) 1 2 3 4 (14)

	(b) Have you felt under undue pressure to move?		(18)
		Yes No Don't know	1 2 3
Q.91	To which of the groups listed on the card SHOW CARD H do you consider you belong?		(20–21)
		White	01
		West Indian	02
		Indian	03
		Bangladeshi	04
		Pakistani	05
		African	06
		Arab	07
		Other Asian	08
		Chinese	09
		Other	10
		Refusal	11
			END

CONCLUDE INTERVIEW
THANK RESPONDENT
CONFIRM CONFIDENTIALITY
HAND LETTER TO RESPONDENT
COMPLETE BUILDING SCHEDULE

IF 00 IN 1985 LLD NAME IN 1979

•••••	****	• • • • • • • • • • • • • •

(1-3) (5) (7)	HoH Compation Q.19 Year Hoved Q.20 Hitold Code Q.27	(36-42)
(5)	Year Hoved Q.20	,
(7)	Year Hoved Q.20	
(7)		
(7)	3021	
		(144)
	F/Y inf. Q.36	•
(9)		(46)
•	Controlled? Q.37	•
(11)		(48)
1	Rent Status Q.39	•
2		(50 -5 4)
(13)	Ront Q./O (1) &	/,
•	(uni: 22 turiniting)	
(15)	Doub Do t I a la Col	(56)
•	Rent Period Q.40 (ii)	•
(17)		(58)
•	Who pays rates Q.40 (b)	•
(19)		(60)
•	Born? Q.43	•
(21)	,	(62)
•	Resid. L'lord Q.46	•
(23)		(64)
	No	1 2
	No	1234567
	No folialla 1985	5
2	Comparison imposs.	7
(27)	Delladd o	(66)
,	1979 Eurotopez?	1 2
(29-34)	Neither?	3
		END
	(11) 1 2 (13) (15) (17) (19) (21) (23) (25) 1 2 (27)	(11) 1 Rent Status Q.39 2 (13) Rent Q.10 (1) £ (Ref: 9s;Lk.30s;NF:7s) (15) Rent Period Q.40 (11) (17) Who pays rates Q.40 (b) (19) Born? Q.43 (21) Resid. L'lord Q.46 (23) Change New L'ld Yes (25) No detells 1379 10 detells 1379 10 detells 1379 10 detells 1379 10 detells 1379 11 Relative? 1979 Engloyer? Noticion?

CONFIDENTIAL

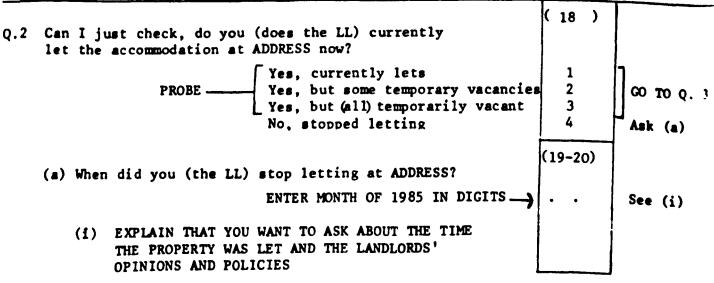
University of Sheffield Department of Town & Regional Planning 6 Claremont Place, Sheffield S10 2TB (0742) 78555 x 6303/6180

PRIVATE RENTED SECTOR RESURVI	EY, 1985 LAN	NDLORD QUE	STIONNAIRE
		CARD 1	
		(1 - 14)]
ADDRESS OF SAMPLE PROPERTY	Landlord Number		
	Property Address Number		
LANDLORD	Landlord Interviewed in 1980?		
	Area Status Of Property		
AGENT	Total addresses in sample area		
	Total addresses in whole sample		
NTERVIEWER CHECK AND CODE		(15)	
•	erview is with landlord erview is with agent	1 2	See (i)
(i) IF THIS IS A FOLLOW U	P AFTER INITIAL INTERVIEW	(16)	GO TO Q.1
	Follow up with landlord Follow up with agent	1 2	GO TO Q.NOS
INT RODUCT	TION AND RESPONSIBILITIES	(17)	
IT. AND ASK Could you p	Y, REFERRING TO LETTER ABOUT lease confirm that you are, owner (managing agent) of		
	Owner Joint Owner Effective Owner	1 2 3 4 5 6. 7	GO TO Q.2
	Managing Agent Trustee	5	ħ
	Previous Owner Previous Agent		GO TO CHECK
	Other (SPECIFY) Never Owned/	8	ON PAGE 2
	managed	9	

CHECK IF NOT CURRENT OWNER/AGENT, PROBE AND ESTABLISH IF ANY (PREVIOUS) CONNECTION WITH ADDRESS. TRY AND ESTABLISH ADDRESS OF CURRENT OWNER OR AGENT. REMEMBER THAT S/HE MAY HAVE RECENTLY MOVED FROM CONTACT ADDRESS ON QUOTA SHEET.

CODE UP DETAILS OBTAINED BELOW, RINGING CODE AND ENTERING DATE OF

Contact	was previous owner but has sold to:		M	D	3	'R	
	owner occupier (incl. sitting tenant) City Council/Housing Association	1	•	•	8	•	CONCLUDE A
	another landlord	2 3	•	•	0	•	CONTACT OF
	other/DK	4	•	•	8	•	ENTER DETA
Contact	was previous agent but:						CONTACT OF
	landlord now manages ADDRESS	5		•	8	•	ENTER DETAI
	new agent manages ADDRESS landlord sold ADDRESS: CODE AS FOR OWNER	6	•	•	8	•	CONCLUDE AN
Non-ager	nt contact has no connection with ADDRESS	7					GET DETAILS PREV. OCCUP
Agent has never managed ADDRESS							CONCLUDE CONCLUDE
DETAILS	AS RELEVANT:						
						ĺ	



AGENTS-

60 TO Q.4

or do you use an agent? Uses a man Managed fo		•	or	1	60 :
relative	2	GO :			
Does not u	3	CO .			
SHOW CARD A Looking at this card, can whoITEM, you or the agent (land			Both		
Collects the rent	1	2	3	١.	(22
Fixes the rent (Excl. Rent Officer)) 1	2	3		(23
Selects tenants Decides whether to relet if	1	2	3	·	(24
	1	2	3		(25
there is a vacancy Decides on minor repairs and	_			ļ	1
Decides on minor repairs and maintenance Decides on major repairs and	1	2	3		(26
Decides on minor repairs and maintenance	1	2 2	3		(26

NTERVIEWER CHECK WHOM YOU ARE INTERVIEWING:

IF INTERVIEWING LANDLORD

(i) SAY: I would like to ask you the questions about ADDRESS and about your opinions and policies as a landlord, but if you think only your agent could answer any particular question, please say so.

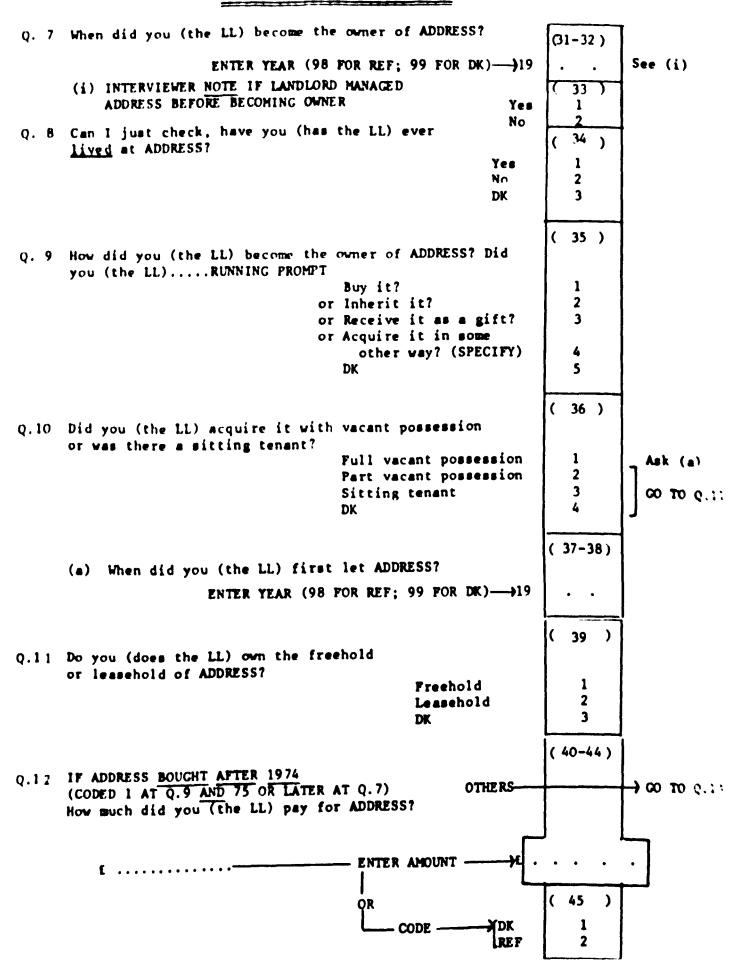
CET DETAILS OF (CURRENT) AGENT AND THEN GO TO Q.7. RING QUESTION NUMBER OF ANY QUESTION(S) LANDLORD WANTS AGENT TO ANSWER

(ii) SAY: I would like to ask you the questions about ADDRESS and about your client's opinions and policies as a landlord, but if you think that only your client could answer any particular questions, please say so.

CET DETAILS OF LANDLORD/CONFIRM DETAILS OF LANDLORD ON QUOTA SHEET AND THEN GO TO Q.7. RING QUESTION NUMBER OF ANY QUESTIONS(S) AGENT WANTS LANDLORD TO ANSWER.

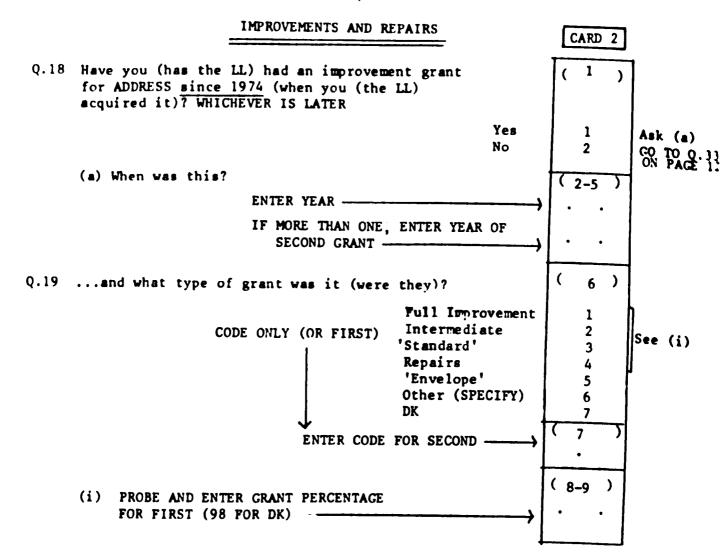
	_		
DETAILS	AS	RELEVANT:	
10			
1			
ŧ.			4

ACQUISITION AND INVESTMENT



					ı
Q.13	IF BOUCHT ADDRESS (CODED 1 AT Q.9) SHOW CARD B Which one of the statements card best describes your (the LL's) rea acquiring ADDRESS in DATE AT Q.7)		(46-47	7)	+G O TO Q.15
	As an investment for capital growth As an investment to get rent for inco For both capital growth and income or To live in (at sometime) For a relative or friend For an employee Incidental to another transaction Charitable reasons As a liability Something else (SPECIFY) DO NOT RING	ome or pension pension	01 02 03 04 05 06 07 08 09)	CO TO Q.14 Ask (a) CO TO Q.15
	(a) Which was the more important?	Capital growth Rent income Equal	1 2 3		
Q.14	(May I just check) at the time you (the the property did you (the LL) buy ADDRESS with the intention of continuing let it or did you (the LL) buy it to eve sell with vacant possession for capital	to ntually	(49)	
		Continue to let Sell vacant Both Other (SPECIFY)	1 2 3 4		
Q.15	Thinking about ADDRESS today, do you (do the LL) regard it as a liability or in s other way?	es Ome	(50)	
		iability ome other way	1 2		

		•		
Q.16	SHOW CARD B (Apart from being a liability.) Thinking about ADDRESS at this card (again), which one of the best describes how (else) you (the LAS an investment for capital grow As an investment to get rent for For both capital growth and income To live in (at sometime) Providing accommodation for a relational providing accommodation for an end Incidental to another transaction (Only) as a liability Something else (SPECIFY) DO NOT Response to the service of the servi	th income or pension e or pension ative or friend ployee	01 02 03 04 05 06 07 08 09) CO TO Q.174 Ask (a) GO TO Q.174
			(53	7]
Q.17A	(a) Which is the more important? How far from ADDRESS do you (does th	Capital growth Rent income Equal e LL) Live? Less than 1 mile 1-5 miles 6-20 miles 21-100 miles Over 100 Abroad	1 2 3	
		,,,,,,,,,,,,,,,,,,,,,,,,,,,,,,,,,,,,,,,		
			(55-56)
Q.17B	and how often do you (does the LL visit ADDRESS?	Never Less than one a year About every year	03	
		Twice a year	04 05	
		Several times a year	05	<u> </u>
		About monthly Fortnightly	07	
		Weekly	08	
		It varies	C9	
		Other (SPECIFY)	10	
			L	



TO ALL WHO HAVE HAD GRANT(S) SAY:

I should like to talk to you first about the work carried out with the grant(s) and then, later on, about anything else done after the grant.

- Q.20 SHOW CARD C AND GO THROUGH EACH ITEM ASKING:
 - (a) Was ..ITEM.. in ADDRESS in 1974 (when you (the LL) acquired it)? WHICHEVER IS LATER.

 CODE IN COL A OF GRID ON PAGE 8
 - (b) ASK IF EACH ITEM HAS BEEN INSTALLED OR DONE (OR REPLACED) SINCE 1974 (DATE ADDRESS ACQUIRED). CODE IN COL B.
 - (c) FOR EACH ITEM INSTALLED OR DONE ASK IF WORK WAS DONE BEFORE THE GRANT, AS PART OF THE GRANT, OR LATER. CODE IN COL C.
- Q.21 I would like to go on and ask about any repairs which were done as part of the grant work.

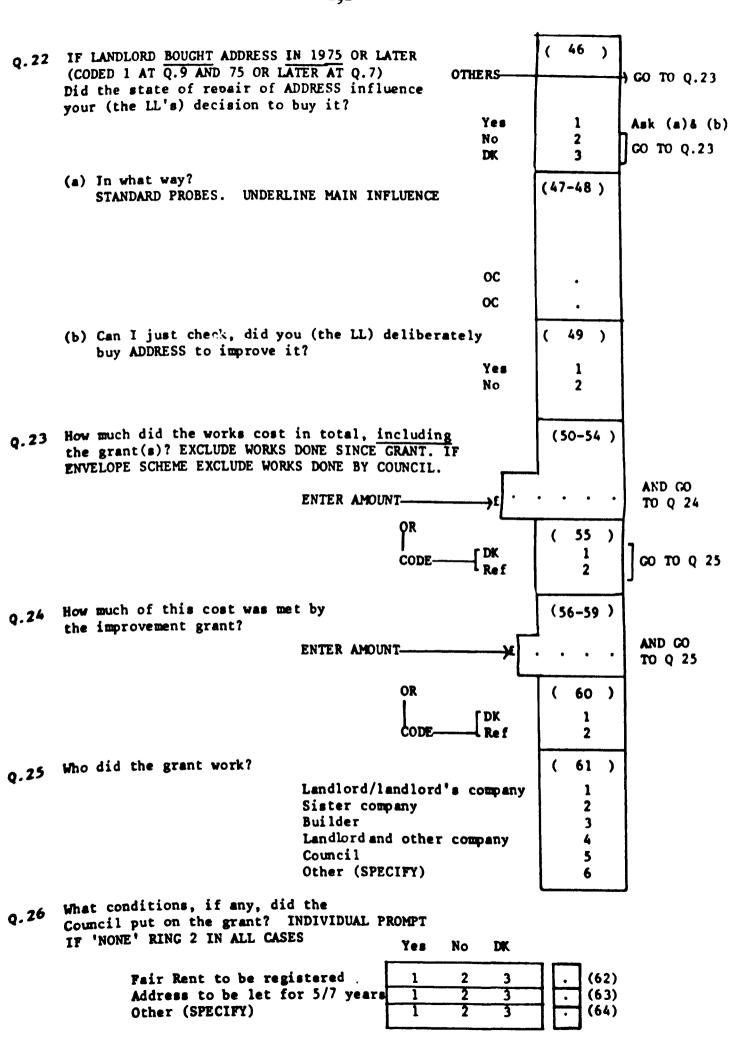
 SHOW CARD D AND GO THROUGH EACE: ITEM ASKING IF WORK WAS DONE IF NO WORK DONE RING CODE 1 IN COL D

 IF WORK DONE ENTER CODE FROM CARD DESCRIBING BIGGEST JOB DONE CHECK IF QUOTA SHEET INDICATES ENVELOPING SCHEME AND CODE IN COL E

	4	A	В			С		
Q.20 CARD C		SENT 1974 No	DO SIN Yes	CE	DONE Before			PUNCHER
Bath/shower - in bathroom	1	2	1	2	1	2	3	(10-12)
Inside WC	1	2	1	2	1	2	3	(13-15)
Wash hand basin	1	2	1	2	1	2	3	(16-18)
Kitchen sink	1	2	1	2	1	2	3	(19-21)
Fitted kitchen units	1	2	1	2.	1	2	3	(22-24)
Hot water system	1	2	1	2	1	2	3	(25-27)
Central heating	1	2	1	2	i	2	3	(28-30)
							ос	.(31)
					1			

		D	E				
Q.21 CARD D	DO	NE?	ENVEI SCHE				
	RING 1	Yes ENTER CODE FROM CARD FOR TYPE OF WORK	٧٠٠				
Chimneys	1	•	1	2			(32-33)
Roof	1	•			•		(34)
Gutters	1	•					(35)
External Walls	1	•	•				(36)
Window Frames	1	•					(37)
Damp proof course	1	•				H	(38)
Plaster	1	•					(39)
Wiring	1	•	•			\square	(40)
Staircase	1	•				H	(41)
Floor timbers	1	•				H	(42)
Internal doors	1	•				H	(43)
External doors	1	•	•			H	(44)
					ОС		(45)

INTERVIEWER MAKE NOTES ON ANY OTHER REPAIRS MENTIONED WHICH WERE DONE WITH THE GRANT



Q.27 Thinking back to the time you (the LL) decided to do the work with the grant, would you (the LL) have been able to manage to do it INDIVIDUAL PROMPT

	Yes All	Yes Most	Yes, Some	No	DK	
Without a grant?	1	2	3	4	5	(65)
With only half the grant you (the LL) got?	1	2	3	4	5	(66)

Q.28 SHOW CARD E I'm going to read out some of the reasons landlords can have for improving their property. Looking at this card Can you tell me how important each reason was for you (for the LL) when ADDRESS was improved?

READ OUT THE REASONS LISTED BELOW IN TURN AND CODE

To get capital appreciation		Very Imp't	Imp't	Neither Imp't nor unimp't	Unimp't	Very Unimp't	Irrelevant		
To stop fabric deteriorating To increase rent 1 2 3 4 5 6 To create building work for landlord (incl l'ld's firm) To respond to tenant's needs To respond to tenant pressure 1 2 3 4 5 6 To respond to tenant pressure 1 2 3 4 5 6 To respond to tenant pressure 1 2 3 4 5 6 To respond to tenant pressure 1 2 3 4 5 6 To respond to tenant pressure 1 2 3 4 5 6 To respond to tenant pressure 1 2 3 4 5 6 To respond to tenant pressure 1 2 3 4 5 6 To respond to tenant pressure 1 2 3 4 5 6 To respond to tenant pressure 1 2 3 4 5 6 To respond to tenant pressure 1 2 3 4 5 6 To respond to tenant pressure 1 2 3 4 5 6 To respond to tenant pressure 1 2 3 4 5 6 To respond to tenant's needs To respond to tenant's needs 1 2 3 4 5 6 To respond to tenant's needs To respond to tenant's needs 1 2 3 4 5 6 To respond to tenant's needs To respond to tenant's n	To get capital appreciation	1	2	3	4	5	6		(67
To increase rent To create building work for landlord (incl l'ld's firm) To respond to tenant's needs To respond to tenant pressure To respond to tenant pressure To respond to tenant pressure To respond to tenant pressure To respond to tenant pressure To respond to tenant pressure To respond to tenant pressure To respond to tenant pressure To respond to tenant pressure To respond to tenant's needs To respond to tenant's form To respond to tenant's needs To respond to tenant's form To respond to tenant's needs To respond to tenant's form To respond to tenant's needs To respond to tenant's form To respond to tenant's form To respond to tenant's form To respond to tenant's form To respond to tenant's form To respond to tenant's form To respond to tenant's form To respond to tenant's form To respond to tenant's form To respond to tenant's form To respond to tenant's fo	To reduce repair costs	1	2	3	4	5	6		(68
To create building work for landlord (incl l'ld's firm) To respond to tenant's needs To respond to tenant pressure 1 2 3 4 5 6 To respond to tenant pressure 1 2 3 4 5 6 To respond to tenant pressure 1 2 3 4 5 6 To respond to tenant pressure 1 2 3 4 5 6 To respond to tenant pressure 1 2 3 4 5 6 To respond to tenant pressure 1 2 3 4 5 6 To respond to tenant's needs 1 2 3 4 5 6 To respond to tenant's needs 1 2 3 4 5 6 To respond to tenant's needs 1 2 3 4 5 6 To respond to tenant's needs 1 2 3 4 5 6 To respond to tenant's needs To respond to tenant's needs To respond to tenant's needs To respond to tenant's needs 1 2 3 4 5 6 To respond to tenant's needs To respond	To stop fabric deteriorating	1	2	3	4	5	6	1	(69
landlord (incl 1'ld's firm) To respond to tenant's needs To respond to tenant pressure To respond to tenant pressure 1 2 3 4 5 6 (73 Because property is in an improvement 1 2 3 4 5 6 Because of persuasion by Council 1 2 3 4 5 6 (75) Because of pressure by Council 1 2 3 4 5 6 (76) Because of legal threat by Council 1 2 3 4 5 6 (77) Because of notice served by Council 1 2 3 4 5 6 (78) SHOW CARD F Which of the statements on the card best describes how satisfied you are (the LL is) with the READ OUT (i) and (ii) (i) rental return from the expenditure on improvement and repairs? CODE AT (i) (ii) and with the overall return, that is from rents and the increase in the value of the property? CODE AT (ii). Very satisfied Neither satisfied Neither satisfied Neither satisfied Dissatisfied 5 5	To increase rent	1	2	3	4	5	6	1	-
To respond to tenant pressure To respond to tenant pressure Because property is in an improvement Because of persuasion by Council Because of pressure by Council Because of legal threat by Council Because of notice served by Council The course of notice served by Council The co		1	2	3	4	5	6		(71
Because property is in an improvement 1 2 3 4 5 6 Because of persuasion by Council 1 2 3 4 5 6 Because of pressure by Council 1 2 3 4 5 6 Because of legal threat by Council 1 2 3 4 5 6 Because of notice served by Council 1 2 3 4 5 6 GHOW CARD F Which of the statements on the card best describes how satisfied you are (the LL is) with the READ OUT (i) and (ii) (i) rental return from the expenditure on improvement and repairs? CODE AT (i) (ii) and with the overall return, that is from rents and the increase in the value of the property? CODE AT (ii). Very satisfied 2 2 Neither satisfied 3 3 nor dissatisfied 4 4 Dissatisfied 5 5	To respond to tenant's needs	1	2	3	4	5	6		(72
Because of persuasion by Council Because of pressure by Council Because of legal threat by Council Because of notice served by Council CARD F Which of the statements on the card best describes how satisfied you are (the LL is) with the BEAD OUT (i) and (ii) (i) rental return from the expenditure on improvement and repairs? CODE AT (i) (ii) and with the overall return, that is from rents and the increase in the value of the property? CODE AT (ii). Very satisfied Neither satisfied Neither satisfied No dissatisfied Dissatisfied Dissatisfied Satisfied Dissatisfied Satisfied Dissatisfied Satisfied	To respond to tenant pressure	1	2	3	4	5	6		(73
Because of persuasion by Council Because of pressure by Council Because of legal threat by Council Because of notice served by Council Because of notice served by Council CARD F Which of the statements on the card best describes how satisfied you are (the LL is) with the WEAD OUT (i) and (ii) (i) rental return from the expenditure on improvement and repairs? CODE AT (i) (ii) and with the overall return, that is from rents and the increase in the value of the property? CODE AT (ii). Very satisfied Neither satisfied Neither satisfied Dissatisfied 1 1 Satisfied Neither satisfied Dissatisfied 5 5		1	2	3	4	5	6		(74
Because of legal threat by Council Because of notice served by Council CHON CARD F Which of the statements on the card best describes how satisfied you are (the LL is) with the READ OUT (i) and (ii) (i) rental return from the expenditure on improvement and repairs? CODE AT (i) (ii) and with the overall return, that is from rents and the increase in the value of the property? CODE AT (ii). Very satisfied Neither satisfied Neither satisfied The property of the property? CODE AT (ii) Satisfied Neither satisfied Neither satisfied Dissatisfied The property of the property? CODE AT (ii) Satisfied Neither satisfied The property of the property of the property? CODE AT (ii) Satisfied Neither satisfied The property of the property of the property? CODE AT (ii) Satisfied Neither satisfied The property of the property of the property? CODE AT (ii) Satisfied Neither satisfied The property of the property of the property? CODE AT (ii) Satisfied Neither satisfied The property of the property of the property? CODE AT (ii) Satisfied Neither satisfied The property of the property of the property? The property of the property of the property? CODE AT (ii) Satisfied Neither satisfied The property of the		1	2	3	4	5	6		(75
Because of notice served by Council Because of notice served by Council CHON CARD F Which of the statements on the card best describes how satisfied you are (the LL is) with the READ OUT (i) and (ii) (i) rental return from the expenditure on improvement and repairs? CODE AT (i) (ii) and with the overall return, that is from rents and the increase in the value of the property? CODE AT (ii). Very satisfied Neither satisfied Noither satisfied Dissatisfied 1 1 2 3 4 4 4 Dissatisfied 5 78 78 78 78 78 78 78 78 78	Because of pressure by Council	1	2	3	4	5	6		(76
SHOW CARD F Which of the statements on the card best describes how satisfied you are (the LL is) with the SEAD OUT (i) and (ii) (i) rental return from the expenditure on improvement and repairs? CODE AT (i) (ii) and with the overall return, that is from rents and the increase in the value of the property? CODE AT (ii). Very satisfied 2 2 Neither satisfied 3 3 nor dissatisfied 4 4 Dissatisfied 5 5	Because of legal threat by Council	1			4				(77
SHOW CARD F Which of the statements on the card best describes how satisfied you are (the LL is) with the READ OUT (i) and (ii) (i) rental return from the expenditure on improvement and repairs? CODE AT (i) (ii) and with the overall return, that is from rents and the increase in the value of the property? CODE AT (ii). Very satisfied Satisfied Neither satisfied The property? Code AT (ii) and the increase in the value of the property? Satisfied Dissatisfied The property is a property in the property? Code AT (ii) and the property? Code AT (ii) and the property? Satisfied Dissatisfied The property is a property in the property? Code AT (ii) and (iii) and (iii) and (iii) and (iii) and (iii) and (iii) a	Because of notice served by Council	1	2	3	4	5	6		(78)
Satisfied 2 2 Neither satisfied 3 3 nor dissatisfied 4 4 Dissatisfied 5 5	describes how satisfied you are (the LL READ OUT (i) and (ii) (i) rental return from the expendit and repairs? CODE AT (i) (ii) and with the overall return, the and the increase in the value of the control of the c	is) ure at i	wit on s f	h the impro	vez ent	ent			
Neither satisfied 3 3 nor dissatisfied 4 4 Dissatisfied 5 5	CODE AT (11).				ed		-	- 1	
nor dissatisfied 4 4 4 Dissatisfied 5 5					a fi	e d			
		no	r d	issat	isf				
						ed.			5

Q.29

-11-Q.30 Why did you (the LL) decide to do this work when it was done rather than earlier? CODE ALL THAT APPLY. ENTER CODE FOR MOST IMPORTANT. CARD 3 OR NOTE IF MOST IMPORTANT IS 'OTHER'. Only just acquired property (1)Grants just increased 2 (2) Grant not available before (3) Address not part of improvit (4)area before Pressure from tenant (5) Pressure from council 6 (6)LL's financial situation (7)Address became vacant 8 (8) Other (SPECIFY) (9) CODE FOR MOST IMPORTANT (10)When the work with the grant was done, Q.31 11) was ADDRESS vacant? Yes, vacant before decided to do work Yes, tenant permanently decanted by landlord PROBE FULLY 2 Yes, tenant temporarily decanted by landlord 3 Yes, tenant made own temporary arrangements 4 Yes, tenant moved out permanently 5 No, occupied during work 6 (Can I just check), the Council sometimes asks Q.3212 landlords to carry out repairs and improvements. Had the Council asked you (the LL) to do the grant work at ADDRESS we've been talking about? Yes, asked current landlord Ask (a) & (b) No. but had asked previous landlord 2 PROBE FULLY 3 No. not asked CO TO Q.34 DK (13-14)(a) What did (had) the Council do(ne)? OC OC (b) Did they serve (had they served) 15 any written notices? Yes 1 See (i)

(i) GET AS FULL A DESCRIPTION AS POSSIBLE

AND GO TO Q. 34

No

DK

OC

2

3

16) GO TO Q.34

^	THE THE		mo	^	2/
U	THERS	, 60	10	V	٠, ٧

SAY: I'd like to talk to you about any improvements carried out at ADDRESS and about anything that's needed there now.

SHOW CARD C AND GO THROUGH EACH ITEM ASKING:

- (a) Was ..ITEM.. in ADDRESS in 1974 (when you (the LL) acquired it)? WHICHEVER IS LATER
 CODE IN COL A OF GRID
- (b) ASK IF EACH ITEM HAS BEEN INSTALLED OR DONE (OR REPLACED) SINCE 1974 (DATE ADDRESS ACQUIRED) CODE IN COL B
- (c) FOR EACH ITEM INSTALLED OR DONE (OR REPLACED)
 ASK DATE DONE.
 CODE IN COL C
- (d) FOR EACH ITEM NOT IN ADDRESS IN 1974 (DATE ADDRESS ACQUIRED) AND NOT INSTALLED ETC SINCE,
 ASK IF LANDLORD INTENDS INSTALLING OR DOING IT IN THE NEXT TWO YEARS
 CODE IN COL D

Q.33		PRESE	A B PRESENT IN INSTALLED/ "1974" DONE SINCE		LLED/	C YEAR	D INTEND TO DO IT			
	CARD C	Yes	No	Yes	No		Yes No		PUNCHER	
-										(17-21)
1,	Bath/Shower (in bathroom)	1,	2	1	2		1 2			(22-26)
2	Inside WC	li	2	ī	2		1 2			(27-31)
3	Wash hand basin	1	2	1	2		1 2		1111	(32-36)
4	Kitchen sink	1	2	1	2		1 2	-		
5	Fitted kitchen units	1	2	1	2		1 2		1 1 1	(37-41)
6	Hot water system	1	2	1	2		1 2			(42-46)
17	Central heating	1 1	2	1	2	<u> </u>	1 2		 	(47-51)

-12

IF HAS NOT HAD GRANT SEE (i)

IF HAS HAD GRANT SEE (ii)

- (i) SAY: I'd now like to talk to you about repairs carried out at ADDRESS since 1974 (since you (the LL acquired it)? WHICHEVER IS LATER
- (ii) SAY: I'd now like to talk to you about any repairs carried out at ADDRESS since you (the LL) had the grant.

SHOW CARD D AND GO THROUGH EACH ITEM ASKING

- (a) IF WORK WAS DONE.

 IF NO WORK DONE RING CODE 1 IN COL A OF GRID

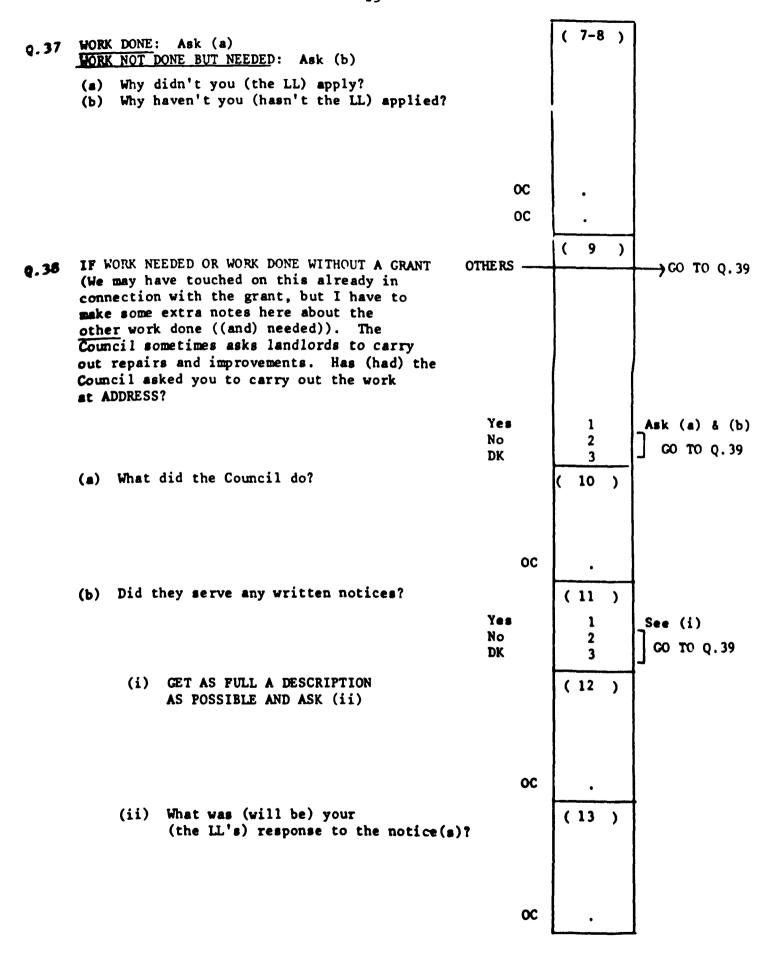
 IF WORK DONE ENTER CODE FROM CARD DESCRIBING BIGGEST

 JOB DONE IN COL A OF GRID
- (b) IF WORK DONE ASK DATE (OF BIGGEST JOB) ENTER IN COL B
- (c) ASK FOR EACH ITEM IF (FURTHER) WORK NEEDS DOING NOW. CODE IN COL C
- (d) IF NEEDS DOING ASK IF LANDLORD INTENDS DOING IT IN NEXT TWO YEARS. CODE IN COL D

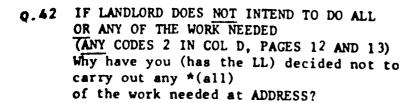
Q.34		A DONE	B YEAR		C MORE NEEDED	D INTEND TO DO IT			CARD 4	
CARD D	No	Yes		No	Yes	Yes No	,			(1- 5)
	RING 1	ENTER CODE		RING 1	ENTER CODE		/>			(6-10)
		FOR TYPE OF WORK			FROM CARD					(11-15)
	·		·				1///>	ļ	1 1 1	(16-20)
Chimneys	1	•		1	•	1 2				(21-25)
Roof	1	•		1	•	1 2	Y///	┟──	 	
Gutters	1	•		1	•	1 2	1//>	L		(26-30)
External walls	1	•		1	•	1 2	///			(31-35)
Window frames	1	•		1	•	1 2			 	
Damp proof course	1	•		1	•	1 2		<u> </u>		(36-40)
Plaster	l			1	•	1 2	\\\\\\\\\\\\\\\\\\\\\\\\\\\\\\\\\\\\\\			(41-45)
Wiring	1	•		1		1 2				
Staircase	I			<u>I</u>	•	1 2				(46-50)
Floor timbers	1			1		1 2				(51-55)
Internal doors	1			1	•	1 2			 	
External doors	1			1		1 2				(56-60)

CARD 5

		Chad 3	
Q. 35	IF WORK DONE WITHOUT A GRANT: ASK (a) (CODED 1 IN COL B, PAGE 12 OR GREATER THAN 1.	(1)	ר ד
	COL A PAGE 13) IF NO WORK DONE WITHOUT A GRANT, BUT WORK NEEDED: ASK (b) (CODED 2 IN COL B, PAGE 12 AND 1 IN COL A PAGE 13 & ANY AMENITIE: 1 TO 6 MISSING PAGE 12 OR CODED 2 OR MORE IN COL C, PAGE 13)	1 .	
	OTHERS (NO WORK DONE (SINCE GRANT) AND NONE NEEDED)		m = 0 = 1
	(a) Did you (the LL) consider applying for an (another) improvement grant to do the work at ADDRESS we've just talked about?		100 TO Q.30
	(b) Have you (has the LL) considered applying for an (another) improvement grant to do the work that's needed at ADDRESS?		
	Yes applied Yes, but only considered PROMPT No, but heard of them No. not heard of them Didn't know could apply for 2nd grant DK	1 2 3 4 5	CO TO Q. 3.
	How far did you (the LL) get with the application? PROBE, RECORD ANSWER AND ASK (a) BELOW	(2)	1
	(a) Can I just check, did the Council award the grant? Yes No (i) WORK DONE: ASK (b) WORK NOT DONE, BUT NEEDED: ASK (c) (b) Why was the work done without grant in the end? (c) Why didn't the work go ahead?	3) 1 2 4-5)	See (i) Ask (d)
-	NOW CO TO Q.38 (d) Why was the application turned down? (6)	
<u>k</u>	юм со то Q. 38		



				<u> </u>		ר		
Q.39	IF WORK NEEDED AT ADDRESS I.E. AMENITIES REPAIRS NEEDED (ANY OF AMENITIES 1 TO 6 PAGE 12 'MISSING' OR ANY OF COL C ON PAGE 2 OR MORE) OTHERS (NO	ON GRI E 13 C	D ON ODED	(14))CO	TO Q. PAGE	44
	AND IF LANDLORD INTENDS TO DO ANY OF THI (ANY CODES 1 IN COL D, PAGE 12 OR COL D,	S WORK	3) OTHER	(DO	NOT	1	TO Q.	
	Why haven't you (hasn't the LL) done all the work needed at ADDRESS up till now?	*(any	of)	INI	(עאט	ľ	•	-
	* READ OUT : 'all' IF DONE WORK IN PAST 'any' IF NO WORK DONE IN PA	ST						
	<u> </u>				;			
			ос					
				(15)			
Q.40	Just to check, what has made you (the LL) decide to do the work in the next two year	rs?						
			oc					
		hahila		(16				
Q.41	Do you think it would be financially wort for you (the LL) to carry out the work that's needed to ADDRESS?	nwnlie			,			
	fuer a macada co managa.	Yes No		1 2 3	ļ			
		DK	(SPECIFY)	1				
				1				



* READ OUT: 'all' IF INTENDS TO DO SOME WORK 'any' IF INTENDS DOING NO WORK

(17 OTHERS-OC (18 OC

) CO TO Q.44

Q.43 What would encourage you (the LL) to carry out the work needed at ADDRESS?

PROBE FULLY AND UNDERLINE MOST IMPORTANT

CURRENT LETTINGS

Q.44	(Can I just check,) is ADDRESS currently let? PROMPT	CARD 6]
	No, vacant Yes, let to one household Yes, let to separate households	1 2 3	
Q.45	When did the (last) tenancy commence?	(2-5)	
	ENTER DATE OF 94 FOR DK —		See (i)

INTERVIEWER CHECK:

CURRENT LETTING(S) AT ADDRESS — EXPLAIN THAT YOU WANT TO ASK ABOUT THE CURRENT LETTING

IF MORE THAN ONE LETTING AT ADDRESS-ASK RESPONDENT TO SAY IF ANSWERS ARE SAME FOR ALL LETTINGS. IF NOT MAKE NOTES TO

LEFT OF COL A OF GRID ON PAGE 19
EXPLAIN THAT YOU WANT TO TALK ABOUT THE
LAST (IMMEDIATELY PAST) LETTING

- Q.46 Is it (was it) let unfurnished or furnished?
- Q.47 Did the tenant have a written agreement or only a verbal understanding at the start of the tenancy?

 CODE AND ASK (a). Has (did) the tenant (have) a Rent Book?
- Q.48 Is (was) the letting for a fixed period of time only?
 - IF FIXED PERIOD ASK (a) How long is (was) the fixed term?
 (b) Is it (was it) renewable?
- IF NOT FIXED PERIOD ASK (c) Is rent paid weekly?
 Q.49 Is (was) the tenant a relative or employee of yours (the LL's)?
- Q.50 IF EMPLOYEE (OTHERS GO TO Q.51) Ask:

 Would the tenant have (had) the
 right to stay on in the letting if
 the job was given up?
- Q.51 SHOW CARD G Some landlords let on quite specific agreements. Which, if any, of the agreements do (did) you (the LL) have with the tenant?
- Q.52 Is (was) the rent charged a Fair Rent registered by the Rent Officer or have (had) you (the LL) and the tenant agreed the rent privately?
- CHECK IF LETTING IS (WAS) SHORTHOLD THAT PERIOD OF SHORTHOLD IS CODED AT Q.48(a). IF NOT ASK: What is (was) the period of the shorthold? CODE AT Q.48(a).

			<u></u>	
		COL A CURRENT/OR IMMEDIATE PAST LETTING	COL B LAST LETTING	COL C FUTURE LETTING
Q.46	Unfurnished Furnished	(6)	(2 o) 1 2	(24) 1 2
Q.47	Verbal Understanding Written Agreement	(7) 1 2		
	(a) Rent Book No Rent Book	1 2		
Q.48	Fixed Period Not Fixed Period DK	(%) 1 (a) 2 (c) 3	(1)	
	(a) Length MONTHS			
	(b) Renewable Yes	(13) 1 2 (14)		
	(c) Rent Paid Yes Weekly No	1 2		
2,49	Relative Employee Neither	(5) 1 2 (a) 3		
3.50	(a) Right to stay on No right to stay on	1 2		
	CARD G	(17-18)	(21-22)	(32-3P)
9.51	Regulated Tenancy covered by the Rent Acts Licence or Non Exclusive	01	01	01
	Occupation Agreement Shorthold Tenancy Let until needed for	02 03	02 03	02 03
	retirement Absent Owner Occupier Accommodation Tied to a Job	04 05 06	04 05 06	04 05 06
	Accommodation Tied to a Business Some other agreement (SPECIFY)	07 08	07 08	07 08
	Confused Don't know Refused	09 10 11	09 10 11	09 10 11
3,52	Fair Rent Privately Agreed DNA Rent Free	(1 9) 1 2 3	(23) 1 2 3	(27) 1 2 3

PAST LETTINGS

Q.53 Was the current (the immediate past) tenant living at ADDRESS in 1979 (on the date you (the LL) acquired it)? WHICHEVER IS LATER

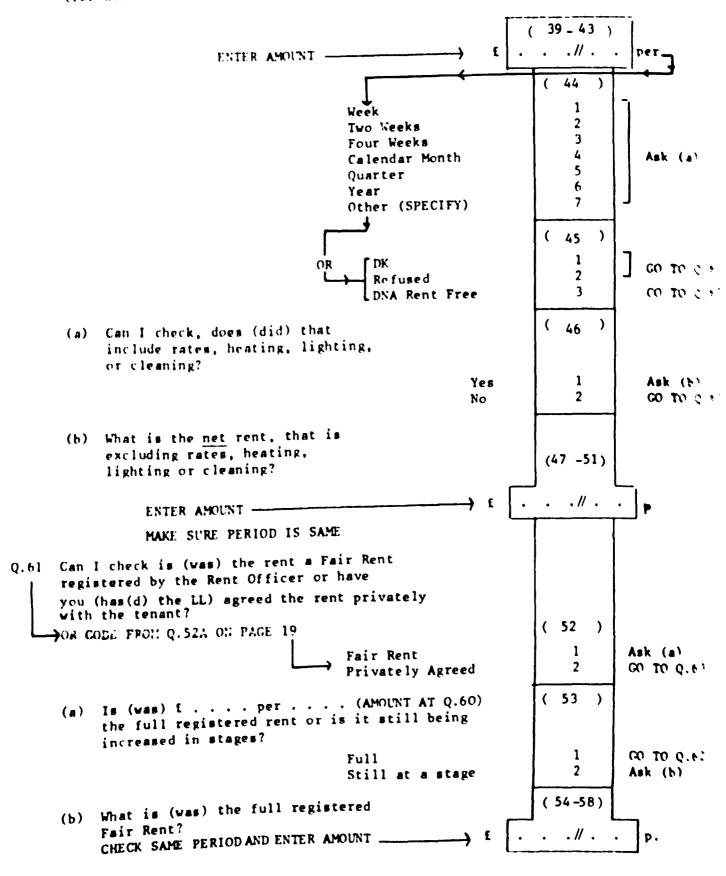
	WHICHEV	ER IS LATER			
				(28)	7
			Yes	1	00 TO 9.60
			No DK	2 3	00 TO Q. C.
0.5	1 P AC(1)	then Abbrece Appen 1070			1 00 10 6.2
Q.54	•	IRED ADDRESS AFTER 1979 80 OR LATER AT Q.7)	OTHERS	(29)) co 10 c
	acquire	heck did you (the LL) ADDPESS with a tenant or with vacant por	ssession?		
			Sitting Tenant Vacant Possession DK	1 2 3	CO TO 0.50 . Ask (a)
	bee eve fir	the current tenant in living at ADDRESS or since you (the LL) rst let it after quiring it?		(30)	
		Yes, has been the tenan No, there was a previou		1 2	00 TO 0.60 00 TO 0.44
Q.55	(a) SAY	I want to ask you some		(31-32	1
	(b) SAY	about the tenancy at AD I want to ask you some about the tenancy at AD	questi ons		
	(c) SAY	you (the LL) acquired in I want to ask you some about the tenancy at AD you (the LL) first let	questions DRESS when		
	PAGE 19	WER REPEAT QUESTIONS 46, USING PAST TENSE AND CODE PAGE 19 THEN GO TO Q.56 BI	ANSWERS IN COL B OF		
Q.56	FROM COL I see the different with ther STANDARD	st you (the LL) let on a cagreement now compared Why is this?	FFERENT OTHERS		¢co to e ·
	CHAPATA				
			oc		
			ос		
				L	

Q.57	How long was ADDRESS vacant between the last tenant leaving and the current tenant moving in?			7	33-3	4)	
	ENTER NUMBER OF MONTHS		→				See (i)
	(i) IF 1 MONTH OR MORE OTHERS ————————————————————————————————————			(35)	- →co то Q.58
	Modernisation Repairs Decoration Between student academic year Problem finding tenant Other (SPECIFY)				1 2 3 4 5		
Q.58	How did you find the <u>current</u> tenant? Agency Waiting List Student Accommodation Office Friend/Relative Advert in press Other advert Other (SPECIFY)			(36 1 2 3 4 5 6)	
Q.59	Did you have any difficulty finding the tenant?	Yes No		(37 1 2)	Ask (a) GO TO Q.60
	(a) What was the difficulty?			(38)	4.40
			ос		•		

RENTS

STRESS CONFIDENTIALITY

Q.60 What is (was) the rent at ADDRESS (for all lettings)?



1.62	When was the rent (last) registered?	(59-60)
	ENTER DATE	
	(a) and who applied for the registration, was it RUNNING PROMPT	(61)
	the tenant? or the previous tenant or you (the LL) and the tenant? or just you (the LL)? or the Council? or the previous landlord? or don't you know?	1 2 3 4 5 6 7

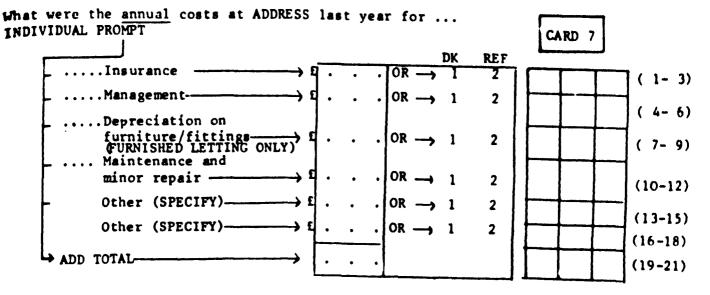
(a) What do you (does the LL) expect the rent at ADDRESS to cover? Apart from outgoings like rates, heat and light do you (does the LL) expect it to cover . . . INDIVIDUAL PROMPT. REPEAT QUESTION AS NECESSARY AT*

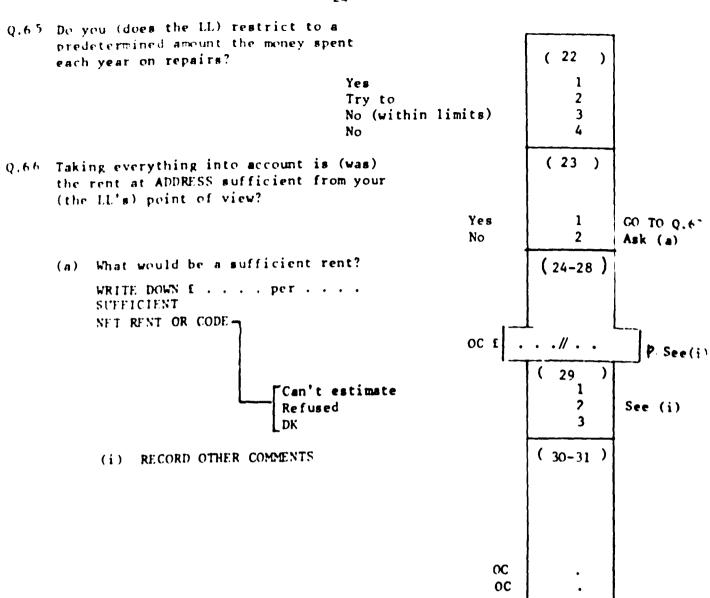
(b) FOR ANY CODED 'YES' AT (a) ASK Is (was) the rent at ADDRESS sufficient to cover this?

	(a)		(b)		
Ĭ	Yes	No	Yes	No	DK	
minor repairs and maintenance?	1	2	1	2	3	(62-63) (64-65)
management costs (your time, insurance)?	1	2	1	2	3	(64-65)
a return on expenditure on major repairs and improvements?	1	2	1	2	3	(66-67)
★ a return on purchase price?	1	2	1	2	3	(68-69)
a return on its current market value with vacant possession?	1	2	1	2	3	(70-71)

You said just now that the rent was *(was not) sufficient to cover management and maintenance at ADDRESS.

*USE ALTERNATIVE IF CODED 2 AT Q.63(b) FOR ITEMS 1 & 2



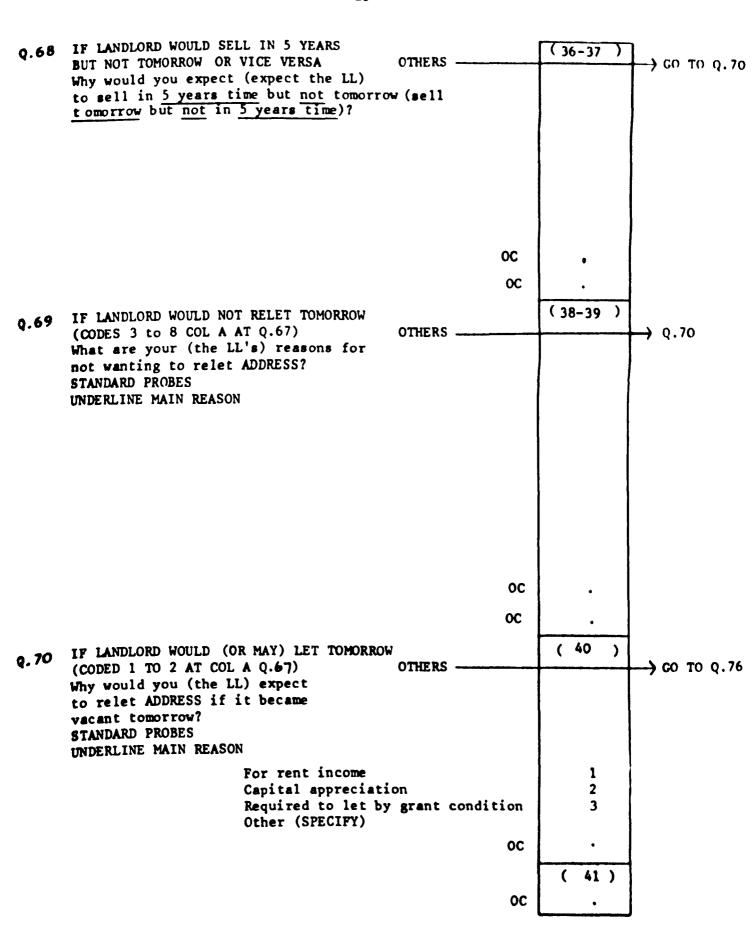


FUTURE INTENTIONS

Q.67 SHOW CARD H Suppose ADDRESS became vacant tomorrow, (ADDRESS is vacant,) looking at the card, can you tell me what you (the LL) would expect (intend) to do with it? CODE IN COL A

	Λ	
	(32-33)	(34-35)
Let it as it is (or after decoration) Improve to let Sell it as it is Improve it for sale Keep it empty L'lord would live in it Relatives would ditto Something else (SPECIFY) Uncertain/DK	01 02 03 04 05 06 07 08 09 GO TO	05 06 07 08 0 09

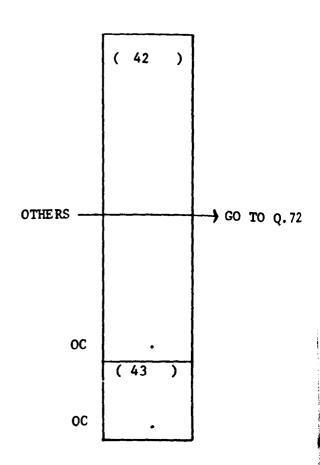
(a) Still looking at the card, suppose ADDRESS were vacant in 5 years time, can you tell me what you would expect (expect the LL) to do with it then? CODE IN COL B



Q.71 Supposing you were (the LL was) reletting at ADDRESS tomorrow,
I'd like to ask you some questions about the the agreement you'd expect to make with a new tenant.
INTERVIEWER SKIP BACK AND ASK Qs 46
51 & 52 ON PAGE 19 IN FUTURE TENSE CODING ANSWERS IN COL C ON PAGE 19.

INTERVIEWER IF CODES FOR Q.51 IN COL C (FUTURE) DIFFERENT FROM COL A (PRESENT)

I see that you (the LL) would expect to let on a different agreement to the one with the present tenant. Why is that?



Q.72 SHOW CARD I If you were to let ADDRESS tomorrow what sort of tenant would you (the LL) prefer?

CODE ALL, UNDERLINE MAIN PREFERENCE

	A (44-45	5)	B (46-47)	
Young single people Students Older single, not retired Couple - no children Couple - young children Couple - older children Elderly/Retired Relatives Employees Other (SPECIFY) No preference	01 02 03 04 05 06 07 08 09 10	GO TO Q.73 GO TO Q.74	01 02 03 04 05 06 07 08 09 10	G0 Q.7
ос	• •		• •	

Q.73	Why would you (the LL) prefer these sorts of tenan STANDARD PROBES UNDERLINE MAIN REASON	ts?			
				(48-49	
				, 40 47	
					1
			ос		1
			oc	•	
Q.74	Are there any sorts of tenar you (the LL) would definite not want at ADDRESS		•	(50)	
Total Control			Yes No	1 2	See (i) GO TO Q.75
	(i) SHOW CARD I AND CODE A	T COL B Q.72 AND		(51-52)	
Q.75	RECORD OTHER COMMENTS (Apart from retired people)	do you	ОС		
Q.,,_	(does the LL) prefer people who are in employment?		,	(53	
	• •	No preference Yes, prefer employed		1 2	
a a magning.		Yes, prefer unemployed		3	
Q.76	Have you (has the LL) ever had difficulty with a tenant at ADDRESS?			(54)	
and and and and and and and and and and			Yes	1	Ask (a)
			No DK	3	GO TO Q.77
TOTAL BOOK WARRANT TOTAL	(a) What happened (the last time)?			(55-56)	1
			ОС	•	
•			oc	•	
Q.77	Have you (has the LL) ever at ADDRESS to leave?	had to ask a tenant		(57	
1			Yes No	1 2	Ask (a)
			DK Re f	3	GO TO Q.78
	(a) Have you (has the LL)	ever had to take another	weT		_
	action to gain possess	ion of ADDRESS?	••		,
			Yes No	1 2	(1)
			DK Ref	3 4	See (i)
	(i) IF THIS IS SECOND OR T		- · - · - ·		_
	LANDLORD, CONCLUDE HEF	E. IF FIRST ADDRESS COMMENTS ABOUT THIS ADDRE	ESS (NOT	т тики о	CO TO 0.78 VERLEAF)
			\		venuer j

GENERAL OPINIONS AND POLICIES

THANK LANDLORD FOR ANSWERING QUESTIONS ABOUT SAMPLE ADDRESS AND EXPLAIN THAT YOU NOW WANT TO ASK SOME MORE GENERAL QUESTIONS ABOUT OPINIONS AND POLICIES AND A FEW QUESTIONS ABOUT THE LANDLOPD FOR CLASSIFICATION PURPOSES.

		1 OIG OOT	٠٠.		
Acqu	isitions and Sales				
Q.78	Apart from the address we've been talking about, how many other residential lettings do you (does the LL) have in Sheffield?	(1-5	8 CD	<u></u>	ו
	CALCULATE AND ENTER TOTAL NUMBER IN SHEFFIELD		•	•	And ask (a
	(a) and how many do you (does the LL) have in the rest of the country (ENGLAND & WALES)?	(6-1	0)	1
	CALCULATE AND ENTER TOTAL IN ENGLAND & WALES		•	•	
Q.79	How many residential lettings did vou (the LL) have in total in Sheffield in 1979?	(11 -	15)	
	ENTER NUMBER	• • •	•	•	And Ask (a
	(a) and how many were there in total in England and Wales in 1979?	(16 -	20))	
	ENTER NUMBER	• • •	•	•	
Q.80	(Apart from ADDRESS) have you (the LL) acquired any property for residential letting since 1979?	(21)		•
	PROMPT Yes - all inherited/gift Yes - some inherited/gift, others bought Yes - all bought None	1 2 3 4		$ \;]$	O TO Q.81 Ask (a)-(c) GO TO Q.81
	(a) What type of property did you (the LL) buy?	(22)		
	oc				
	(b) To sum up were they RUNNING PROMPT	(23)		
	all fully modernised? or all unmodernised? or some of both?	1 2 3			
	(c) (Just to check) were they RUNNING PROMPT	(24)		
	all bought with sitting tenants? or mainly with sitting tenants? or all with vacant possession? or mainly with vacant possession? or a mixture of both?	1 2 3 4 5			
	or all with vacant possession? or mainly with vacant possession?	3 4			

	(d) What were you (the LL's) reas			
	for buying this sort (these sof properties?	ons orts)		
	STANDARD PROBES UNDERLINE MAIN REASON		(25)	
•				
		ос	•	
141	po you (does the LL) expect to buy property for residential letting over the next two to five years?	more	(26)	
•		Yes No	1 2	
		DK	3	
42	In the next five years do you expect LL's) total lettings to go up or do	t your (the	(27)	
		Up Down	1 2	
		Stay the same DK		
haso	es for becoming a landlord		(28)	
4)	when did you (the LL) first start	oc		
	letting residential property?	ENTER YEAR	(29-30)	
		(OR 'OO FOR BEFORE 1900)	•	
14	Why did you (the LL) start letting at that particular time? STANDARD PROBES		(31)	
	UNDERLINE MAIN REASON AND CODE	Inherited	1	GO TO 9.85
		Other reasons	2	SPECIFY REASONS
			(32)	

Policy about Improvement

Q.85	IF LANDLORD HAS MORE THAN 1 RESIDENTIAL
	LETTING (CODED GREATER THAN 1 AT Q.78)
	(Can I just check,) have you (has the
	LL) modernised all the residential
	lettings you (the LL) own(s)?

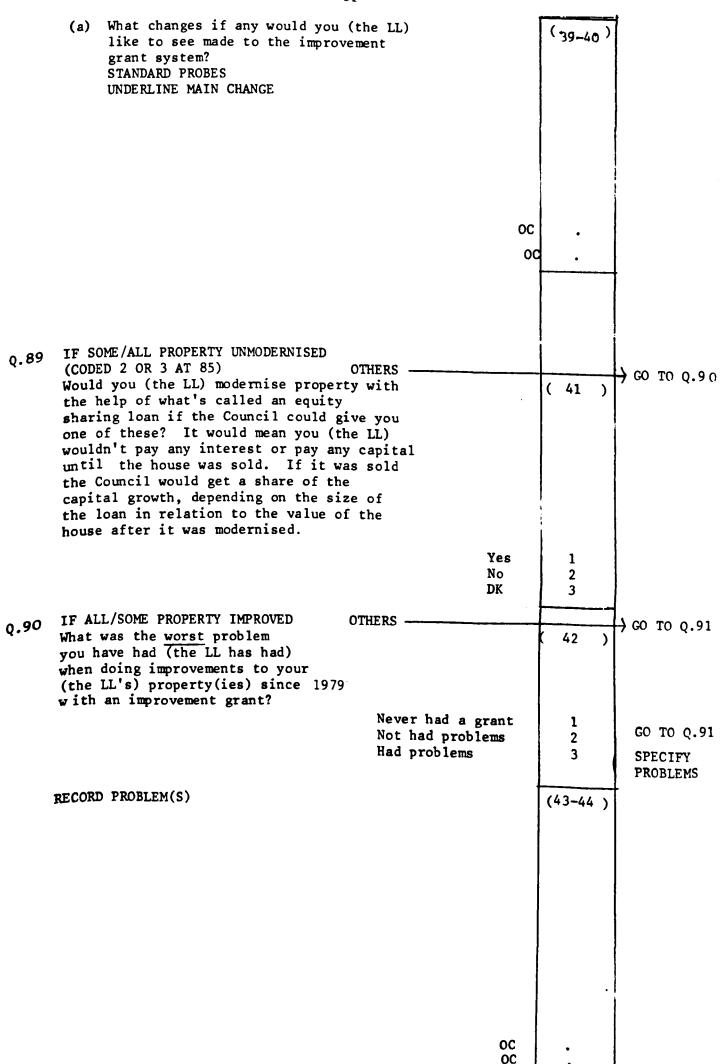
(a) Why have you (has the LL)
modernised some but not others?
STANDARD PROBES
UNDERLINE MAIN REASON

Q.86 Do you (does the LL) <u>intend</u> to modernise (the rest of) them?

Q.87 (This may have come up earlier but I'd like to make notes about it here), what changes would encourage you (the LL) to modernise all of the properties?

STANDARD PROBES
UNDERLINE MAIN CHANGE

		(33)	
OTHERS -			→ GO TO Q.88
	A11	1 2	CO TO Q.88
	Some None	2	Ask (a) GO TO Q.86
		(34-35)	
	OC OC		
		(36)	
V11			CO TO O CO
Yes, all Yes, some No		1 2 3	GO TO Q.89 GO TO Q.87 GO TO Q.89
NO			00 10 Q.09
		(37-38)	
	ос		



Policy about terms of letting

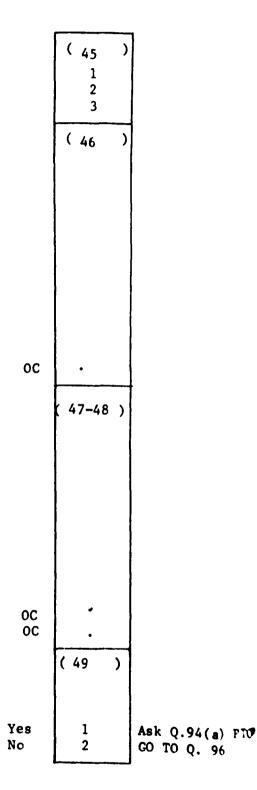
Q.91 (Can I just check), have you (has the LL) ever had a Fair Rent registered by the Rent Officer?

Yes, Fair Rents on (all) property Yes, Fair Rents on some property No

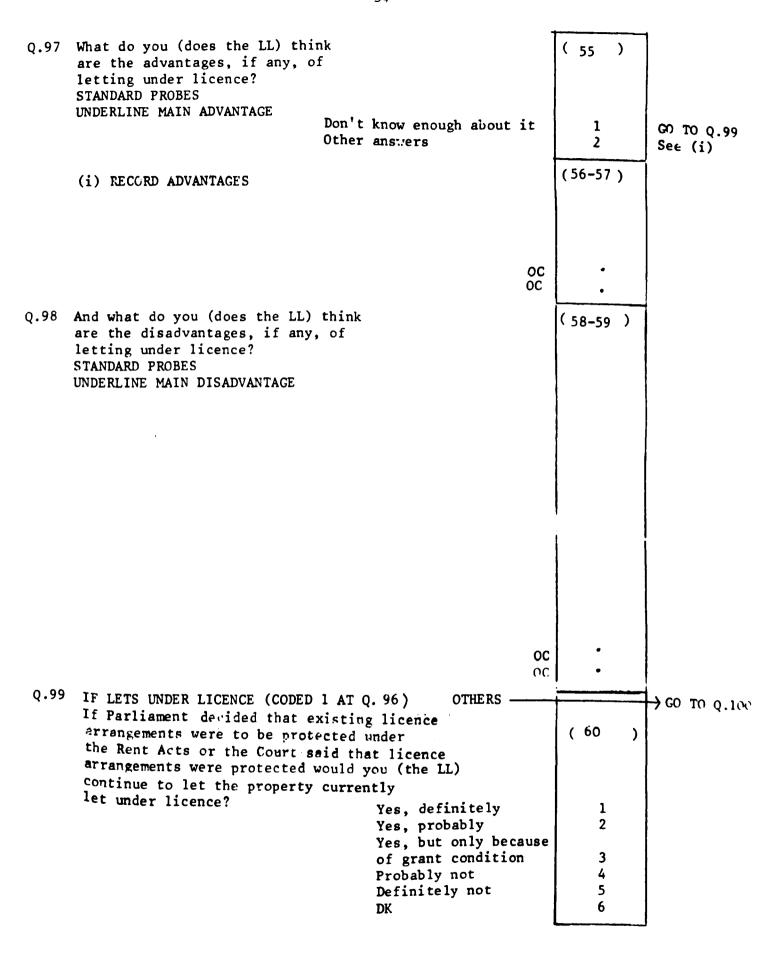
Q.92 What do you (does the LL) think are the advantages, if any, of having Fair Rents registered?
STANDARD PROBES
UNDERLINE MAIN ADVANTAGE

Q.93 And what do you (does the LL)
think are the disadvantages, if any,
of having Fair Rents registered?
STANDARD PROBES
UNDERLINE MAIN DISADVANTAGE

Q.94 Do you (does the LL) understand what a regulated tenancy is?



γ.94(a	What do you (does the LL) think are the advantages. if any, of letting on a regulated tenancy? STANDARD PROBES UNDERLINE MAIN ADVANTAGE		(50)	
7.95	And what do you (does the LL) think are the <u>disadvantages</u> , if any, of letting on a regulated tenancy? STANDARD PROBES UNDERLINE MAIN DISADVANTAGE	ос	(51-52)	
7.96	(Can I just check) have you (has the LL) heard of letting under licence? PROMPT Have you	oc oc	(53)	
	(has the LL) ever let any accommodation under licence? INTERVIEWER CODE "1" IF SAMPLE ADDRESS(ES) LET UNDER LICENCE PROMPT Yes, let under licence Yes, but only heard of in No, not heard of it (a) Have you (has the LL) ever considered letting under licence?	it	1 2 3 (54)	GO TO Q.97 Ask (a) GO TO Q.100
		Yes No	1 2	

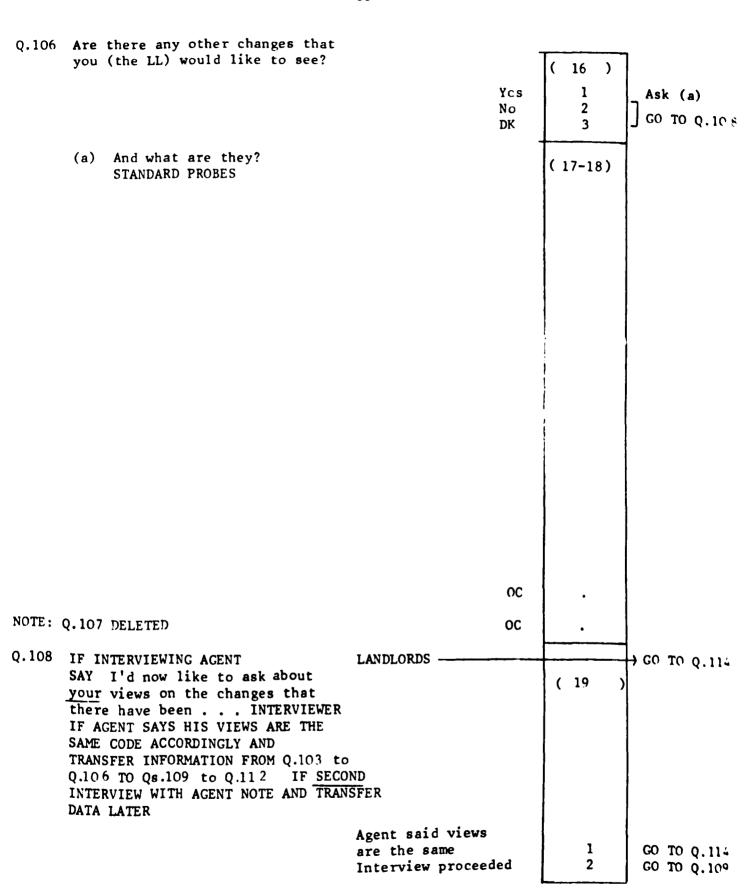


Q. 100	(Can I just check) have you (has the LL) heard of letting on shorthold tenancies? PROMPT Have you (has the LL) ever let any accommodation under shorthold? INTERVIEWER CODE "1" IF SAMPLE ADDRESS(ES) LET UNDER SHORTHOLD	(61)	
	PROMPT Yes, let under shorthold Yes, but only heard of it No, not heard of it		l 2 3	GO TO 101 Ask (a) GO TO 103
	(a) Have you (has the LL) ever considered letting under shorthold?	(62)	
	Yes No		2	
2.101	What do you (does the LL) think are the advantages, if any, of letting under shorthold? STANDARD PROBES UNDERLINE MAIN ADVANTAGE	(63)	
	Don't know enough about it	: 1		GO TO Q 102B ON PAGE 36
	Other answers	2		See (i)
	(i) RECORD ADVANTAGES	(64-	65)	
ą.102 Å	And what do you (does the LL) think are the disadvantages, if any, of letting under shorthold? STANDARD PROBES UNDERLINE MAIN DISADVANTAGE	(6	6)	
	oc	: .		

Q.102B	Have you (has the LL) heard of Housing Benefit - I mean the system whereby tenants can get help from the Council to pay rents: it used to be called a rent allowance.		(67)	
		Yes No	1 2	Ask Q.102(c) GO TO Q.103
Q.102C	Do you think it helps you (the LL) as a landlord?		(68)	
		Yes No DK	1 2 3	Ask (i) GO TO Q.103
			(69-70)	·
	(i) In what way? STANDARD PROBES UNDERLINE MAIN HELP			

hanges affecting landlords

hange	g affecting fandiorus		
Q.103	Thinking back to 1979 *(to the ti you (the LL) started letting)* IF have there been any changes affect you (your client) as a landlord s	LATER ting	CARD 9 (1) 1 2 GO TO Q.105
	(i) SPECIFY UNDERLINE MOST IMPORTANT CHANGE		(2-4)
		00 00 00	
7.104	On balance have the changes been for the better or for the worse?	Much Better A Little Better Things Much The Same A Little Worse Much Worse DK	(5) 1 2 3 4 5 6
₹.105	SHOW CARD J Which of the changes listed on the card would most help you (the LL)? CODE ALL THAT Higher rents More regular rent Less tax on rent in Easier repossession Easier repossession Less delay & expent to get repossess Abolition of Fair	increases ncome n for tenant abuse n for new tenencies n for all tenancies se in going to Court	(6 - 14) 1 2 3 4 5 6 7 8
	Bigger Improvement (i) IF MORE THAN ONE SELECTED ASK Which one change would most !	OTHERS -	(15) GO TO Q.106



3.109	Thinking back to 1979 have there been any changes affecting landlords since then? (i) SPECIFY UNDERLINE MOST IMPORTANT CHANGE	Yes No	(₂₀)	See (i) GO TO Q.111
3.110	On balance have they been for the better or the worse?	OC OC Much better A little better Things much the same A little worse Much worse DK	(23) 1 2 3 4 5 6	
).111	SHOW CARD J Which of the changes on the card would most help landlords? CODE ALL THAT APPLY Higher Rents More regular rent incre Less tax on rent income Easier repossession for Easier repossession for Less delay and expense to get repossession Abolition of Fair Rents Bigger Improvement Gran	ases tenant abuse new tenancies all tenancies in going to Court	(24-32) 1 2 3 4 5 6 7	See (i)
	(i) IF MORE THAN ONE SELECTED ASK: Which one change would help most?	OTHERS————————————————————————————————————	(33)	A GO TO Q.112

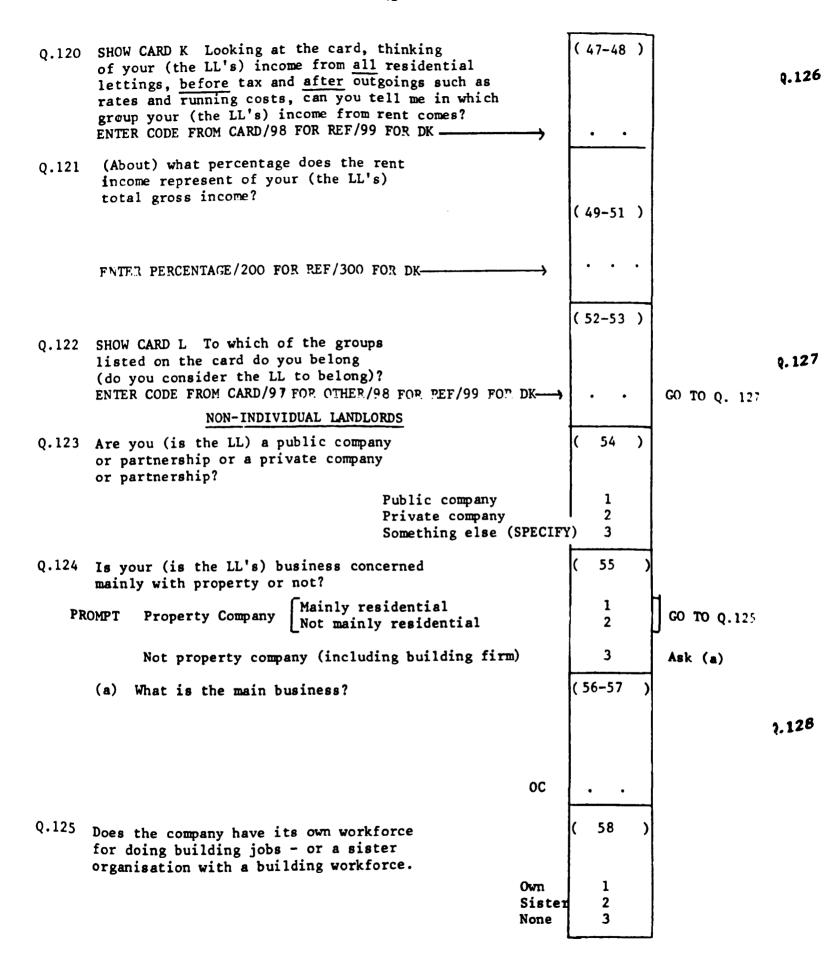
		-40,0		
Q.112	Are there any other changes that you would like to see?	Yes No DK	1 2 3	Ask (a) 1.114 GO TO Q.11.
		DIC	, , , , , , , , , , , , , , , , , , ,]
	(a) And what are they? STANDARD PROBES		(35-36)	
				1.115
				1.116
				1.117
				5.118
				1.119
		ОС		

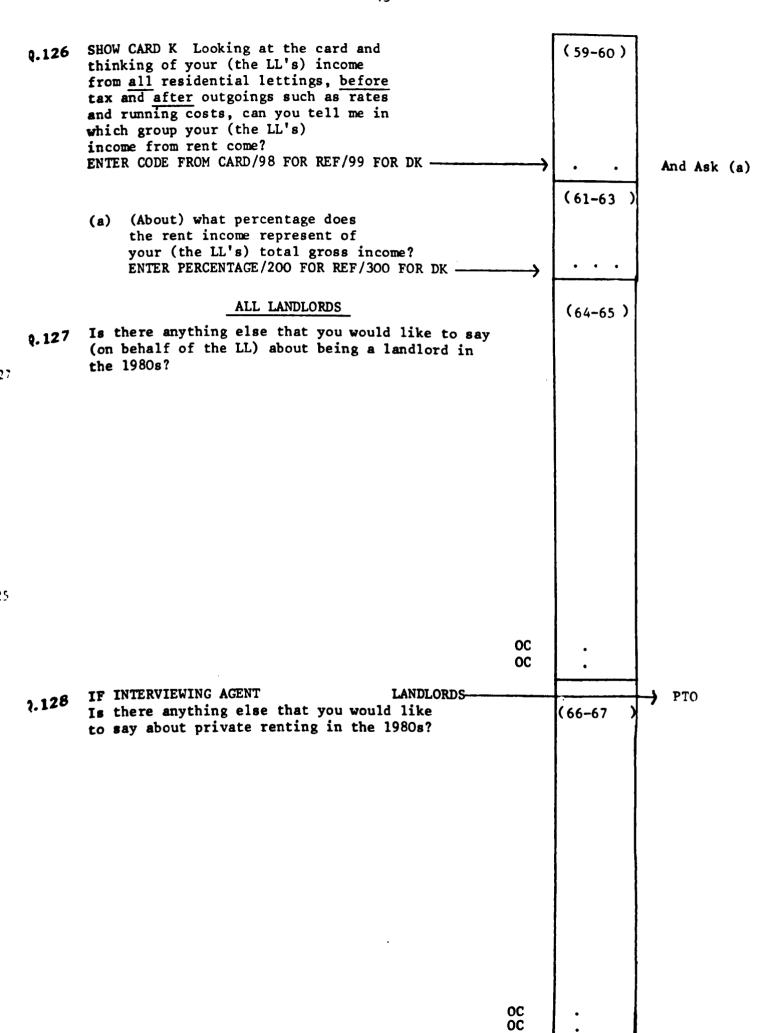
NOTE: Q.113 DELETED

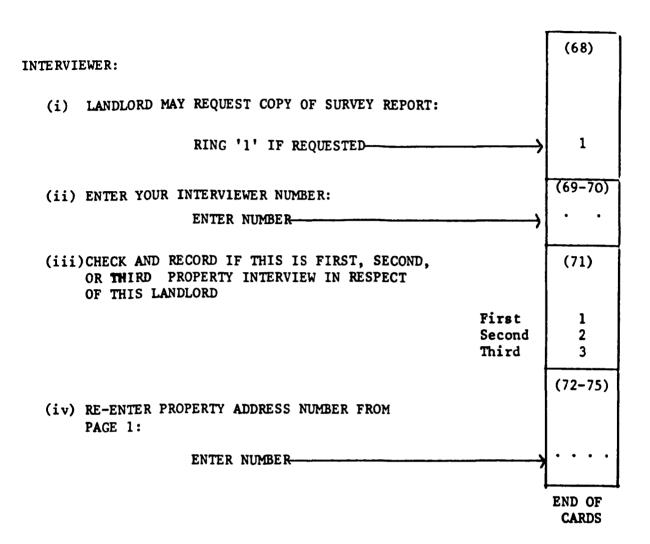
CLASSIFICATION

1 -

1.114	In your (the LL's) capacity as a landlord are you (is your client) a private individual, a company or something else? Private individual Company Charity/Trust Something else (SPECIFY) INDIVIDUAL LANDLORDS	(37) 1 2 3 4	GO TO Q.115 GO TO Q.123 GO TO Q.124
	SEX		
1.115			
	Male Female	1 2	
	AGE LAST BIRTHDAY ENTER AGE IN YEARS	(39-40)	
1116	•	•	
:.117	Apart from managing your (the LL's) property do you (does the LL) have a paid job now?	(41)	
	Yes	1	Ask (a)
	No	2	CO TO Q.118
	(a) Is it full time or part time?	(42)	
	Ful1	1]
	Part	2	GO TO Q.119
.118	Are you (is the LL) RUNNING PROMPT	(43)	
	retired? or unemployed? or permanently sick? or a housewife or is managing property your (the LL's) only job?	1 2 3 4 5	© то Q.119] со то Q.120
: 110	OCCUPATION (OR LAST)	(44-45)	
,,11,7			
	oc		
	CHECK IF OCCUPATION CONNECTED WITH BUILDING TRADE	(46)	
	CODE	1	
	(self-employed or employer) Described as a building craftsman	1	
	Described as handyman	3	
	Other building (SPECIFY) Professional connection	4	
	(Architect, Surveyor, Engineer)	5	
	No connection	6	







(v) CONTINUE INTERVIEW IF SECOND OR THIRD PROPERTY INTERVIEW IN RESPECT OF THIS LANDLORD HAS NOT YET BEEN DONE

*IDENTIAL

versity of Sheffield artment of Town & Regional Planning Claremont Place ffield SIO 2TB

78555 Ext 6303/6180

TATE RENTED SECTOR RESURVEY, 1985

LANDLORD QUESTIONNAIRE

4SE READ THE FOLLOWING NOTES BEFORE COMPLETING THE QUESTIONNAIRE

The questionnaire is in two sections. The first section, Part A, has questions about the property in our sample. The second section, Part B, is about your general opinions and policies.

If you have more than one property in our sample we will have sent you a copy of Part A for each property but just one copy of Part B. We should be grateful if you would fill in a copy of Part A for each property you have in our sample.

please answer all the questions. For some questions we have provided a list of possible answers. For these questions please select the one answer which applies to you and ring the appropriate number in the column. Next to the number you ring is an instruction telling you which is the next question to answer. For some other questions we have provided a box for you to fill in the information we have asked for, and either next to or below the box are instructions about the next question to answer. For other questions we would like you to write down your answers with as much detail as possible in the space provided. Below it you will find instructions about the next question to answer.

If you cannot give an exact answer to every question, please give an estimate instead.

We need to see how the information we collect from landlords in our survey is related to their different circumstances. This is why, in the final part of Part B, we have asked you to provide us with some information about yourself. As with all your answers this information will be treated absolutely confidentially and it will not be possible for anyone to find out anything about individuals or their properties. The serial number at the top of the questionnaire is needed to check whether questionnaires have been returned so that we can send out reminders and letters of thanks.

please use the space provided at the end of Part B for any comments or points that you would like to make which have not been covered by our questionnaire. When you have completed the questionnaire, please check it through in case you have left something you would like us to know and then return the whole questionnaire, both Parts A and B, to us promptly in the enclosed stamped addressed envelope.

QUESTIONNAIRE BEGINS ON THE NEXT PAGE

PART A	: THE ADDRESS		Ser	ial Number	
	VCC	UISITION AND INVESTMEN	 Т		
Q. I	When did you become the ow	ner of this property?			GO ТО Q.2
Q.2	C	Buy it		PLEASE RING NUMBER 1 2 3 4	GO TO Q.3
1.3	Did you acquire it with	vacant possession or with sitting tenants		PLEASE RING NUMBER	со то Q.4

Which of the following statements best describes how you regard this property today?

Do you regard it as.....

PLEASE RING NUMBER

an investment for capital growth in the market value of the property	1	
or an investment for the rent as your income or pension	2	GO TO Q.6
or an investment for capital growth and rent income	3	GO TO Q.5
or only as a liability	4	со то д.6
or do you regard it in some other way? (PLEASE EXPLAIN)	5	

What is the most important, capital growth or rent income?

PLEASE RING NUMBER

•		1
Capital growth	1	1
Rent income	2	со то Q.6
Equally important	3]

How often do you visit the property?
On average is it about.....

PLEASE RING NUMBER

Weekly Monthly Two or three times a year	i .	со то Q.7
a year	3	GO TO Q.7
Once a year or less	5	

REPAIRS AND IMPROVEMENTS

Q.7 Have you carried out any of the major works listed below to the property since 1974?

(or since the date you acquired this property if that was after 1974).

PLEASE RING THE APPROPRIATE NUMBER IN THE COLUMN AGAINST EACH OF THE MAJOR WORKS LISTED BELOW IN SECTIONS A & B IF YOU HAVE DONE SOME MAJOR WORKS WHICH ARE NOT LISTED BELOW, PLEASE MAKE SOME NOTES ABOUT THEM ON THE PAGE

MAJOR WORKS		CARRIED O	UT	
		Yes	No	
A. Installed or replaced:				
Bath or shower in bathroom		1	2	
Inside WC		1	2	
Wash hand basin		1	2	
Kitchen sink		1	2	
Fitted kitchen units		1	2	
Hot water system		1	2	
Central heating		1	2	
	Yes, Fully	Yes, In Par		
B. Carried out:				
Re-roofing of the property	1	2	3	
Re-wiring	1	2	3	
Installation of damp proof course	1	2	3	
Replacement of windows	1	2	3	

NOW GO TO Q.8

Q.8	Apart from any of the repairs and improvements above, how much did you spend on maintenance a last year (1985) on this property?			
	PLEASE ENTER THE AMOUNT IN THE BOX		£	GO TO Q.9
).9a	Was any of the work listed in Q.7 above done using an improvement grant?		PLEASE RING NUMBER	
		Yes	1	GO TO 0.9b
		Yes	2	GO TO Q.9b GO TO Q.16

Q.9b In what year did you have the improvement grant?

PLEASE WRITE THE YEAR IN THE BOX..... GO TO Q.10

How much did the grant works cost in total?

PLEASE INCLUDE IN THE TOTAL THE AMOUNT OF GRANT PAID BY THE COUNCIL

OF GRANT PAID BY THE COUNCIL

GO ТО Q.11

How much was the improvement grant?

PLEASE ENTER THE AMOUNT OF GRANT PAID IN THE BOX....

PLEASE ENTER THE TOTAL COST IN THE BOX

GO TO Q.12

What conditions, if any, did the Council put on the grant?

PLEASE RING NUMBER

£

	res	NO	Don't Know
A Fair Rent to be registered	1	2	3
The address had to be let for a specific number of years	1	2	3
Other conditions (PLEASE EXPLAIN).	1	2	3

NOW PLEASE GO TO Q.13

Thinking back to the time you improved your property with a grant, why did you decide to do these improvements and repairs then rather than <u>earlier</u>?

NOW PLEASE GO TO 0.14

The Council sometimes asks landlords to carry out repairs and improvements. Had the Council asked you to do these repairs and improvements?

	PLEASE RING NUMBER	
Yes No Don't Know	1 2 3	GO TO 0.15 GO TO 0.16

What did the Council do?

14

15

PLEASE EXPLAIN AS FULLY AS POSSIBLE

	THE TENANCY	
Q.16	Is this property currently let?	PLEASE RING NUMBER
		Yes 1 GO TO Q. 7 No 2 GO TO Q. 7
Q.17	When did the present tenant(s) move in? PLEASE WRITE THE YEAR IN THE BOX	со то е ::

Q.18 Some landlords let on quite specific agreements. Which, if any, of the agreements listed below do you have with your tenant?

	PLEASE RING NUMBER	G
A regulated tenancy covered by the Rent Acts A Licence or Non Exclusive Occupation agreement	1 2	li É
A shorthold tenancy	3	
Let until needed for your retirement Its your home and its let out temporarily until you return	5	
Its accommodation tied to the job of one of your employees	6	GO TO €.: ∮
Its let on some other kind of agreement (PLEASE EXPLAIN)	7	-:
I'm not sure what kind of agreement there is	8]

.19a	What is the rent for this property?			
	PLEASE ENTER THE AMOUNT, AFTER TAKING OFF ANY PART OF THE RENT WHICH COVERS RATES AND/OR SERVICE CHARGES FOR THINGS LIKE HEATING AND LIGHTING.			
C . 7	PLEASE ENTER THE AMOUNT IN THE BOX	£		
Q.1 9		<u></u>		
	AND STATE THE PERIOD (EG WEEKLY)			со то Q.19ь
.19b	Is the rent a Fair Rent, registered by the Rent Officer, or have you agreed the rent privately with the tenant?	PLEASE		
		NUMB	<u>ек</u>	
	Fair Rent		1	GO TO 0 30
	Privately agreed Don't know		l l	GO TO Q.20
	Doll C Kilow			j
· .20	What were the annual management and maintenance costs for this property last year?			
	PLEASE INCLUDE INSURANCE, MANAGEMENT COSTS, MAINTENANCE AND MINOR REPAIR AND (IF RELEVANT) DEPRECIATION ON FURNITURE AND FITTINGS)		
	PLEASE ENTER THE ANNUAL AMOUNT IN THE BOX	£		GO TO Q.21a
.21a	Taking everything into account, is the rent for this property sufficient from your point of view!			
	·	PLEASI NUMI	E RING BER	
	Ye	s	1	SKIP TO Q.22
	No		2	GO TO Q.21b
ç.: 9	•		J	
.21b	What would be a sufficient rent?			
	PLEASE ENTER THE AMOUNT IN THE BOX	£		
	AND STATE THE PERIOD (EG WEEKLY)	• • • •		
	AND PLEASE WRITE DOWN ANY OTHER COMMENTS YOU WANT TO MAKE ABOUT THE RENT FOR THIS	-		

THE FUTURE

Q.22 Supposing that this property became vacant tomorrow, what would you expect to do with it?

IF THE PROPERTY IS VACANT NOW PLEASE RING PLEASE INDICATE WHAT YOU NUMBER INTEND TO DO WITH IT. Let it as it is..... 1 Improve it to let..... 2 Sell it as it is..... 3 Improve it for sale..... 4 GO TO Q.23 Keep it empty..... 5 Live in it yourself..... 6 Relatives would live in it 7 Do something else (PLEASE EXPLAIN)

Q.23 Would your answer be the same if the property became vacant in five years time?

IF YOU WOULD DO SOMETHING DIFFERENT, PLEASE SAY WHAT YOU WOULD EXPECT TO DO WITH THE PROPERTY THEN.

NOW GO TO Q.24

Q.24 PLEASE ONLY ANSWER THIS QUESTION IF YOU WOULD NOT RELET THIS PROPERTY TOMORROW OTHERWISE, PLEASE SKIP TO Q.25

What are your reasons for not wanting to relet this property?

NOW PLEASE GO TO QUESTION 1 IN PART B

Q.25 PLEASE ONLY ANSWER THIS QUESTION IF YOU WOULD RELET THIS PROPERTY TOMORROW Why would you expect to relet this property if it became vacant tomorrow?

T P	: GENERAL	i	Serial Numb	er
	Thatino			
ia i	How many residential lettings do you have in total in Sheffield?			
	PLEASE HIGHWE ALL LETTINGS, INCLUDING THAT ARE VACARY ARD TYPES OF PARTY OF SOTAL PURIETY IN THE SOY	ાસાર્વે		CO TO
<u></u> 5	For many residential lettings do you have in the rest of England & Wales?		and the control of th	ann an de de de de de de de de de de de de de
	FLEASY INCLUDE ALL LETTINGS, INCLUDING THAT ATE VACANT APP FITTING THE TOTAL I		± 	. co <u>to</u>
a	Apart from the address(os) in our sample, have you bought any property for residentifications since 1979?	ves Yo	PLEASE PINC NUMBER	J.SP CO TO
<u></u>	In the next five years do you expect your total lettings to so up or down?		PLEASU T (R)	7
		Down	1 2 3 4	co To
	When did you <u>first</u> start letting residen property? PLEASE UPLIE THE YEAR IN THE BOX			со то о.3b

Q.3b Why did you start letting at that particular time, i.e. the time you've from for 0.3a?

MOW PLEASE CO TO 0.4a

This of the said of the

0.4a What changes, if any, would you like to see made to the improvement grant system?

NOW PLEASE OF TO O.AL

O.4b What was the worst problem you have had when doing improvements to your property since 1970 with improvement grants?

IF YOU HAVE NOT HAD AP INDICATED COAPT OR NOT HAD AIT PROBLEM, PLEASE SAY SO

RENTS

.5a What do you think are the advantages, if any, of having Fair Rents registered?

NOW PLEASE CO TO 0.56

And what do you think are the disadvantages, if any, of having Fair Dents registered?

NOW PLEASE CO TO Q.6

In what way do you think the Housing Penefit system helps you as a landlord?

IF YOU HAVE NOT READL OF HOUSING HUBERT
OF THINK THAT IT HAS NOT BEEL OF HELP TO YOU,
PLEASE SAY SO.
HOUSING PENEFIT CIVES TEVANTS HELP FROM THE COUNCIL
TOUARDS PAYING THE PENT. IT USED TO BE CALLED A
PENT ALLOUANCE.

CHAPCES

9.7a Thinking back to 1979 (or to the time you started letting, if that was after 1979), what changes have affected you as a landlord since them?

IF THERE HAVE BEEN NO CHANGES AFFECTING YOU PLEASE SAY SO AND SKIP TO 0.3a

NOW OF TO 0.76

Q.7b. On balance have the changes been for the better or for the worse?

NUMBE	?
Much better	CO TO

Which of the changes listed below would most help you?

	THAT WOULD HELP
Migher rents	1
More regular rent increases	2
Less tax on rent income	3
Easier repossession for tenant abuse	4
Easier remossession for new tenancies	5
Easier repossession for all tenancies	6
Less delay & expense in point to Court to get repossession	7
Abolition of Fair ments	3
Bigger Improvement Crants	. 9

PLEASE PINC NUMBERS OF ANY CHANCES

IF YOU HAVE SELECTED FORE THAN ONE CHANCE,
PLEASE SAY UPICH ONE OF THE CHANCES LISTED
ABOVE WOULD MOST HELP YOU BY ENTERING THE
NUMBER AGAINST IT ON THE LIST ABOVE IN THIS BOX

NOW PLEASE GO TO 2.85

b What other changes would you like to see?
IF NONE, PLEASE SAY SO

		CLASSIFICATION	The second second second second second second second second second second second second second second second s	
q.9	In your capacity as	PLEASE PINC NUMBER		
		a private individual	1.	CO TO 0.104
		or a company	2	CO TO 0.114
		or a charity or trust	3	CO TO 0.11t
		or something clse? (PLEASE EXPLAIN)	4	J 10 0.116
		INDIVIDUAL LANDLORDS	-	
Q.10a	Are you		PLEASE PI	NC .
		''ale	1	
		or Ferale?	2	GC TO 0.10h
				_l'
0.10b	What was your age	last birthday?		
	PLEASE ENTER	THE DUTTED OF YEARS IN THE POX		00 TO 1,10€
Q.10c	Do you currently ha	ve	PLEASE RII	NG
		a full time job	1	11
		or a part time job	2	100 TO 0.10g
		or no maid job now?	3	00 TO 0.10d
Q.10d	Are you		PLEASE PIN	NG
		retired	1	Ti
		or unemployed or permanently sick	2	CO TO 0.100
		or a housewife	3	SKIP TO
		or is managing property your only job	1	Q.12
			:],
Q.10e	What work do you do?	?		
	IF YOU ARE PET	TIPED OF UNEATLOYER TAILS OF YOUR LAST JOB		

NOW PLEASE OF TO Q.12 ON PAGE 8

* <u></u> *	COLUMBILE		Province of the control of the 1996
lla		PLEASE PT	tic
a 3	a nublic company/partnership or a private company/partnership?	2	GO TO O.11
Пь	Is your business concerned mainly with	PLEASE PI NUMBER	NC
,	residential property	l l	GO TO C.11
C _{lc}	What is the main business?	m r sa sa sa sa sa sa sa sa sa sa sa sa sa	
	PON THEASE CO TO C.11d		······································
IIđ	Does the company have its own workforce for doing building jobs - or a sister organization with a building force?	व्यक्तमीय इ.स.चड४चीच	ИC
	Orm Sister Vone.,,,.		CO TO 0.12

VER OTHER CONTRIETS

Q.12 Is there anything else that you would like to say about being a landlord in the 1980s?

THIS IS THE END OF THE QUESTIONNAIPE. THANK YOU VERY MUCH FOR HELPING US

EVERYTHING YOU HAVE TOLD US WILL BE TREATED IN THE STRICTEST CONFIDENCE

PLEASE CHECK THE QUESTIONNAIDE THROUGH IN CASE YOU HAVE MISSED OUT ANYTHING YOU WOULD LIKE US TO KNOW

PLEASE RETURN THE QUESTIONDAINE TO US IN THE STAMPED ADDRESSED ENVELOPE

APPENDIX 6

LIST OF SAMPLE AUTHORITIES AND QUESTIONNAIRES USED IN 1987 SURVEY OF LOCAL HOUSING AUTHORITIES

- Appendix 6 (a) List of 45 Local Housing Authorities included in the sample
- Appendix 6 (b) Pre-Interview Questionnaire
- Appendix 6 (c) Semi-structured Interview Questionnaire

Sample of Local Authorities in the North and Midlands

North, North West, Yorkshire

and Humberside

Macclesfield

Stockport

Trafford*

Tameside

Bolton

01dham

Rochdale

Manchester

Salford

Lancaster*

Bury

Wirral

Barnsley

Rotherham

Doncaster

Wakefield

Wigan

Bradford

Calderdale

Kirklees

Leeds

Liverpool

Sheffield

Hull

South Tyneside*

Gateshead

Middlesborough

North Tyneside

Sunderland

York

East and West Midlands

Chester

Rugby

Bromsgrove

Northampton

Wellingborough

Nuneaton

Bolsover

Mansfield*

Coventry

Birmingham

Leicester

Sandwell

Wolverhampton

Derby

Nottingham

^{*}Did not take part

UNIVERSITY OF SHEFFIELD
DEPARTMENT OF TOWN AND REGIONAL PLANNING
6 CLAREMONT PLACE
SHEFFIELD
S10 2TB

0742 768555 Ext 6303

RESEARCH INTO PRIVATE RENTING LOCAL AUTHORITY SURVEY 1987

PRE-INTERVIEW QUESTIONNAIRE

Please complete the following questions. If a question does not apply to your local authority please put a line through it. If there are no dwellings in any category please write nil in the box provided. If any questions are ringed in red, you need only answer those questions, otherwise please answer all the questions. If you do not have the exact figures, please give an estimate.

The questions cover the following categories:

- A. GENERAL
- B. AREA IMPROVEMENT, IMPROVEMENT GRANTS
- C. INDIVIDUAL PROPERTIES
- D. HOUSES IN MULTIPLE OCCUPATION
- E. OTHER ASPECTS OF LOCAL AUTHORITY POLICY

Questions are asked about the position in 1975, 1980 and 1985 to allow trends to be followed through.

PLEASE RETURN THE QUESTIONNAIRE TO MS C SHARP AT THE ABOVE ADDRESS AS SOON AS POSSIBLE.

LOC	CAL AUTHO	ORITY				
		FICER(S) QUESTIONN	AIRE			
POS	SITION I	N LOCAL AU				
	ORESS _		,			
PHO	ONE NUMB	ER				
		r				
Α.	GENERA	G STOCK				İ
1.	HOOSIN	O STOCK			NUMBERS	
	PI	UBLIC SECT	OR			
	Ol	WNER OCCUP	I ED			
	PI	RIVATE REN				
			NISHED			
	11/		URNISHED			
		OUSING ASS	OCTATION			
	T(OTAL DWELL	INGS			
В.	AREA IM	MPROVEMENT_	AND IMPROVEMEN	IT GRANTS		
2.			Action Areas a in operation			
	PLEASE	WRITE IN N	NUMBERS.			
		HAA's	Number of properties included	G1A's	Number of properties included	
	1975 1980					
	1985					

्र How !	many	properties	in	HAA's	and	GIA's	were	privately	rented?
----------	------	------------	----	-------	-----	-------	------	-----------	---------

	HAA's No.Private Rented	GIA's No.Private Rented
1975		
1980		
1985		

4. Please give details of the number of grants made to private landlords and total expenditure in each year, for the following categories:

GRANTS TO PRIVATE LANDLORDS	.No	1975 Expenditure	No	YEAR 1980 Expenditure	No	1985 Expenditure
Mandatory Grants						
Discre- tionary Grants						
TOTAL. FOR YEAR						

NB: Include Intermediate, Repair and Improvement Grants Only

5. Is the following more detailed information readily available within your authority?

	Yes	No	Partial
Breakdown of number of grants awarded by type of grant			
Breakdown of costs of grants awarded by type of grant			
Breakdown of grants awarded in HAA's/GIA's and elsewhere			

NB: If any of the above information is $\frac{\text{readily}}{\text{this questionnaire}}$, it would be helpful if it could be returned to us with this questionnaire.

6. How many unfit dwellings were demolished in the following categories

	PRIVATE RENTED	TOTAL
1975		
1980		
1985		

7. a) Does your local authority <u>currently</u> operate the following:

PLEASE TICK THE APPROPRIATE BOX

	YES	NO	PLANNED
ENVELOPING			
BLOCK REPAIR GRANTS			

b) If yes: How many dwellings are affected by those policies?

	NUMBER	YEAR	
ENVELOPING			
BLOCK REPAIR			

If no: GO TO Q.8

C. INDIVIDUAL PROPERTIES

8. a) Have any grants been paid to tenants of private rented property since 1980.

Yes	>	GO	то	b)
No	\longrightarrow	GO	то	Q.9

b) How many such grants have been paid and of what type?

9. How many of the following orders or notices did your authority make on the owners of private rented property? PLEASE WRITE IN NUMBERS

	1975	1980	1985
Repairs Notice			
Improvement Notice			
Closing Order			
Demolition Order		interest and security and	
Purchase Notice for short-life housing	***		
C.P.O.		* ***	and the second second

- 10. How many formerly private rented properties were acquired in the following years, including HMO's, apart from CFO's for slum clearance?
 - a) By Housing Associations

1975	
1980	
1985	

b) By the Local Authority

. 1	
1975	
1980	
1985	

D.	HOUSES IN MULTIPLE OCCUPATION			
	Definition: A HMO is a house of a single household.	occupied by p	eople who do	not form
11.	Please estimate the total number your local authority.	er of HMO's o	f <u>all types</u> w	within
	WRITE IN NUMBER			
	YEAR OF ESTIMATE			
12.	Please estimate the total number physical conditions, management unsatisfactory.			
	NUMBER]		
	YEAR]		
13.	How many of each of the following on HMOs?	ing types of	notice were	served
		1975 No. of notices served	1980 No. of notices served	1985 No. of notices served
	Requiring means of escape from fire			
	Requiring additional amenities			
	Requiring defects to be remedied			
	Requiring reduction in overcrowding			
14.	How many of each of the following years	ing types of (order were i	n force
		1975 No. of orders	1980 No. of orders	1985 No. of orders
	Management orders			

Control orders

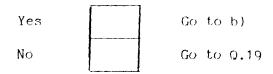
Closing orders

15.	How many following	prosecutions co g years?	oncerning HM	O's were there	e in the
			1975	1980	1985
	Numb	per			
	No.	of HMOs Affect	ed		
16.		your local aut in operation?	hority have	a registratio	n scheme for
		Yes		b) and c)	
		No	→ GO TO	Q.17	
	b) How	many HMO's are	registered?		
		Number			
		Date			
	c) What	type of regist	cration schem	me is it?	
		Informatory	[
		Regulatory			
		Combined	ļ		
17.	How many	, Special Grant:	s were appro	ved in the fo	llowing years?
		TOTAL NO.	TOTAL COST	NO OF HMO:	s AFFECTED
	1975				
	1980				
	1985				

E.	OTHER	ASPECTS	OF	LOCAL	AUTHORITY	POLICY
----	-------	---------	----	-------	-----------	--------

NB: We realise that these questions may not fall within your sphere of responsibility. If you are unable to respond to this section, or the information is not to hand, please return the questionnaire to us and if possible, let us know the name of someone in the authority who would be able to complete this section at a later date.

18. a) Does your local authority operate a Housing Aid Service?



b) What are the major areas of work of the service for private tenants?

19. a) Did your local authority bring any prosections to court under Housing or Public Health legislation in 1985?



	b)	How many of these actions we	re:	
		(i) Harassment?(ii) Other matters?		
		PLEASE STATE WHAT		
20.	а)	Did your local authority re rents to the Fair Rent Offi		
			o Q.21	·
	b)	How many referrals were the	re?	
	c)	Did any of these cases aris where the local authority o "too high" to warrant payme	ensidered the rent to be	ases
21.	Doe for	es your local authority provi r young single people?	de accommodation specific	cally
			YES NO PI	LANNED
	1	(i) as furnished units		
	(:	ii) student lettings		
	(i	ii) Hostel accommodation		

22.	a)	Does your local authority operate any restrictions
		on single people registering on the waiting list
		for council accommodation?

	YES	NO
Minimum age limits		
Residence requirements		
Other		

b) If any restrictions are operating, please describe them here.

CONFIDENTIAL
DEPARTMENT OF TOWN & REGIONAL PLANNING
UNIVERSITY OF SHEFFIELD

PRIVATE RENTED HOUSING: SURVEY OF LOCAL HOUSING AUTHORITIES 1987	
Local Authority:	
Interviewee:	
Department: Position:	
Date & Time of Interview:	
Any follow up interviews?	
Additional documents acquired at interview:	

The questions to be asked cover the following,

Additional documents to be sent by Authority:

ADMINISTRATIVE FRAMEWORK
TRENDS
ISSUES AND POLICY
IMPLEMENTATION: REPAIRS AND IMPROVEMENTS
HOUSES IN MULTIPLE OCCUPATION
OTHER POLICIES AND SUMMING UP.

ADMINISTRATIVE FRAMEWORK.

I'm starting off with a few questions about departmental responsibilities in this authority.

1. Which committees and which departments have responsibility for ppolicies which have an effect on the private rented sector?

PROMPTS

Declaration of HAA's and GIA's - area teams?

Approval & administration of improvement grants to private landlords?

(Do area teams have delegated powers to approve grants?)

Drawing up and issuing Repair & Improvement notices about private rented dwellings and their enforcement?

Drawing up and serving statutory notices about HMO's in respect of occupancy, amenities, fire safety, and management and their enforcement?

Giving aid and advice to private tenants about rents, security and tenancy relations, including harassment?

2. What political party is in control of the Council today?

Who was in control in 1975? 1980?

3. Does the authority have sufficient information about the PRS for its! needs?

PROMPTS

What is lacking? Problems in getting information?

TRENDS.

The next set of questions deal with trends in supply and demand for private renting in this authority. I'm particularly interested inwhat's happened over the last 12 years (since 1974) and any changes in that period - particularly the purchase of tenanted unfurnished property and changes in types of furnished property.

I'd first like to deal with property landlords let unfurnished and then deal with property landlords let furnished, including HMO's.

4. Have any landlords been buying unfurnished property with sitting tenants from other LL's?

PROMPTS

Kinds of property? Areas? Properties with Repair & Improvement Notices?

IF YES: a) What in your experience are the motives these LL's have for buying tenanted property? Evidence?

PROMPTS

Capital Gain with vacant possession? Rental income?

Improvement of properties? With grants?

- 5. Of the unfurnished sector today, in your best estimate, how much of it has changed hands since 1980?
- a) What types of LL are buying properties in this way?

PROMPTS

Companies? Large(20+) or small LL? Builders? Minority ethnic groups? New LL's? Which type dominant? Evidence?

6. SHOW CARD A.

Turning now to trends in the supply of <u>furnished</u> property has there been an increase or decrease in furnished dwellings since 1980 in the categories listed on the CARD?

Increase

The same

Decrease

Self contained flats

Fully self catering flatlets, bedsitters & rooms.

Fully self catering shared houses occupied on shared basis.

Lodgings in houses where lodgers do not live as part of main household.

Boarding houses & B & B establishments.

TOTAL

7. Turning now to demand, to whom in your experience, do LL's currently relet to? (ALL LL's)

PROMPTS

Unfurnished lettings? Furnished lettings? Trends?

- 8. Have any lettings been made as protected shortholds since 1980?
- 9. What would be your best estimate of the proportion of furnished accommodation that is occupied under Licence agreements?

PROMPT

Trends?

Evidence?

ISSUES AND POLICY.

10. What issues in private rented housing are important for this authority?

PROMPTS. Physical conditions - particular properties? Tenants? Areas? How serious? Getting worse?

Quantity of PR housing - generally or for specific groups?

Management of PRH - LL-Tenant relations - HMO's - Security of tenure, harassment, level of rents?

Extent of problems? Trends in problems?

- 11. Has work in dealing with problems in the PRS become a higher or lower priority since 1980?
- 12. Have the members of the Council formally adopted a policy or policies to deal with the problems of PRH in this area?

IF YES: Which documents contain the policy?

PROMPT Please sum up the objectives of the policy

IF NO: In practice, what objectives do the authority try to achieve when dealing with the problems of private renting in this area?

PROMPT Who decides what these objectives are?

13. Looking back over the last 12 years, have there been any changes in the objectives of local authority policy, whether formal or informal?

IMPLEMENTATION: REPAIRS & IMPROVEMENTS.

Now I'd like to ask about practice in the field of getting repairs and improvements done to houses - HMO's later.

- 14. What is your best estimate of the proportion of privately rented houses that were, in principle, eligible for grant aid, in
 - i) 1980?
- ii) 1985?

PROMPTS

Where furnished houses in a worse or better condition than unfurnished?

15. What has been the authority's policy about declaring improvement areas since 1974?

PROMPTS

Number? Types of areas? Pattern of declaration over time?

- 16. What have been the priorities for approving improvement grants
 - i) between 1974-1980?
 - ii) between 1980-1985?

17. SHOW CARD B.

Which of the statements on the CARD best describes your practice in dealing with unsatisfactory private rented houses?

PROMPTS

- a) Authority takes initiative. Seeks out unsatisfactory conditions and deals with them comprehensively.
- b) Authority takes initiative. Deals selectively.
- c) Authority reacts to evidence of unsatisfactory conditions on the basis of tenants" complaints &/or applications for grants from LL/Agents/Tenants.
- d) None of these. (please describe)

Is this the same in HAA's?

18. SHOW CARD C.

In what circumstances are the following procedures used by the authority when it is seeking to deal with unsatisfactory physical conditions in private rented property?

PROMPTS

CPO?
Closing Order?
Service of Compulsory Improvement Notice?
Repair Notice?
Statutory Abatement Notice?
Letters &/or vists to LL/Agents to pursuade and inform?

Same in HAA's? Committee approval required?

19. How effective are statutory enforcement procedures in getting unsatisfactory conditions dealt with?

PROMPTS

Procedural problems?

Does service of repair & other notices lead to LL's selling to other LL's?

- 20. What changes to statutory enforcement procedures would be of most help to this authority in dealing with unsatisfactory physical conditions?
- 21.a) What is the authority's policy and practice about consulting and involving tenants when dealing with unsatisfactory conditions?
- b) What has been the experience of the authority of awarding improvement grants to private tenants?

22. SHOW CARD D.

What standard is required for each item on the CARD when a private rented house has an improvement grant?

PROMPTS
Roof
Window frames
DPC
Plastering
Staircase
External doors

How far are standards negotiable and under what circumstances?

Have standards changed in any way since 1974?

23. What changes to the system of improvement grants would be of most help to your authority in dealing with unsatisfactory physical conditions in the PRS?

PROMPT

What impact do you think Equity sharing loans would have?

- 24. a) In the experience of this authority, are 'new' LL's more willing to deal with unsatisfactory conditions than more long standing LL's?
 - b) In practice, has the rate of improvement to unsatisfactory property been any different comparing that owned by 'new' LL to that owned by more long standing LL?
 - c) Is there any difference in willingness to improve unsatisfactory conditions between LL of furnished and unfurnished property?
- 25. Has the authority developed any initiatives of its' own or in partnership with other agencies, which deal with unsatisfactory condition in the PRS or aim to affect the supply of private rented housing?

HOUSES IN MULTIPLE OCCUPATION.

26. SHOW CARD E.

Which of the phrases on the CARD best describes your authority's policy to deal with unsatisfactory conditions in HMO's?

- a) Takes initiative. Seeks out all HMO's and deals with them.
- b) Reacts to evidence of unsatisfactory conditions on basis of tenants' complaints and other evidence and deals with them.

PROMPTS

- By: i) Conversion to self-containment?
 - ii) Improvement of all HMO's to higher standards by enforcement & grant action (continued)

iii) Improvement of some HMO's on selective basis to higher standards by enforcement and grant action?

Is this the same in HAA's?

27. Does the authority adopt the IEHO's standards for HMO's?

IF NO: Are the authority's standards higher or lower?

28.

How much of a priority did HMO work have within the authority in:

- i) 1975?
- ii) 1980?
- iii) 1985?

PROMPTS

Higher priority than other work, about the same, or lower priority than other work?

IF PRIORITY HIGHER NOW: Why is this?

29. What problems does an EHO(or appropriate officer) find in trying to secure better conditions in HMO's in this authority?

PROMPT

How much discretion do officers have over inspection and standards?

- 30. How effective have you found statutory notices as a way of enforcing standards in HMO's?
- 31. What is the authority's current policy about awarding Special Grants?
- 32. What changes to grants & to statutory enforcement powers would be most helpful to this authority to remove unsatisfactory conditions in HMO's?

PROMPT More discretionary powers made mandatory dutiés?

OTHER POLICIES AND SUMMING UP.

33. Apart from certificates of availability for letting, what conditions does the authority place upon improvement grants?

PROMPTS

Fair Rents? All Cases? Anything else?

- 34. Are conditions monitored to ensure they are not breached?
- 35. What steps are taken if conditions are breached?

36. Apart from cases where improvement grants are paid, what policy does the authority have about private rents, if any?

PROMPT

Does it actively try to ensure that fair rents are registered?

Is the level of rents in furnished lettings a cause for concern?

IF YES: What steps has the auhtority taken in response to these concerns?

- 37. Does the local authority calculate Housing Benefit on the full rent paid or Fair Rents, or equivalent?
- 38. Would the authority like to see any changes in the law concerning landlord-tenant relations?

PROMPTS

Rents Harassment Lettings agreements Other

- 39. How do you see the future of private renting in this area, say over the next 5 years?
- 40. Any further comments not covered so far?

THANK YOU FOR YOUR HELP