INVESTIGATIONS INTO REACTIONS OCCURRING DURING THE TREATMENT OF PROTEINS VITH FORMALDIEHYDE

Thesis submitted by William Roy Smith, B.So. for the Degree of Doctor of Philosophy in the University of Sheffield November 1951



# **IMAGING SERVICES NORTH**

Boston Spa, Wetherby West Yorkshire, LS23 7BQ www.bl.uk

# BEST COPY AVAILABLE.

# VARIABLE PRINT QUALITY

#### SUMMARY

Compounds of several classes have been prepared as models for groupings that could possibly be formed during the treatment of proteins with formaldehyde.

The formation of cyclic methyleneimines from primary aliphatic amines and formaldehyde (Cambier and Brochet, Bull.Soc.Chim., 1895, (3), 13, 392) has been confirmed and a compound formulated by Kempf (Annalen, 1890, 256, 219) as a methylene bis amine has been shown to be the cyclic methyleneimine. Both the above compounds and methylene bis secondary amines are unstable to mineral acids.

Further examples of N-hydroxymethyl amides (Einhorn, Annalen, 1905, <u>343</u>, 207) have been prepared and approximate dissociation constants in weak alkali measured. They have also been shown to be unstable to acids.

Several methylene bis amides have been prepared and shown to be highly stable to acid and alkaline hydrolysis. Derivatives of N-hydroxymethyl amides in which the hydroxyl group is replaced by: (a) alkoxy, (b) thio-alkyl, (c) acyloxy, (d) primary and secondary amino groups, have been prepared. These are all unstable in various degrees to acids and alkalis and such groups are not likely to confer increased acid and alkali resistance to proteins, bearing in mind, however, that the stability of a group in a macromolecule is not necessarily of the same order as that in a compound of small molecular weight.

N-benzoyl tyrosine has been found to be less reactive to formaldehyde than tyrosine. A condensation product has been isolated from an alkaline medium but no reaction has been observed in acid, neither could condensation be brought about between hydroxymethyl amides and N-benzoyl tyrosine.

Several model compounds containing a peptide link have been synthesized by way of phthalyl-amino intermediates. Reaction with formaldehyde has been attempted under a variety of conditions, in each case with a negative result. It is, therefore, thought unlikely that the peptide group plays any part in the reaction of proteins with formaldehyde. The author wishes to express his thanks to Dr. D. H. Pescock and Professor R. D. Heworth, F.R.S. for their constant help and advice and to the Imperial Chemical Industries Limited for a grant during the tenure of which this work was carried out.

# INDEX

٠	4
•	7
٠	8
•	17
٠	21
•	37
٠	45
٠	51
•	53
•	54
•	60
٠	66
•	73

# INTRODUCTION and

HISTORICAL

#### INTRODUCTION

The reaction of formaldehyde with proteins has been of interest in the field of applied chemistry for many years since the introduction of leather tanning with formaldehyde. Theoretical interest arose from the researches of Sörensen (Biochem. Z., 1908, <u>7</u>, 45) on the formol titration of amino acids and peptides and its importance today lies in its use for the preparation of diphtheria and tetanus toxoids from toxins and for hardening and conferring acid and alkali resistance on proteins for the production of plastics and fibres. This present study is mainly concerned with reactions taking place when protein fibres are hardened.

The industrial production and subsequent hardening of protein fibres is essentially the same whatever the protein and a general survey of the methods has been given by Traill (Chem. & Ind., <u>1945</u>, 58).

An alkaline solution of the protein is allowed to mature, then is extruded into an acid coagulating bath and the ensuing fibres hardened by passing them through an aqueous solution of formaldehyde buffered at pH 0 followed by drying at an elevated temperature. Thus there is the possibility of reactions pocurring whilst in the hardening bath and also during the ensuing heat treatment.

On account of the number of reactive centres in a protein molecule the reaction with formaldehyde is necessarily complex since it may react with any one of a number of functional groups or, where steric conditions are favourable, form methylene bridges between two reactive groups. The extent to which these reactions take place under various conditions is by no means fully understood but it seems probable that modification of the mechanical properties of proteins is brought about by intermolecular methylene bridging.

Moreover the reactions with formaldehyde may be fast, slow, reversible or irreversible, so that the time of contact with the protein will in all probability have a major effect upon the nature of the final product.

This thesis is concerned with a study of some of the possible reactions between formaldehyde and proteins by observations on the reactivity of model compounds to formaldehyde and also the nature and stability of the ensuing reaction products. Though model compounds are undoubtedly useful for the elucidation of the complex reactions occurring, it must be borne in mind that the properties of such substances may be appreciably different when attached to a molecule of such a size as a protein. This change in properties is illustrated by the case of polyamides (nylon) and more so in the case of polyesters (terylene) which are much more stable to all conditions of hydrolysis than are small molecular weight smides and esters.

## HISTORICAL

It is well known that formaldehyde exists mainly in polymeric forms owing to the instability of the monomer. These polymeric forms range from water soluble methylene glycol and di and trioxymethylenes,  $H(OCH_2)_n \cdot OH$ , n = 1, 2 or  $3 \cdot \frac{k_0}{k}$  insoluble polyoxymethylenes where n = 100or more but physical measurements have shown that aqueous solutions of formaldehyde exist chiefly as the hydrate or methylene glycol, hence certain reactions may be considered as condensations by virtue of the two hydroxyl groups. Walker (Formaldehyde, 1944, Reinhold Pub. Corpn., New York) has given a detailed account of the nature of formaldehyde and its polymeric hydrates.

The most usual reaction of formaldehyde is condensation with a reactive hydrogen atom to form an hydroxymethyl compound. Some hydroxymethyl derivatives are stable, others under certain circumstances condense with a further reactive hydrogen atom to form a methylene link:

 $R_*H + HO_*CH_2 + OH \implies R_*CH_2 + OH + H_2O$ 

 $R.CH_2.OH$   $H.R' \implies R.CH_2.R' + H_2O$ 

This may take place either intermolecularly to form a methylene bridge or intramolecularly giving a cyclic compound. A further possibility is that several molecules of formaldehyde will react to form polyoxymethylenes.

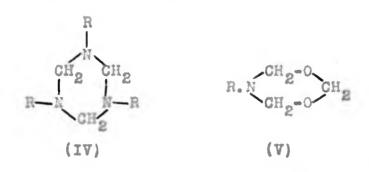
R.CH<sub>2</sub>.OH + n HO.CH<sub>2</sub>.OH  $\implies$  R.CH<sub>2</sub>.(OCH<sub>2</sub>)<sub>n</sub>.OH

# Formaldehyde and Frotein Functional Groups The primary amino group

Of the functional groups present in proteins the reactions of the primary amino group have received most attention and a brief review of the work published up to 1944 has been given by Walker (loc. cit.)

The problem was first studied by Koltoff (Bull. Soc. chim., 1885, 43, (1), 112) who treated ethylamine with aqueous formaldehyde and obtained an oil which he formulated as a Schiffs base (I,  $R = C_2H_5-$ ) R.NaCH<sub>2</sub> R.NH.CH<sub>2</sub>.OH ( $C_6H_5$ .CH<sub>2</sub>.NH.)<sub>2</sub>CH<sub>2</sub> (I) (III) (III)

Later Henry (Bull. Acad. roy. Belg., 1893, (3), <u>26</u>, 200; ibid., 1894 (3), <u>28</u>, 355; ibid., 1895, (3), <u>29</u>, <u>23</u>.), in a comprehensive series of experiments claimed to have obtained hydroxymethyl derivatives (II) of a number of primary amines but could not purify them since drying over caustic potash gave oils which were distillable and which analysed for Schiffs bases (I). The only crystalline derivative isolated was obtained from benzylamine and formaldehyde. This melted at 43<sup>o</sup> and was first (ibid., 1894, (3), <u>28</u>, 355) described as the hydroxymethyl amine (II,  $R = C_6H_5$ .CH<sub>2</sub>-) but was later (ibid., 1897, (3), <u>33</u>, 407) identified as the Schiffs base (I,  $R = C_6H_5$ .CH<sub>2</sub>-). The structure had not been finally decided until studies by Cambier and Brochet (Bull. soc. chim. 1895, (3), <u>13</u>, 392) showed that although the empirical formula given by Henry (loc. cit.) was correct, the molecular weight measured by freezing point depression in benzene corresponded to a trimeric molecule. They therefore suggested the cyclic structure (IV)



Duden and Scharff (Annalen, 1895, <u>288</u>, 218) produced confirmatory evidence by showing these compounds to react as tertiary bases. It now seems certain that the action of equivalent quantities of formaldehyde on primary aliphatic amines is to produce cyclic trimers, however physico-chemical methods of analysis indicate that each amino group is capable of forming unstable hydroxymethyl derivatives with either one or both hydrogen atoms substituted. The formulation of the Schiffs base appears to be of little importance in the aliphatic series since it is too unstable for isolation and characterisation.

The cyclic methyleneimines (IV) are readily

prepared by adding to an aliphatic amine an equivalent quantity of formaldehyde. A vigorous exothermic reaction ensues after which the product, if one of the lower members of the series, may be separated by the addition of solid potassium carbonate. The higher members,  $> C_3$ , are insoluble in water and separate as an oily top layer.

Then simple primary amines are treated at low temperature with a large excess of aqueous formaldehyde cyclic triformals (V) are formed. Bergman et al. (hoppe-Seyl. Z., 1923, <u>131</u>, 18. Ber., 1924, <u>57</u>, 662) isolated compounds of this type by extracting the reaction mixture with other followed by fractional distillation. They form stable salts and distillation with phosphoric acid yields the theoretical quantity of formaldehyde.

Besides condensing with primary amines, formaldehyde may also act as a methylating agent producing both secondary and tertiary amines. This was first demonstrated by Plöchl (Ber., 1888, 21, 2117) who heated a solution of ammonium sulphate with excess formaldehyde for 50 minutes and isolated trimethylamine sulphate from the reaction mixture. This reaction was confirmed by Werner (J.C.S., 1917, 111, 844) who also showed that monomethylamine and dimethylamine were produced simultaneously. The methylation of amines with formaldehyde has been developed by Clark, Gillespie and Weisshaus (J.A.C.S., 1933, 55. 4571) who find that the presence of acids enhances the reaction.

## The secondary amino group

Although the secondary amino group may occur in proteins to only a limited extent, the reaction of formaldehyde with this group may be of importance on account of the possibility of methylation of a primary amino group to a secondary methylamino group.

The first record of the isolation of the products of reaction of formaldehyde and secondary amines is given by Koltoff (Bull. Soc. chim., 1885, (1), 43, 112) who obtained methylene <u>bis</u> diethylamine (VI,  $R = C_2H_5$ -) as a distillable oil upon treatment of dethylamine with aqueous formaldehyde.

R2N.CH2.KR2	RgN.CH2.OH
(VI)	(VII)

Ehrenberg (J.pr.Chem., 1887, (2), <u>36</u>, 117) and Henry, (Bull. Aced. roy. Belg., 1893, (3), <u>26</u>, 200) prepared a series of similar compounds and gave them the same formulation but later (1bid., 1894, (3), <u>28</u>, 355) using the same method of preparation, but drying the product with potassium carbonate instead of caustic soda, produced oils which he claimed were hydroxymethyl amines (VII). These would not distil at constant temperature, therefore they could not be purified and vapour density determinations on the orude material in aniline vapour gave values which approximated to those expected for hydroxymethyl amines. Since treatment with solid caustic soda yielded methylene bis amines (VI), Henry (loc. cit.) assumed that water was eliminated from the hydroxymethyl amines (VII) by such treatment. It seems quite likely, however, that Henry's hydroxymethyl derivatives are in reality crude samples of methylene bis amines, although it is not possible to decide with any certainty which of the two structures they possess.

#### The amide group

Extensive studies by Einhorn and his co-workers (Annalen, 1905, 343, 207. ibid., 1908, 361, 113) have shown that in aqueous alkaline media one molecule of formaldehyde will condense with one molecule of an amide to form the hydroxymethyl derivative (VIII).

 $\frac{R \cdot CO \cdot NH}{(VIII)} \qquad \qquad \begin{array}{c} R \cdot CO \cdot NH \\ R \cdot CO \cdot NH \\ R \cdot CO \cdot NH \end{array} \qquad \qquad \begin{array}{c} R \cdot CO \cdot NH \cdot CH_2 \\ R \cdot CO \cdot NH \end{array} \qquad \qquad \begin{array}{c} R \cdot CO \cdot NH \cdot CH_2 \cdot R^* \\ R \cdot CO \cdot NH \end{array}$ 

In soid media the product is a methylene bis amide (IX). Hydroxymethyl amides, although somewhat unstable, can in most cases be isolated chemically pure, on the other hand, methylene bis amides are high melting compounds stable to conditions of acid and basic hydrolysis.

The hydroxymethyl group shows a high degree of reactivity and condensation reactions have been brought about with aromatic nuclei (Einhorn, los. cit., Haworth, McGillivray and Peacook, J.C.S., <u>1950</u>, 1493; Downs and Lions, J.A.C.S., 1950, <u>72</u>, 3053) giving compounds of type (X, R<sup>1</sup> = substituted benzenes or nephthols).

Condensation will also occur with secondary amines (X, R' = R", F. Einhorn, loc. cit.), alcohols and mercaptans (X, R' = R"O- or R"S-, Kadowaki, Bull. Chem. soc. Japan, 1936, 11, 248. Sorenson, U.S. Pat., 2,201,927. Albrecht, Frei and Sallmann, Helv. ohim. Acta, 1941, 24, 233E.) and in certain instances primary amines (Burke, J.A.C.S., 1947, 69, 2136. Fraenkel-Conrat and Olcott, ibid. 1948, 70, 2673.)


# The secondary amide linkage

No formaldehyde condensation products of simple N-substituted amides have as yet been prepared. Einhorn (loc. cit.) treated N-ethyl benzamide (XI) and N-ethyl isovaleramide (XII) with formaldehyde in both aqueous acid and basic media but could only isolate the unchanged starting material. He did, however, succeed in isolating

a monohydroxymethyl  $\propto \beta$ -dimethyl urea (XIII).

$$C_{6}H_{5}$$
.CH<sub>2</sub>.CO.NH.C<sub>2</sub>H<sub>5</sub>  
(XI) CH<sub>3</sub>CH.CH<sub>2</sub>.CO.NH.C<sub>2</sub>H<sub>5</sub>  
(XII) (XII)

Diketopperazine, which contains two secondary amide groups, behaves somewhat differently and will readily form the dihydroxymethyl derivative (XIV). (Cherbuliez and Feer, Helv. chim. Acta., 1922, 5, 678).



#### The hydroxyl group

The primary reaction products of alcohols and formaldehyde under neutral or alkaline conditions are hemiacetals (XV) but none have been isolated owing to their instability. Evidence for their formation is based on physical measurements. Under acid conditions hemiacetals condense with a further molecule of alcohol giving formals (XVI) which are stable enough for isolation. RO.CH<sub>2</sub>.OH (XV) (XVI) Formals are stable to alkali but are readily hydrolysed to formaldehyde and alcohols in the presence of acid.

### The sulphydryl group

Formaldehyde reacts with mercaptans to give this analogues of hemiacetals and formals, these being much more stable than the oxygen analogues. The nature of the this hemiacetal (XVII) is sufficiently definite to enable mixed mercaptals (XVIII) to be prepared from it, (Posner, Ber., 1903, <u>36</u>, 296).

RS. CH 2. OH	RS. CH2. SR"
(XVII)	(XVIII)

### The phenolic residue

A large amount of literature has been published concerning the nature of the phenol-formaldehyde reaction. This has been fully reviewed by Walker (loc. cit.) and by Finn, Megson and Whittaker, (Chem. & Ind., <u>1950</u>, S.849). Under alkaline conditions condensation takes place in the nucleus to give benzyl alcohols, e.g. (XIX) and acid conditions cause polynuclear condensation, the final product being a thermosetting resin. There has been no reported reaction involving the phenolic hydroxyl group.

HO.CH2 CH2.OH

(XIX)

#### Other functional groups

Of the remaining reactive groups the guanidyl is known to react (Fraenkel-Conrat and Olcott, J.A.C.S., 1946, <u>68</u>, 34) and although a orystalline formaldehyde derivative of methyl guanidine sulphate has been isolated, it is of a somewhat indefinite character.

The indole nucleus will react with formaldehyde in both acid and alkali, giving what are probably N-hydroxymethyl and ~-methylene <u>bis</u> derivatives respectively. (Fraenkel-Conrat et al., J. biol. Chem., 1947, <u>168</u>, 99).

The phenyl alanine aromatic nucleus may react in a similar manner to the tyrosine nucleus, the carboxylic acid group may form ethers of methylene glycol under condensing conditions and Levy (J. biol. Chem., 1935, <u>109</u>. 361) has shown that the glycxaline ring will not react under neutral conditions.

#### Formaldehyde and amino acida

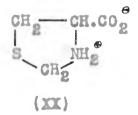
This subject has been adequately reviewed by French and Edsall (Recent advances in Protein Chemistry, Academic Fress, New York, 1945, vol. II, F.285) therefore only a brief account will be given here.

#### Glycine

Although glycine is the simplest of the series of mono amino mono carboxylic acids and is to a large extent typical of the series, it shows a somewhat more complex behaviour to formaldehyde than its homologues. The isolation of numerous compounds has been reported which in most cases are the products of reactions involving the uncharged amino group.

#### Cysteine

Formaldehydo reacts with cysteine alowly in acid solution and rapidly in alkaline medium to give thiszolidine-4-carboxylic acid (XX) which is highly stable towards sold and alkali.

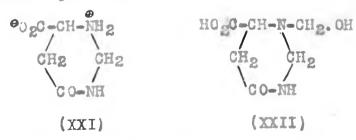


#### Serine and threonine

No products of reactions between formaldehyde and serine or threenine have been isolated. By analogy with cysteine, oxazolidine-4-carboxylic acid might be expected but the general instability of oxazolidines to acid and alkali suggests that should any analogous reaction take place the equilibrium will lie much further to the left than in the case of cysteine.

#### Asparagine

Asparagine and formaldehyde react to give 6-hydroxytetrahydropyrimidyl-4-carboxylic acid (XXI) as the primary product. A further molecule of formaldehyde will combine with this to form the methylol-imino derivative (XXII) which, however, is unstable and on standing in the presence of sulphuric acid is reconverted to the first product.



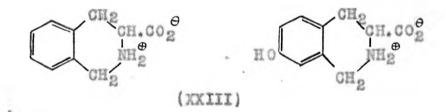
The study of aspartic and glutamic acids by optical rotation methods has indicated association of formaldehyde with the amino group in a similar manner to

the simple amino acids. The long period required for equilibrium to be attained suggests the possibility of a methylene bridge between the amino and carboxyl groups. Lysine

Fhysico-chemical methods show that both amino groups are capable of reacting with formaldehyde but no reaction products have been isolated. There is no positive evidence for methylene bridge formation.

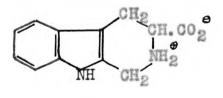
## Phenylalanine and tyrosine

Tetrahydroisoquinoline derivatives (XXIII) are formed on treatment of phenylalanine and tyrosine with formaldehyde under acid conditions.



#### Tryptophane

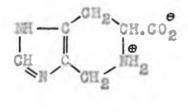
With moderately acid, neutral or slightly alkaline formaldehyde, tryptophane gives 3:4:5:6tetrahydro-4-carboline-5-carboxylic acid (XXIV).



(XXIV)

#### Histidine

Histidine reacts with formaldehyde in acid or alkaline solution in an analogous manner to tryptophane forming 1:2:5:6-tetrahydropyrido-3:4-imidazole-6carboxylic acid (XXV).



#### (XXV)

Further alkaline treatment with formaldehyde produces a monohydroxymethyl derivative which on heating or acidifying loses the added molecule of formaldehyde to revert back to the pyrido acid. The position of the hydroxymethyl group is not known.

## Arginine

No reaction products between formaldehyde and arginine have been isolated but both pH and optical rotation measurements indicate an initial fast reaction, involving one molecule of arginine and one of formaldehyde followed by a slow reaction involving a further formaldehyde molecule. It is suggested that methylene bridge formation occurs between the amino and guanidino nitrogen atoms but conclusive evidence is lacking.

# The Action of Formaldehyde on Froteins

A large amount of work has been published relating to this problem but the overall picture is still far from complete. It is almost certain that the hardening and insolublising action that formaldehyde has On proteins is due to the formation of stable methylene Gross links between the reactive residues. This was first suggested by Meyer (Biochem. Z., 1929, 208, 23) and has since received adequate confirmation from molecular weight determinations on formaldehyde treated proteins. These have shown there to be an increase in molecular weight of soluble proteins after both acid and alkaline formaldehyde treatment - as measured by osmotic pressure determinations -- of up to eight times that of the native protein. If the formaldehyde is allowed to react further, gelling occurs which prevents any further measurements (Fraenkel-Conrat et al., J.A.C.S., 1946, 68, 34. J. biol. Chem., 1949, 177, 477).

Chemical evidence for methylene bridging was given by Nitschmann and Hadorn (Helv. chim. Acta., 1944, <u>27</u>, 299) who found that the increase in weight of formaldehyde treated casein was less than that expected from its formaldehyde uptake and so concluded that water had been eliminated in condensations to form methylene bridges. No secount, however, was taken of errors due to solubility of the protein in the hardening liquors and there is also an inherent weakness in all formaldehyde content analyses on proteins.

The most usual method of analysis is to digest the protein with acid and steam distil the liberated formaldehyde which may then be determined by any of the standard processes. (Walker, loc. cit., chept.17). Alternatively the formaldehyde loss of the treatment liquors may be determined and after making a correction for absorbed formaldehyde by analysis of the wash liquors, the uptake of formaldehyde by the protein may be calculated. This latter method ignores errors due to protein solubility and for the former method there is no guarantee that all the formaldehyde is liberated.

Several workers have shown that under the conditions of acid hydrolysis the formaldehyde freed can react with certain smino acids, namely tryptophane. histidine, tyrosime and perhaps asparagine, to form cyclic derivatives which will not release formaldehyde in the presence of acids (see p.18-20). (Baudouy, C.R. Acad. Sci., 1942, 214, 692. Nitschmann and Hadorn, Helv. chim. Acta., 1943, 26, 1069. Fraenkel-Conrat et al., J. biol. Chem., 1947, 168, 99. Middlebrook, Blochem. J., 1949, 44, 17.) However reports are somewhat conflicting about conditions under which these stable compounds form. Nitschmann and Hadorn (loc. cit.) claimed that the best method of quantitatively liberating formaldehyde was to distil at a lower pH i.e. that of 0-1 molar phosphoric acid but there is doubt even about the acouracy of this.

On account of these facts it would therefore seem that any deductions made from quantitative estimations of formaldehyde uptaks will be unreliable.

The formaldehyde binding capacity of a protein needs careful definition since it is found that the strength with which it is bound varies to a considerable extent. Some formaldehyde may be removed by washing but there remains some which is only liberated by sold. Lumiere et al. (Bull. Soc. chim., 1908., (3), 35, 872) first noted that the gelatin-formaldehyde product liberated formaldehyde with warm water and since then Nitschmann and Hadorn (Helv. chim. Acta., 1943, 26, 1075) have shown that washing with running water had to be continued for three weeks before the wash water showed a negative test for formaldehyde. Similar observations have been made by Fraenkel-Conrat et al. (J.A.C.S., 1945, 67, 950) and by Traill (Chem. & Ind., 1950, 23). The latter paper reports that boiling formaldehyde hardened

ground nut protein with water for 60 minutes reduces the formaldehyde content to a constant value of 1.7. It is considered that such treatment removes labile hydroxymethyl groups and this has received some confirmation in the work of McGillivray (Ph.D. thesis, 1950, Sheffield University) who found that unwashed formaldehyde treated ground nut protein condensed with brom- $\beta$ -nephthol under the same conditions as would hydroxymethyl amides whereas when the protein had been washed very little condensation was observed.

# Participation of Frotein Functional Groups in the Formaldehyde Meastion

On account of the large amount of work published on this topic it is only possible to give here a brief outline of the methods used and conclusions drawn concerning the reactivity of certain groups. The amino group

The majority of experiments designed to prove that protein amino groups react with formaldehyde are based on the difference in formaldehyde bound by native proteins and proteins deaminated with nitrous acid by the Flimmer technique (J.C.S., 1925, 2651). In the presence of acetic acid neither amide nor guanidyl groups react with nitrous acid but other reactions do occur. Deaminated casein was shown by Nitsohmann and Hadorn, (Helv. chim. Acta., 1944, 27, 299) to have a yellowbrown colour and they suggested that nitroso groups were present in the protein. One possible centre for nitrosation is the tyrosine nucleus and Carpenter and Lovelace (Industr. Engng. Chem., 1944, 36, 680) claim that the loss in formaldehyde uptake of deaminated protein is equivalent to the number of amino groups removed and the absence of reaction with tyrosine.

Many workers have observed a fall in formaldehyde binding over a large pH range after deamination, these include Bowes and Pleass (J. int. Soc. Leath. Chem., 1939, 23, 365) and Highberger and his co-workers (J. Amer. Leath. Chem. Ass., 1939, 34, 131) on scleroproteins; Nitschmann and Hadorn (loc. cit.) on casein; Eaton (J. Immunol., 1937, 33, 419) on diphtheria toxin; Ross and Stanley (J. gen. Physiol., 1939, 22, 165) on tobasco mosaic virus and Wormall and Kaye (J. Soc. Chem. Ind., 1945, 64, 75) on several proteins.

Ross and Stanley (loc. cit.) postulate two simultaneous reactions of different rate since, provided deactivation of tobacco mosaic virus has not proceeded too far, partial reactivation may be obtained by dialysis or treatment with dimedon. This was confirmed in reaction rate studies by Wormall and Kaye (loc. cit.). Accetylation of amino groups has been shown by

Nitsohmann and Hadorn to have little effect on formaldehyde uptake and Fraenkel-Conrat and Mecham (J. biol. Chem., 1949, <u>177</u>, 477) found no increase in molecular weight after such treatment. This seems to indicate that although free amino groups are necessary for cross linking there is only necessity for one free hydrogen atom on the nitrogen in order to bind formaldehyde. This latter point, however, is contrary to the findings of Einhorn (loc. cit.) and also of the work presented in this thesis.

#### The amide group

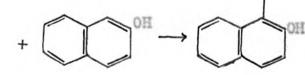
Until the comparatively recent studies of Wormall and Kaye (loc. cit.) and Fraenkel-Conrat et al. (J.A.C.S., 1945, <u>67</u>, 950) little consideration had been given to the possibility of the participation of amide groups in the formaldehyde reaction.

neutral hardening of casein, a further quantity of formaldehyde may be introduced by treatment in the presence of acids and salts. Deamination prevents reaction in neutral solution but the increase in uptake on acid treatment is observed, moreover deamidation has no effect on the neutral reaction but no further quantity is bound on salt-acid treatment.

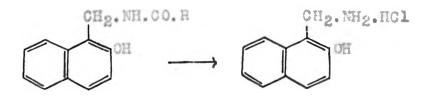
The conclusions of Fraankel-Conrat et al. (loc. cit.) are based on observations that formaldehyde uptake at pH 3.5 to 4 was in excess of the total number of basic groups present but found a correlation between the total basic and amide groups and the capacity to bind formaldehyde. For reasons previously given, this close correlation is thought to be coincidence but it seems quite probable that the qualitative deductions are It was also found that polyglutamine, which correct. contains a high proportion of amide groups bound more formaldehyde than any other macromolecular material.

Further evidence for participation was given by Haworth et al. (J.C.S., 1950, 1493) who condensed formaldehyde treated proteins with B-naphthol under the same conditions as required for the condensation of hydroxymethyl amides with 3-naphthol (Einhorn, loc. cit.). After hydrolysis the hydrochloride of 1-aminomethy1-2naphthol (XXVI) was isolated. This was considered to have been produced as follows:

CH2+NH.CO.R.



R.CO.NH. CHo. OR



#### (XXVI)

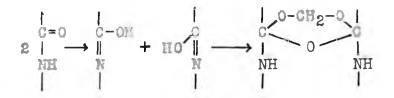
where R.CO.NH.CH<sub>2</sub>.OR' is any derivative of a hydroxymethyl amide that will condense with  $\beta$ -naphthol. Eromine analyses after condensation with 6-brom-2naphthol show that a greater number of such groups are introduced into the protein at pH 10 than at pH 0 which is to be expected since in acid solution the formation of methylene <u>bis</u> amides is the predominant reaction. The negligible amount of bromine introduced into silk fibroin is consistent with the absence of emide groups within the molecule.

# The peptide link

Evidence concerning the reactivity of the secondary amide group, -CO.NH-, with formaldehyde is rather conflicting but on the whole the evidence available shows that the peptide group is unlikely to participate in the reaction.

Investigations by Nitschmann and Hadorn (Helv. chim. Acta., 1944, 27, 299) have indicated both that the amino group reacts and that methylene bridging takes place on hardening casein with formaldehyde. They suggest that one point of linking is the peptide group and give as their reasons (a) the reaction with diketopiperazine (see p.14) and, (b) the reaction takes plece in two stages, an initial fast reaction followed by a slow reaction, the latter not being markedly altered by the presence of other reactive groups and the rate ourve being almost linear. This means that the concentration of one of the reactive groups must be almost constant and is therefore probably the peptide link.

Carpenter and Lovelace (Industr. Engng. Chem., 1942, <u>34</u>, 759) and Carpenter (Arch. Biochem., 1946, <u>9</u>, 159) say that polypeptide chains are too far apart to be bridged by a methylene group attached directly to the nitrogen atoms but suggest the possibility of a trioxymethylene ring after enclisation of the peptide link.



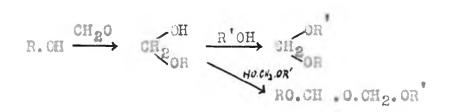
The fact that macromolecules such as silk fibroin, and polyglutamic acid which contain few functional groups other than the peptide link do not react with formaldehyde at pH 4 led Fraenkel-Conrat et al.

.

(J.A.C.S., 1945, <u>67</u>, 950) to conclude that the peptide group took no part in reaction with formaldehyde. The hydroxyl group

Nitschmann and Hadorn (Helv. chim. Acta., 1944, 27, 299) found that deaminated casein binds less formaldehyde than native casein at pH 5 to 6 after 48 hours' treatment but if the period of treatment is extended up to 38 days the uptake of formaldehyde reaches almost the same value as that of native casein. This is interpreted as a slow reaction taking place with the hydroxyl groups which have replaced the amino on deamination.

Carpenter and Lovelace (Industr. Engng. Chem., 1942, <u>34</u>, 759) found that native casein after similar treatment bound more formaldehyde than could be accounted for by the nitrogen-containing groups and suggested formation of acetals between the hydroxyl groups of adjacent peptide chains.



Since the evidence given in both of the above papers could be explained by polyoxymethylene chain formation it is

uncertain whether or not the hydroxyl group is reactive. The reactivity is doubted by Fraenkel-Conrat et al. (IACS., 1945, <u>67</u>, 950) on the grounds that silk fibroin binds so little formaldehyde.

#### Disulphide and sulphydryl groups

A considerable amount of work has been published concerning the reactions of the disulphide group with formaldehyde but as yet there is no conclusive evidence in favour of reaction in proteins.

Thiszolidine-4-carboxylic acid (XX) was

isolated by Middlebrook and Fhillips (Biochem. J., 1947, 41, 218) from hydrolysates of formaldehyde treated wool but no account is taken of the possibility of cysteine liberated during hydrolysis reacting with the free formaldehyde. They have suggested that there is an initial hydrolysis of the disulphide link to give a thiol and a sulphenic acid group which may react with formaldehyde.

#### The tyrosine residues

There are several conflicting reports as to whether or not tyrosine plays any part in the reaction of proteins with formaldehyde. Middlebrook and Phillips (loc. cit.) found that acid hydrolysates of wool which had been treated at pH 1, 6.7 or 10 contained no tyrosine identifiable obromatographically but later Middlebrook (Blochem., J., 1949, <u>44</u>, 17) showed that wool so treated gave the same tyrosine analysis as for native wool. In order to prevent any reaction occurring subsequent to treatment with formaldehyde Haworth, McGillivrey and Feacock (in press) added excess resorcinol during hydrolysis which removed the formaldehyde immediately it was freed. Tyrosine was shown to be present in this case whereas it was not present after hydrolysis without added resorcinol. This indicates that reaction with tyrosine occurs during hydrolysis and not in the formaldehyde treatment.

By treatment of zein with formaldehyde in anhydrous solvents at 100°, Croston (Industr. Ingng. Chem., 1950, <u>42</u>, 482) was able to obtain fibres of high tensile strength and stable to conditions of acid hydrolysis. He suggested that methylene cross links had formed between tyrosine residues and gave the following points as evidence:

- (1) The intensity of Millons test is reduced.
- (2) Only a small effect on partially iodinated fibres.
- (3) Similar results are obtained with other proteins, but gelatin, which contains no tyrosine, is not affected. This last reason is hardly valid since gelatine also has a very low amide content.

## Other functional groups

It is fairly certain that the guanidyl group of arginine residues and the indole nucleus of tryptophane react with formaldehyde but little is known about the glyoxaline ring of histidine or the carboxylic acid group. This latter group appears to be very unreactive, since polyglutamine binds very little formaldehyde and attempts to prepare the acid chloride of protein carboxyl groups have been unsuccessful (Traill, Chem. & Ind., <u>1950</u>, 23).

#### Model experiments

Extensive experiments with model compounds have been carried out by Freenkel-Conrat and Olcott (J.A.C.S., 1948, 70, 2673. J. biol. Chem., 1948, <u>174</u>, 827) in an attempt to find the groups concerned in methylene bridging. Their method was to mix the components with formaldehyde under various conditions and analyse the mixture for uncombined formaldehyde with dimedon at pH 4.6. When amines were present Van Slyke amino group determinations were made on the mixtures.

This method is of limited value since components which by themselves bind formaldehyde cannot definitely be said to have cross linked to other materials, moreover some methylene compounds may be unstable under the conditions of analysis.

Other experiments were made in an attempt to bind model compounds to proteins by methylene bridges. The results may be summarised as follows:

- (1) For amide-CH2-amine condensation, an acid medium is most favourable.
- (2) Isolated unstable condensation products of ecctamide with alanine and proline (XXVII), (XXVIII).

$$CH_{3}.CO.NH.CH_{2}.NH.CH(CH_{3}).CO_{2}H CH_{3}.CO.NH.CH_{2}.NH.CH_{2}CH_{2$$

- (3) Hydroxymethyl amides would not condense with amines.
- (4) Cyclic methyleneimines condensed with amides at pH 4 but not at pH 8.3.
- (5) Methyl guanidine can be bound by proteins rich in amino groups by treatment with formaldehyde over a pH range 4.2 to 8.5. A mixture of methyl guanidine sulphate and alanine bound more formaldehyde above pH 7 and below pH 5 than did the components alone.
- (6) Amide-CH<sub>2</sub>-guanidine links will not form under these conditions.
- (7) Amides can be bound by proteins and formaldehyde.
- (8) No evidence for methylene bridging between thioglycol and an amine or amide at pH 4.3 to 7.6 At pH 1.5 half an equivalent of formaldehyde is bound per -SH group. This may be due to the formation of HO. (CH<sub>2</sub>)<sub>2</sub>.S.CH<sub>2</sub>.S. (CH<sub>2</sub>)<sub>2</sub>.OH.
- (9) Froteins rich in amide groups will cross link with ammonia, primary amines and secondary diamines

in the presence of formaldehyde to form gels. Fraenkel-Conrat and Mecham (J. biol. Chem., 1949, <u>177</u>, 477) showdthat there is a molecular weight increase on such treatment. Similarly when excess small molecular weight amides or secondary amines are added these are bound in preference to methylene bridging between protein chains.

- (10) Neither threenine nor p-cresol react with formaldehyde alone but together they take up 1 mole of formaldehyde at pH 3.9, 5.5 and 6.8.
- (11) Froteins will bind phenols, indoles and imidazoles on treatment with formaldehyde in alkaline solution.
- (12) Gramicidin and formaldehyde will bind amines, alaning, proling and lysing over a wide pH range but the greatest binding takes place in alkaling solution. It is thought that the methylene bridge is attached to the tryptophane nitrogen atom.

## THEORETICAL

## THEORETICAL

## The Reaction of Formaldehyde with Amines

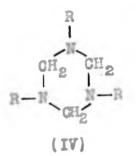
The products of the reaction of amines and formaldehyde were said by Henry (Bull. Acad. roy. Belg., 1894, (3), 28, 355) to be hydroxymethyl amines (I) (see p. 8). These he obtained as colourless oils which on dehydration with solid caustic potash gave Schiffs bases (II) which were also colourless oils.

R. NH. CH2. OH	R. N=CH2	R. MH. CH2. MH. R
(I)	(II)	(III)

The only crystalline product isolated was that from benzylamine which melted at 43° and which he (1bid., 1897, (3), 33, 407) considered to be the Schiffs base (II).

Kempf (Annalen, 1890, 256, 219) had previoualy obtained a base by heating benzylamine with methylene dichloride in a scaled tube which he claimed to be the methylene <u>bis</u> amine (III), melting at  $45 - 46^{\circ}$ . The preparation and analytical figures of several of its organic and mineral salts were given in confirmation of this structure.

The close proximity of the melting points of these two supposedly different compounds has not hitherto received comment but there is a possibility that they are one and the same substance. Accordingly the preparations were performed as reported in the literature and both products after orystallisation from dilute alcohol melted at  $50^{\circ}$  and were shown to be the same substance by mixed melting point. Elementary analysis and molecular weight measurements — by melting point depression in camphor — were in agreement with formulation as the trimer of the Schiffs base (IV), (R = C<sub>6</sub>H<sub>5</sub>.CH<sub>2</sub>.) as proposed by Cambier and Brochet (Bull. Soo. chim., 1895, (3), 13, 392).



The salts prepared by Kempf (loc. cit.) melted at the same temperature as the corresponding salts of benzylamine and the analyses quoted, although somewhat outside the limits of experimental error, are in all cases near to the values calculated for benzylamine salts. It therefore appears that treatment with organic or mineral acids breaks down the cyclic methylencimines to the amine and formaldehyde with the production of amine salts and it has been shown that the conditions used for preparation of the

hydrochloride, dilute acid, break down the trimer with release of formaldehyde.

It seems, therefore, that the only obtainable products from the reaction of primary amines and formaldehyde are cyclic methylensimines and that hydroxymethyl and methylene <u>bis</u> amines if they do exist under any conditions, are unstable.

This instability is probably of the same type as that of methylene glycol (V), aldehydeanmonia (VI) and methylenediamine (VII).

HO.  $CH_2$ . OH HO.  $CH_2$ .  $NH_2$   $H_2N$ .  $CH_2$ .  $NH_2$ (V) (VI) (VII)

No reason is known but it may be due to close proximity to two -I substituents i.e. -OH and -NHg thus it might be expected that any substituent on the nitrogen atom capable of reducing its electron releasing effect should help to stabilise these compounds. Hence although R.NH.CHg.OH is unstable the hydroxymethyl derivatives of nitroamines (VIII) may be isolated (woodcock, J.C.S., 1949, 1635), the nitro group acting as a cationoid substituent.

(VIII)

This would also account for the greater stability of hydroxymethylamides (IX) and methylene <u>bis</u> amides (X). It would not, however, account for the greater stability of cyclic methyleneimines (IV) or methylene <u>bis</u> secondary amines (XI).

> R.CO.NH.CH<sub>2</sub>.OH R.CO.NH.CH<sub>2</sub>.NH.CO.R (IX) (X)

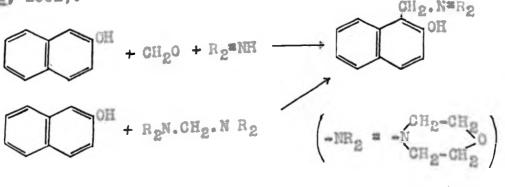
Secondary amines react with formaldehyde under " the same conditions to give methylene bis amines (XI)

 $\begin{array}{c} R_2 N \cdot CH_2 \cdot NR_2 \\ (XI) \end{array} \qquad \begin{array}{c} R_2 N \cdot CH_2 \cdot OH \\ (XII) \end{array} \qquad (XII) \end{array}$ 

Henry (loc. cit.) however, claims to have obtained unstable hydroxymethyl amines (XII) which eliminate water and formaldehyde on dehydration with caustic potash, to form methylene <u>bis</u> amines. Since these substances cannot be distilled at constant temperature, distillation giving (XI), it seems quite likely that these hydroxymethyl amines are in reality orude samples of methylene <u>bis</u> amines.

The non-isolation of hydroxymethyl secondary amines could be explained by the reasoning given for instability of such derivatives of primary amines and since it is generally accepted that methylene glycol and methylene diamine exist in aqueous solution there is no apparent reason why analogous solutions of hydroxymethyl amines should not exist. However the sparing solubility of all but the low homologues make it unlikely that more than a very small quantity could exist as such in solution.

Condensation reactions that would be expected to occur with hydroxymethyl amines have been shown by Feldman and Wagner (J. org. Chem., 1942, 7, 31) to take place with methylene bis amines and the products of the Mannich reaction between amines, formaldehyde and reactive groups can also be obtained from methylene bis amines and the appropriate reactive centre. Thus, for example,  $\beta$ -naphthol, formaldehyde and morpholine give the same product under comparable conditions as is obtained by reacting  $\beta$ -naphthol and methylene bis morpholine (Lieberman and Wagner, J. org. Chem., 1949, 14, 1001).





Mannich reactions will also take place with cyclic methylensimines of aromatic amines (IV, R = aryl group). This reactivity of methylens <u>bis</u> amines has been confirmed by condensing methylene <u>bis</u> piperidine (XI, R\_N-: piperidyl) with phenylecetyl glycyl amide to give the same product as obtained by inter-reaction of the amide, formaldehyde and piperidine (XIII).

Cyclic trimers and methylene <u>bis</u> amines are stable to alkalis and standing for a week at ordinary temperatures with N caustic soda has no effect on these substances. In acid solution they are unstable and break down to give free formaldehyde which may be estimated as the 2:4-dinitrophenylhydrazone by precipitation from Brady's reagent. Lamberton et al. (J.C.S., <u>1949</u>, 1641) showed that on rapid addition of 30 or more equivalents of at least 1 molar hydrochloric acid to methylene <u>bis</u> morpholine (XI, -NR<sub>2</sub> = morpholyl) followed by addition of Brady's reagent, precipitation only commenced after 10 minutes and was still slight even after 24 hours. If, however, the acid is added alowly to an aqueous solution - two equivalents in 35 minutes or if set aside with two equivalents of acid, precipitation commenced after 15-35 seconds under comparable final conditions of acidity. They also observed this phenomenon with hydroxymethyl nitroamines (VIII) and aminomethyl nitroamines (XIV) when on slow addition of acid 80-100% precipitation of formaldehyde was obtained, whereas rapid addition of excess acid led to only 10-20% precipitation in 24 hours. This was said to be due to formation of a stable cation (XV) which only slowly decomposed in the presence of acid, and confirmation was obtained from

 $\begin{array}{c} \mathbf{R}_{2} \mathbf{N} \cdot \mathbf{CH}_{2} \cdot \mathbf{NR}^{\prime} \cdot \mathbf{NO}_{2} \\ (\mathbf{XIV}) \end{array} \qquad \begin{array}{c} \mathbf{\Phi} \\ \mathbf{R}_{2} \mathbf{NH} \cdot \mathbf{CH}_{2} \cdot \mathbf{NR}^{\prime} \cdot \mathbf{NO}_{2} \\ (\mathbf{XV}) \end{array}$ 

oryoscopic determination of molecular weight in hydrochloric acid. The high apparent value in acid suggested that the compound existed mainly as the cation (XV) but the value obtained in water was one third of the formula weight which indicated decomposition in accordance with equation (A). On slow acidification the stronger base, (R<sub>2</sub>NH), reacts with the limited amount of acid and so upsets the equilibrium.

 $R_2NH + CH_2O + NHR' \cdot NO_2 \implies R_2N \cdot CH_2 \cdot NR' \cdot NO_2 + H_2O$  (A)

This stability is analogous to that of the quaternary salts of dialkylaminomethyl ethers (XVII) which were shown by Robinson and Robinson (J.C.S., <u>1921</u>, 1470) to be more stable than the free bases (XVI)

$$R_2N.CH_2.OR'$$
  $R_2NH.CH_2.OR'$   
(XVI) (XVII)

This stability has been confirmed in the case of methylene <u>bis</u> dibenzylamine (XI,  $H = C_{6}H_{5}.CH_{2}$ ) and shown also to apply to cyclic methyleneimines (IV) by a similar procedure with Brady's reagent. The reagent is a saturated solution of 2:4-dinitrophenylhydrazine in 2N hydrochloric acid which is also saturated with formaldehyde-2:4-dinitrophenylhydrazone so as to make solubility errors negligible. The cyclic trimer is slightly more stable than the methylene <u>bis</u> amine since only 60% of its available formaldehyde was released after the addition of two equivalents of acid in 30 minutes whereas similar treatment of methylene <u>bis</u> dibenzylamine gave an 86% dissociation.

Stability of the cations under discussion might be explained by the fact that the quaternary ammonium groups:(XVIII) and (XIX) are no longer strongly anionic (see p.40).



The amide group

Of the two condensation products of formaldehyde and amides very little has been published concerning their stabilities to acid and alkali. Further examples of hydroxymethyl amides and methylene bis amides have been prepared by the method first used by Einhorn (Annalen, 1905, 343, 207. 1908, 361, 113) and investigations into the stability towards sold and alkali have been made.

The types of derivatives studied are those of simple amides (IX) and those of amides containing a peptide link within the molecule (XXI) the latter type

$$\begin{array}{c} \text{R.CO.NH}_{2} \\ \text{(XX)} \\ \text{(XXI)} \\ \text{(XXI)} \\ \end{array} \begin{array}{c} \text{R.CO.NH.CH.CO.NH}_{2} \\ \text{I.CO.NH}_{2} \\ \text{$$

(XXII)

being used to investigate whether the inclusion of a peptide link had any effect on the reactivity of the amide group or conversely whether the amide group had any activating effect on the peptide link. It was thought that formaldehyde treatment may give a cyclic compound (XXII) by reaction with both the amide and the peptide nitrogen atoms. This, however, was not obtained, the only products being hydroxymethyl amides (XXIV) in alkaline medium and methylene bis amides (XXVI) in acid medium, the peptide group apparently notreacting.

R.COMI.CH2.OH	R.CO.NH.CH.CO.WH.CH2.OH
(XXIII)	(XXIV)
(R.CO.NH)CH2	(R.CO.NH.CH.CO.NH)2CH2 I
(2000)	(XXVI)

The hydroxymethyl and methylene bis amides studied were those of:

- (a) benzamide [Einhorn, loo. cit., (XXIII) and (XXV), R = C<sub>6</sub>H<sub>5</sub>-].
- (b) phenylacetamide (Haworth et al., J.C.S., <u>1950</u>, 1493, (XXIII) and (XXV), R = C<sub>6</sub>H<sub>5</sub>.CH<sub>2</sub>-].
- (c) phenylpropionamide [(XXIII) and (XXV), R = C6H5.CH2.CH-].

- (d) hippuramide,  $[(XXIV) and (XXVI), R = C_6H_5, R' = H].$
- (e) phenylacetylglycyl amide, [(XXIV) and (XXVI),

 $R = C_6 H_5 \cdot C H_2 - , R' = H].$ 

(f) phenylacetyl-dl-alenyl amide [(XXIV) and (XXVI), $R = C_6H_5.CH_2-, R' = CH_3-].$ 

The hydroxymethyl derivatives were prepared by the standard method of Einhorn (loo. oit.), by dissolving the amide in a warm aqueous 40% formaldehyde solution containing a little potassium carbonate and ellowing the hydroxymethyl amide to orystallise on cooling. Methylene <u>bis</u> amides were prepared by warming the amide with an acid-selt buffer solution at pH 0 similar in composition to that used for hardening fibrous proteins. This method tended to give low yields probably due to hydrolyais of the amide link.

Although most of the hydroxymethyl amides were stable enough to be isolated in a pure state, those of type (XXIV) melted over a temperature range which suggests that they decompose at their melting points. That of hippuramide (XXIV), ( $R = C_6H_5$ ., R' = H) was the most unstable, inasmuch as all attempts at recrystallisation resulted in reversion to the amide. The crude product, however, took part in the usual condensation resultions without any difficulty. Hydroxymethyl amides have been found to be stable in neutral aqueous solution at room temperature but to give up formaldehyde on warming and in the presence of acids and alkalis. The position of equilibrium could be found from the formaldehyde freed in solution. Since acid causes the methylene <u>bis</u> amide to be precipitated, no dissociation constant can be found, but that in alkaline solution has been measured.

Formaldehyde was determined gravimetrically as its 2:4-dinitrophenylhydrazone by quantitative precipitation with Brady's reagent (see p.44). Analyses were performed upon aliquot samples from standard solutions of hydroxymethyl amides and potessium carbonate in water. The equilibrium constant was calculated from the free formaldehyde content at equilibrium.

The constant could also be calculated from the formaldehyde present in an equilibrium mixture when alkaline formaldehyde was added to the amide.

Both of these methods gave comparable results but the latter method caused equilibrium to be reached more rapidly. The alkali present acts only catalytically since increase in quantity has no effect on the final position of equilibrium, it only affects the rate of dissociation.

Results show that at the concentrations used all hydroxymethyl amides studied reached equilibrium in the region of 100 hours at ordinary temperatures. The numerical values for monohydroxymethyl amides were of the same order, the values for each group of compounds, i.e. (XXIII) and (XXIV), being approximately the same. Dihydroxymethyl succinamide (XXVII), however, gave a much smaller percentege of formaldehyde but since the mechanism of dissociation is not known it is not possible to calculate a dissociation constant.

> CH2.CO.MI.CH2.OH CH2.CO.MI.CH2.OH (XXVII)

Dissociation in acid took place slowly along with the gradual crystallisation of the methylene <u>bis</u> amide. Theoretically this reaction should go to completion and 50% of the available formaldehyde be freed but this value was only slowly approached and after several weeks' standing at room temperature the reaction was not complete. Warming the hydroxymethyl amide with Brady's reagent was found to give only 91% of the formaldehyde, the remainder probably having reacted to form the methylene <u>bis</u> amide which is stable under these conditions.

Similar experiments on neutral hydroxymethyl amide solutions gave no precipitate even after having stood for several days but boiling with water immediately released formaldehyde which was detected, after cooling, with Brady's reagent.

In view of these results it seems that hydroxymethyl groups would neither be part of the irreversibly bound formaldehyde, since they would not be stable to washing, nor are they likely to confer acid and alkali stability to formaldehyde treated proteins.

Methylene <u>bis</u> amides are, in contrast, highly stable compounds. Their stability to acids is shown by the work of Haworth et. al. (loc. cit.) who found that 10 hours boiling with 4% alcoholic hydrochloric acid was needed in order to remove the formaldehyde with  $\beta$ -naphthol giving methylene <u>bis</u>  $\beta$ -naphthol. They are also stable to treatment with alkalis. Normal caustic soda has no effect on methylene <u>bis</u> phenylacotemide after being in contact for one hour at 90°. The methylene <u>bis</u> amide link therefore is undoubtedly one such link which is irreversible to washing and stable to acids and alkalis and therefore probably has an appreciable effect on the degree of hardening of proteins.

## Condensation of hydroxyme thyl mides with aronatic Compounds

The ready condensation which occurs between hydroxymethyl shides and activated aromatic nuclei

(Einhorn, loo. cit.) would suggest the possibility of methylene bridges being formed between amide groups and eromatic type nuclei during formaldehyde treatment of proteins. One such possibility is the tyrosine nucleus and as a model for tyrosine, p-cresol was used giving the expected condengation product (XXVIII).

R.CO.MI.CH2

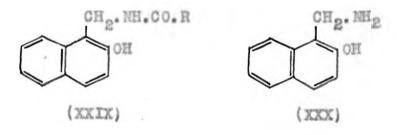
### (XIVIII)

Condensation can either be brought about by boiling the resotants in acidified alcoholic solution or by dissolving the hydroxymethyl amide in warm soldified p-cresol followed by distillation of the excess p-cresol under reduced pressure. Although no proof of the above structure has been sought, it is reasonable to expect that substitution takes place in the ortho position to the hydroxyl group. Two such condensation products have been prepared. These are:

3-benzamidomethylporesol (XXVIII,  $R = C_6H_5$ -), and 3-phenylacetylglycylamidomethylporesol (XXVIII,

 $R \simeq C_{6}H_{5}.CH_{2}.CO.NH.CH_{2}$ .

In addition to this, all the hydroxymethyl amides prepared have been condensed with  $\beta$ -naphthol to give N-substituted-l-aminomethyl-2-naphthols (XXIX) by heating acidified alcoholic solutions of the reactants (Einhorn, loc. cit.). Acid hydrolysis gives the parent l-aminomethyl-2-naphthol (XXX).

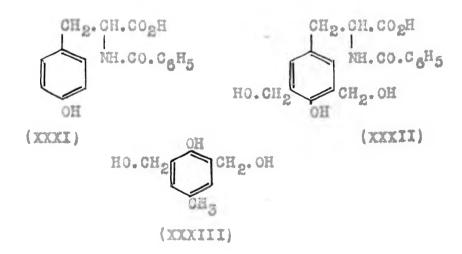


Attempting this condensation with N-benzoyl tyrosine (XXXI) as a model for protein tyrosine residues, under all conditions used gave unreacted benzoyl tyrosine, the methylene <u>bis</u> amide and some ethyl other of the hydroxymethyl amide (XXXVIII,  $R' = C_{2}H_{5}$ -) formed from the solvent, alcohol. Neither N-hydroxymethyl benzamide (XXIII,  $R = C_{6}H_{5}$ -) nor N-hydroxymethyl phenylacetylglycylamide (XXIV,  $R = C_{6}H_{5}$ .CH<sub>2</sub>-, R' = H) would react even after boiling for up to 5% hours.

## N-benzoyl tyrosine and formaldehyde

Since N-benzoyl tyrosine (XXXI), did not condense with hydroxymethyl amides in an analogous manner to p-cresol or  $\beta$ -naphthol, its reactions with formaldehyde were investigated.

It was found that treatment with formaldehyde in the presence of acids under conditions which gave methylene <u>bis</u> p-cresol and methylene <u>bis</u> (3-naphthol had no effect on N-benzoyl tyrosine. In the presence of caustic soda a condensation product was obtained, the analysis of which corresponded to a dihydroxymethyl derivative possibly (XXXII) but no further investigations into its structure or its reactivity were made. Under the latter conditions, p-cresol gives an analogous derivative (XXXIII). (Ullmann and Brittner, Ber., 1909, 42, 2539.)



#### Condensation of hydroxymethyl amides with alcohols

Formation of ethers by condensing hydroxymethyl amides with alcohols was first reported by Kadowaki (Bull. chem. Soc. Japan, 1936, <u>11</u>, 248) who prepared a series of ethers and thic ethers of dihydroxymethyl urea (XXXIV) by warming the reactants in the presence of hydrochloric acid.

Further analogues were reported by Sorenson (U.S. Pat., 2,201,927) who used phosphoric acid to catalyse the reaction and Albrecht et al. (Helv. chim. Acta., 1941, 24. 233E) prepared several benzyl ethers (XXXV) by treating the hydroxymethyl amide with benzyl elochol in the presence of formic acid. This method was further used by Haworth et al. (J.C.S., <u>1950</u>, 1493) to prepare benzyl ethers of simple hydroxymethyl amides (XXXV). Polyamides (nylon) react with formaldehyde and alcohols in the presence of acid catalysts to give ethers contained in units of type (XXXVI). (Lewis and McCreath, B.Pat., 582,517; 582,520. Cairns et al., J.A.C.S., 1949. 71, 651, 655).

-CO.N. (CH<sub>2</sub>) x. N. CO. (CH<sub>2</sub>) y-I CH<sub>2</sub>. OR CH<sub>2</sub>. OR

(XXXXVI)

It seems, therefore, that formaldehyde treatment of proteins could cause methylene bridging between alcoholic hydroxyl groups on one hand and either amides or the peptide link on the other.

Several ethers of types (XXXVII) and (XXXVIII) have been found to form readily when a suspension of a hydroxymethyl amide in an alcohol acidified with a little hydrochloric acid is allowed to stand at ordinary temperature for about 24 hours. More rapid formation is brought about by dissolving the hydroxymethyl amide in the warm acidified alcohol and allowing to stand, whereupon crystals of the ether are deposited on cooling.

Ethers prepared in this way from primary alcohols include: (XXXVII)  $R = C_6H_5$ -,  $R' = \underline{n}-C_4H_9$ -.  $R = C_6H_5$ .  $CH_2$ \*,  $R' = C_2H_5$ -,  $\underline{n}-C_4H_9$ -,  $-CH_2$ ·CH(NHCOC\_3H\_5).  $CO_2$ ·C\_2H\_5, (N-benzoyl serine ethyl ester). (XXXVIII)  $R = C_6H_5$ -; R' = H;  $R'' = CH_3$ -,  $C_2H_5$ -,  $C_6H_5$ .  $CH_2$ \*.  $R = C_6H_5$ ·CH\_2\*; R' = H;  $R'' = CH_3$ \*,  $C_2H_5$ \*,  $C_{6H_5}$ ·CH\_2\*.  $\underline{n}-C_{-H_7}$ -,  $\underline{1ao}-C_4H_9$ -,  $C_6H_5$ ·CH\_2\*.  $-CH_2$ ·CH(NH.CO.C\_6H\_5).  $CO_2$ ·C\_2H\_5\*.  $R = C_6H_5$ ·CH\_2\*,  $R' = CH_3$ \*,  $R'' = C_{2H_5}$ +,  $C_{6H_5}$ ·CH\_2\*. The formation of ethers from N-benzoyl serine ethyl ester indicates that the primary alcoholic group of the serine residues in proteins could link to an amide group via a methylene bridge.

All attempts to prepare analogous ethers of secondary and tertiary alcohols resulted in isolation of only the methylene <u>bis</u> amide, hence it appears that such links would not form between amide groups and threenine or other secondary alcoholic residues.

Thio ethers (XXXIX) have been found to form as readily their oxygen analogues and members of this series which were prepared include:

 $(XXXIX), R = C_{6}H_{5}, C_{6}H_{5}, CH_{2}, CO.NH.CH_{2},$ 

 $C_{6}H_{5}$ . GH<sub>2</sub>. GO. NH. CH(CH<sub>3</sub>)-; R<sup>+</sup> =  $C_{2}H_{5}$ -.

On account of the formation of these compounds, it may be concluded that a proton is eliminated from the mercaptan in the course of the reaction. This would be brought about from attack by the cation, R.CO.NH. $\operatorname{CH}_2^{\Theta}$ , formed after elimination of an hydroxyl ion in the presence of acid. The reaction with alcohols should occur in the same manner.

 $\begin{array}{c} \text{R}_{\bullet}\text{CO}_{\bullet}\text{NH}_{\bullet}\text{CH}_{2}\text{,}\text{OH} \xrightarrow{\mathbb{H}^{\Theta}} \text{R}_{\bullet}\text{CO}_{\bullet}\text{NH}_{\bullet}\text{CH}_{2}^{\Theta} + \text{H}_{2}\text{O} \\ \text{R}_{\bullet}\text{CO}_{\bullet}\text{NH}_{\bullet}\text{CH}_{2}^{\Theta} + \text{R}^{\circ}_{\bullet}\text{SH} \longrightarrow \text{R}_{\bullet}\text{CO}_{\bullet}\text{NH}_{\bullet}\text{CH}_{2}\text{,}\text{SR}^{\circ} + \text{H}^{\Theta} \\ \text{R}_{\bullet}\text{CO}_{\bullet}\text{NH}_{\bullet}\text{CH}_{2}^{\Theta} + \text{R}^{\circ}_{\bullet}\text{OH} \longrightarrow \text{R}_{\bullet}\text{CO}_{\bullet}\text{NH}_{\bullet}\text{CH}_{2}\text{,}\text{OR}^{\circ} + \text{H}^{\Theta} \\ \\ \text{R}_{\bullet}\text{CO}_{\bullet}\text{NH}_{\bullet}\text{CH}_{2}\text{,}\text{SR}^{\prime} \end{array}$ 

(XXXXIX)

This explanation of the reaction mechanism accounts for the non-reactivity of secondary and tertiary alcohols since the two -I substituents close to the hydroxyl group would hinder the removal of a proton and so the reaction to form the methylene <u>bis</u> amide would predominate.

The ethers condense with  $\beta$ -naphthol under the same conditions and with the same ease as do the parent hydroxymethyl amides. They also undergo alcoholysis when treated with alcohols in the presence of a little concentrated hydrochloric acid, either at ordinary temperature or more rapidly on warming. Thus the benxyl ether (XXXVIII, R = R" = C<sub>6</sub>H<sub>5</sub>.CH<sub>2</sub>-, R' = H), when dissolved in warm acidified ethyl alcohol deposits orystals of the ethyl ether (XXXVIII, R = C<sub>6</sub>H<sub>5</sub>.CH<sub>2</sub>-, R' = H, R" = C<sub>2</sub>H<sub>5</sub>-) on cooling.

Although stable in neutral solution even on boiling — no positive reaction to Schiffs reagent — the others are slowly hydrolysed when in contact with acids and alkalis at room temperature although they are more stable than hydroxymethyl emides. Whereas hydroxymethyl emides will dissociate in the presence of a small quantity of potassium carbonate, no such dissociation was observed with the others — no formaldehyde detectable

with Brady's reagent. A slow dissociation was, however, observed in the presence of molar caustic soda but quantitative measurements of the dissociation constant could not be made because of their sparing solubility and because formaldehyde undergoes a Cannizzaro reaction at this pH. The final product of acid hydrolysis is the methylene bis amide along with liberation of formaldehyde.

A considerably greater stability is shown by these ethers than by the ethers of hydroxymethyl secondary amines (XVI) prepared by Robinson and McLeod (J.C.S., 1921, 1470) which may be accounted for in the same way as for the parent hydroxymethyl compounds (p.40).

The stability of the ethers of hydroxymethyl amides increases with the higher members of the series, this being illustrated by the inability to isolate N-ethoxymethyl benzamide (XXXVII,  $R = C_6H_5$ -,  $R' = C_2H_5$ -), the methylene bis amide being the only product obtained. Although the butyl ether (XXXVII,  $R = C_6H_5$ -,  $R' = n-C_4H_9$ -) may be isolated and purified, it is an oil which decomposes to the methylene bis amide on standing at ordinary temperatures over a period of a few weeks. All the other ethers prepared were unchanged even after many months.

This ethers are more stable to both acid and alkali than their oxygen analogues. The greater stability to acids is shown by the appreciably longer time of boiling necessary for them to condense with  $\beta$ -naphthol. Oxygen ethers will condense in 20 minutes but the this ethers will only condense in the same yield after 3 hours boiling under similar conditions of acidity. After shorter periods of treatment the unchanged material has been recovered. The relative stability to alkali of the sulphur and oxygen ethers has been shown by the dissociation of suspensions in N caustic sode (p.118).

In light of these results it appears that the presence of ethereal and sulphide links in proteins would neither confer acid nor alkali stability to the molecules but the formaldehyde contained therein may be stable to prolonged washing.

#### Condensation of hydroxymethyl amides with amines

The only known acyclic compounds containing a methylene link between an amide and a primary amino group have been reported by Fraenkel-Conrat and Olcott (J.A.C.S., 1948, 70, 2673) who prepared (XL) and (XLI) by treatment of acetamide and alanine or proline with aqueous formaldehyde for 3 days at ordinary temperatures.

> CH<sub>3</sub>.CO.NH.CH<sub>2</sub>.NH.CH(CH<sub>3</sub>).CO<sub>2</sub>H (XL)

CH<sub>3</sub>.CO.NH.CH<sub>2</sub>.N CH-CH<sub>2</sub> CH-CH<sub>2</sub> COOH

(XLI)

These were found to be very unstable compounds which decomposed on attempted recrystallisation and could only be purified by precipitation with chilled alcohol from ice-cold aqueous solutions.

In a patent specification on textile finishers Sallmann and Graenacher (U.S.Pat., 2,448, 125) reported the production of new basic materials by treating hydroxymethyl amides with aliphatic amines and paraformaldehyde in glacial acetic acid as solvent. They suggested that their compounds had structure (XLII) but no experimental proof or even methods of purification were given.

Similar conditions were used in an attempt to condense hydroxymethyl benzamide with methylamine to give  $(\Sigma LII, R = C_6H_5-, R' = CH_5-)$  and a basic compound was obtained in small yield, the major product being benzamide. The hydroxymethyl compound was found to condense without the necessity of paraformaldehyde being present, by the following method. A solution of hydroxymethyl emide and methylamine in acetic acid was warmed to 75° for 30 minutes after which the solvent was eveporated under reduced pressure. Nater precipitated benzamide from the cily residue and caustic sode on the filtrate caused the base to separate.

Analysis and molecular weight determination by melting point depression of camphor — indicated that the structure of the base was not (XLII) but was (XLIII,  $R = C_{0}H_{5}$ ,  $R' = CH_{3}$ ) and preparation of the n-butyl homologue gave a compound whose analysis agreed with this formulation (XLIII,  $R = C_{6}H_{5}$ ,  $R' = n-C_{4}H_{9}$ ). Further members of this series were prepared from hydroxymethyl phenylecetamide and methylamine (XLIII,  $R = C_{6}H_{5}$ ,  $R' = C_{6}H_{5}$ ,  $CH_{2}$ ,  $R' = CH_{3}$ )  $R.CO.NH.CH_{2}$ , NHR' (R.CO.NH.CH<sub>2</sub>)<sub>2</sub>, NR' (XLII) (XLIII) and hydroxymethyl propionamide and methylamine (XLIII,  $R = C_{B}H_{5}$ .  $CH_{2}$ .  $CH_{2}$ ,  $R' = CH_{3}$ .

During these last two preparations a reaction between the hydroxymethyl amides and the acetic acid solvent was observed. Dilution of the oily residue obtained after removal of the solvent gave a copious white crystalline material which was sparingly soluble in hot water and very soluble in cold alcohol. This was therefore not the amide as was produced in the case of hydroxymethyl benzamide.

Analytical figures suggested the structures  $(XLIV, R = C_6H_5, CH_2 - or C_6H_5, CH_2 -)$ , acetyl esters of the hydroxymethyl amides. Confirmation was obtained by synthesis from the hydroxymethyl amides and acetic acid under the same mild conditions as used for condensation with amines.

No estere of hydroxymethylamides have previously been reported and since such stable compounds can be prepared ester links must be considered as possible bridges in formaldehyde treated proteins. These esters condense with β-naphthol with the same ease as do hydroxymethyl amides, both at room temperature and on boiling. Their stability to acids and alkalis is intermediate between hydroxymethyl amides and ethers of

 $R.CO.HH.CH_2.O.CO.CH_3$  (XLIV)

hydroxymethyl amides. They are stable to boiling water but formaldehyde is liberated in the presence of acids and alkalis. It would seem, therefore, that these ester links in proteins would be water stable but would not confer acid and alkali resistance.

Condensations between amines and dihydroxymethyl ured to give triazines (XLV) have been reported by

> R.N.CR2-NH CH2-NH (XLV)

Burke (J.A.C.S., 1947, <u>69</u>, 2136) who found that good yields were obtained by boiling aqueous solutions of the reactants for two hours. These conditions also suffice for the reaction between hydroxymethyl amides and amines but as before only poor yields are obtained. Hydroxymethyl benzamide was condensed with <u>n</u>-butylamine by this method.

All attempts to prepare <u>n</u>-butyl homologues of phenylacetamide (XLIII,  $R = C_6H_5$ . CHg<sup>\*</sup>,  $R' = \underline{n} - C_4H_9 -$ ) and phenylpropionamide (XLIII,  $R = C_6H_5$ . CHg<sup>\*</sup>. CHg<sup>\*</sup>,  $R' = \underline{n} - C_4H_9 -$ ) were unsuccessful. Treatment in equeous solution gave the free amide; in acetic sold the amide and acetyl esters (XLIV); and in formic sold the only product obtained was the methylene <u>bis</u> amide. The reason for this absence of reaction is not apparent.

## Einhorn (Annalen, 1905, 343, 207;

1908, <u>361</u>, 113) was the first to obtain condensation products of hydroxymethyl amides and secondary amines (XLVI) and he found that the same compounds were formed

# R.CO.NH.CH2.NR<sup>1</sup>2 (XLVI)

by the treatment of alcoholic solutions of amines and amides with formaldehyde. The latter method was the one commonly used although no information is given as to which gave the better yield.

It has been found that the latter method gives much better yields than the former and this has been used to prepare some further representatives of this class of compound. The condensation of methylene <u>bis</u> amines with amides has been considered in the section on amines (p.42). Compounds prepared include:

dibenzylaminomethyl benzamide (XLVI,  $R = C_6 H_5^{-1}$ 

 $R' = C_6 H_5 \cdot CH_2 - )$ 

dibenzylaminomethyl phenylacetamide (XLVI,

 $R = R^{\dagger} = C_{g}H_{g} \cdot CH_{2} = )$ 

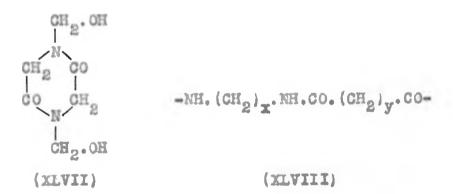
piperidylmethyl phenylacetylglycylamide (XLVI,  $R = C_{6}H_5.CH_2.CO.NH.CH_2$ ,  $-NR_2' = -N < (CH_2)_5$ )

Condensation products of hydroxymethyl amides with primary and secondary amines are fairly stable to alkalis at room temperature but they slowly decompose in the presence of acids, the products from primary amines (XLIII) being appreciably less stable than those from secondary amines (XLVI). The latter are stable to boiling water but the former decompose repidly, and neither of these compounds will react with /3-naphthol under the same conditions as do the hydroxymethyl amides.

It seems, therefore, that the primary amino group takes no part in stable binding of formaldehyde. Secondary amino groups only occur to a limited extent in proteins but there is a possibility of formaldehyde causing methylation of primary amino to secondary amino groups. These may bind formaldehyde which would be stable to boiling water but which would be unlikely to confer acid stability to proteins.

#### The peptide group

Although no formaldehyde condensation products of N-substituted amides have been prepared, derivatives of a similar type have been isolated in certain exceptional cases. The most notable example is hydroxymethyl diketopiperazine (XLVII) prepared by Cherbuliez and Feer (Helv. chim. Acta., 1922, 5, 678). Polyamides, polyhexamethylene adipamide (XLVIII, x = 6, y = 4; nylon 66) and polyhexamethylene sebacamide (XLVIII, x = 6, y = 8; nylon 610) have been shown to give

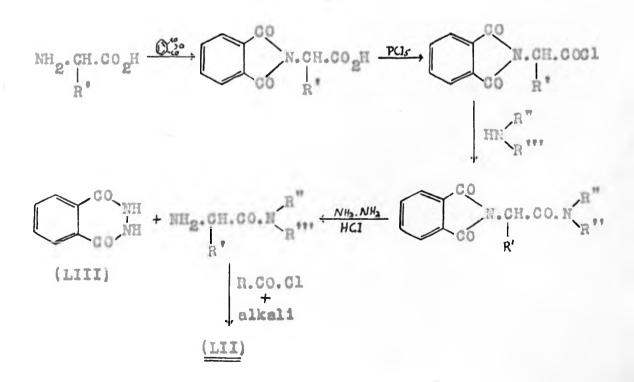


hydroxymethyl derivatives (XLIX) under both acid and alkaline conditions and methylene bridged nylons (L) in acid solution. Almost complete amide substitutions can be obtained.

1	1		
N-CH2.OH	N-GH27N		
ço	ço	CO	
(XLIX)	(L)		
122421	141		

(Lewis and McCreath, B.Pat., 582, 517. Cairns et al., J.A.C.S., 1949, 71, 651). A further example of reactivity of this type of linkage is sym-dimethyl urea which gives the monohydroxymethyl derivative (LI).

Attempts have been made to prepare similar derivatives of simple mono-peptides (LII) these having been synthesized by the following scheme. (Sheehan and Frank, J.A.C.S., 1949, <u>71</u>, 1856).



The method of blocking the amino group with the phthalyl group was first used by Gabriel (Ber., 1907, 40, 2648) who subsequently removed this group by prolonged hydrolysis. Treatment with hydrazine followed by hydrochloric sold (Ing and Manske, J.C.S., 1926, 2348) is a much simpler method and gives good yields. Fhthalhydrazide (LIII) which is formed along with the amine is a highly insoluble material and may be completely removed from the amine solution. Final treatment with the acid chloride gave the required Compounds prepared by this method include: peptide. benzoylglyoyl morpholide (LII,  $R = C_{B}H_{S}$ ,  $R' = H_{s}$  $-N(R^{\prime\prime}) \cdot R^{\prime\prime\prime} = -N=(CH_R)_A=0)$ 

phenylacetylglycyl ethylamide (LII,  $R = C_6H_5$ .  $CH_{2^{-+}}$ ,  $R^{+} = R^{--} = H$ ,  $R^{+++} = C_2H_5^{-+}$ ) phenylacetylglycyl diethylamide (LII,  $R = C_6H_5$ .  $CH_{2^{-+}}$ ,  $R^{+} = H$ ,  $R^{--} = R^{+++} = C_2H_5^{-+}$ )

phenylacetylglycyl morpholide (LII,  $R = C_6H_5$ ,  $CH_2$ , -N(R"), R''' = morpholyl)

phenylacetyl-dl-alanyl diethylamide (LII,  $R = C_6H_5$ .  $CH_2$ -,  $R' = CH_3$ -,  $R'' = R''' = C_2H_5$ -)

Condensations of formaldehyde with these peptides have been attempted under the following conditions:

#### Alkaline

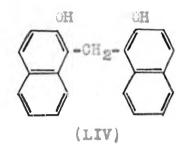
(a) An aqueous solution with the addition of potassium carbonate using the method whereby Einhorn (loc. cit.) obtained hydroxymethyl derivatives of unsubstituted amides.

(b) Using potassium carbonate with dioxan as an inert solvent. Cairns et al. (loc. cit.) found that these conditions were the most advantageous for substituting hydroxymethyl groups into nylon.

(c) Fyridine as solvent and basic catalyst in which polyoxymethylene is dissolved. This method also brings about the reaction of formaldehyde with nylon. (Cairns et al., loc. cit.).

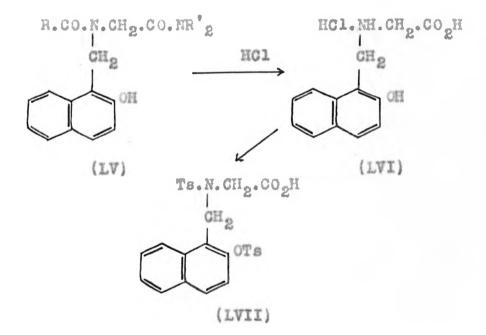
Under all the above conditions the only product isolated was the unchanged starting material.

If reaction with formaldehyde had occurred there was a possibility that the hydroxymethyl group had split off during the attempted isolation. If reaction could be brought about with  $\beta$ -naphthol in an analogous manner to hydroxymethyl primary amides the product (LV) should be capable of isolation. Consequently this was attempted but, as before, the starting material was recovered unchanged and in addition, methylene <u>bis</u>  $\beta$ -naphthol (LIV).



Hydrolysis of any such condensation product

would yield a naphthol amine (LVI) which would be capable of reacting with p-toluenesulphonyl chloride and be isolated as an amphotoric material (LVII).



No such product was isolated.

The same series of reactions was attempted with ethyl benzamide, also with negative results.

Aoid

(a) Aqueous formaldehyde with hydrochloric acid (Einhorn, loc. cit.) showed no tendency to cause reaction, nor did an alcoholic solution, which Cairns et al. (loc. cit.) found to give ethoxymethyl derivatives.

(b) Dioxan, an inert solvent, and hydrochloric acid did not bring about condensation.

The above methods of treatment were performed for varying time periods at 60° and with amounts of formaldehyde of up to 20 equivalents. A certain amount of hydrolysis is probably obtained by this acid treatment since the odour of phenylacetic acid is evident after treatment and caustic sode liberates the odour of an amine from the residues after the final concentration.

(c) Formic acid and formaldehyde, which rapidly causes gelling of nylon has no effect on the model peptides.

Analytical determinations of formaldehyde present in a mixture with model peptides were made with Brady's reagent but no formaldehyde uptake was observed even after having been in contact for 21 days at ordinary temperatures. Owing to the low water solubility of these peptides it was only possible to treat the most soluble model compounds in this manner. These were

phenylacetylglycyl diethylamide (LII,  $R = C_6H_5$ ,  $CH_2$ . R' = H,  $R'' = R''' = C_2H_5$ ) and N-othyl benzamide (LVIII).

> C<sub>6</sub>H<sub>5</sub>.CO.NH.C<sub>2</sub>H<sub>5</sub> (LVIII)

It is not possible to conclude from these experiments whether or not formaldehyde derivatives of the peptide group are formed since they may be so unstable as to give up their formaldehyde with Brady's reagent in 2N hydrochloric acid and during attempted isolation. It seems, therefore, that low molecular weight compounds containing the group -00.1H- will not react with formaldehyde to give stable products. There is no apparent reason for this.

## EXPERIMENTAL

## **EEPERIMENTAL**

## Treatment of benzylamine with aqueous formaldehyde

40% aqueous formaldehyde (0.75 c.c.) was added slowly with cooling and shaking to benzylamine (1 g.). This produced a colourless viscous oil which was separated by decanting the water layer. Standing in vacuo over concentrated sulphuric acid and periodic scratching caused the oil to crystallise into long prisms (1 g.), m.p. 38-42°. Distillation at atmospheric pressure caused decomposition; Henry (Bull. Acad. roy. Belg., 1895, (3), 29, 23) gives b.p. 945° without decomposition. Distilled at 1000/0.005 m.m. with slight decomposition giving a pale yellow oil which crystallised on standing to pale yellow prises m.p. 490. Recrystallisation from dilute methylated spirits removed the colour and raised the melting point to 50°. (Found: C, 80.7; H, 7.8; N, 11.7; M.Wt., 378. Calc. for (C.H.N), C, 80.7; H, 7.6; N, 11.8; M.Wt., 357).

## Treatment of benzylamine with methylene chloride

The method given by Kempff (Annalen, 1890, 256, 219) was followed:

Benzylamine (2.5 c.c.) and methylene chloride (1 c.c.) were heated together in a sealed tube in a water bath for 8 hours. Crystals were observed to form which on pouring into water dissolved, loaving an oil which was extracted with other and the othereal solution dried over fused calcium chloride. Evaporation of the other left a colourless oil which gradually solidified and on recrystallisation from dilute methylated spirits yielded long colourless prisms; m.p. 500 which was not depressed on mixing with a sample of the previously prepared tribenzyl trimethylene triamine.

### "-hydroxymethyl phenylacetylglyoyl saide (A).

(XXIV,  $R = C_{6}H_5 \cdot CH_2 - R^{\dagger} = H$ ) (1) Phenylacetylglycyl amide was prepared by the treatment of phenylacetylglycyl ethyl ester with concentrated annonia at room temperature. (Notter, J. pr. Chem., 1888, (2), <u>38</u>, 97).

A mixture of phenylacetylglycyl amide (10 g.), anhydrous potassium carbonate (0.4 g.), water (10 c.c.) and 40% aqueous formaldehyde solution (10 c.c.) was warmed in a water bath until complete solution occurred. On standing, the hydroxymethyl derivative (10 g.) crystallised. This was filtered, washed with dilute hydrochloric acid and water and dried in vacuo over concentrated sulphuric acid. This molted at 140-1480. Several recrystallisations from water gave colourless plates, m.p. 144-1480. Found: C, 59.4; H, 6.2; H, 12.6.  $C_{11}H_{14}O_{3}N_{2}$  requires C, 59.5; H, 6.3; H, 12.6). (2) A solution of phenylacetylglycylamide (0.5 g.) and polyoxymethylene (0.2 g.) in pyridine (2 c.c.) was boiled under reflux for  $\frac{1}{2}$  hours and on cooling a solid crystallised (0.35 g.), which was filtered and washed with other. N.p. 132-138°. Ether on the mother liquors gave a further quantity (0.1 g.) of m.p. 132-148°. Both of these materials gave good yields of ethoxymethyl phenylacetylglycylamide (XXXVIII, R =  $\frac{1}{2}$  CH<sub>2</sub>. R<sup>i</sup> = C<sub>2</sub>H<sub>5</sub>-) on treatment with acidified ethyl alcohol. Phenylacetyl-dl-alanyl ethyl ester

dl-Alanine ethyl ester hydrochloride (25 g.) was dissolved in water (250 c.c.) and magnesium oxide (20 g.) added. To the cooled and stirred mixture was added, over a period of two hours, phenylacetyl chloride (50.7 g.), the mixture being stirred for a further half hour after all had been added. The solid was filtered, suspended in water (70 c.c.) and the solution cooled and made acid to Congo red with concentrated hydrochloric acid. The product was filtered and washed with water. Recrystallisation from alcobol or cyclohexane gave colourless needles (25.5 g.) of m.p. 1620. (Found: C, 66.5; H, 7.5; N, 6.2. C15<sup>H</sup>17<sup>O</sup>5<sup>H</sup> requires C, 66.4; H, 7.2; N, 6.0).

#### Phenylacetyl-dl-alanyl amide

Phonylacetyl-dl-alanyl ethyl ester (20 g.) was stirred with .880 annonia (150 c.c.) for three and a half hours. The liquid was then saturated with annonia gas and the stirring continued for a further two hours, the mixture afterwards being left to stand overnight at room temperature. The product (12.6 g.), after filtering and washing with water, molted at 183-155°. This was recrystallised from water in colourless prisms of m.p. 154-155°. (Found: C, 64.4; H, 6.9; N, 13.4.  $C_{11}H_{14}N_2O_3$  requires c, 64.1; H, 6.8; N, 13.5). <u>H-hydroxymethyl phonylacetyl-dl-alanyl amide (B).</u>

 $(XXIV, R = C_{6}H_{5} \cdot CH_{2} \cdot R' = CH_{3} \cdot)$ 

Prepared similarly to (A) in 87% yield. Colourless plates from water, m.p. 137-140°. (Found: C, 61.2; H, 6.7; N, 11.7. C<sub>12</sub>H<sub>16</sub>O<sub>5</sub>N<sub>2</sub> requires C, 61.0: H, 6.8; N, 11.9.)

<u>N-brdrozynethyl hippuramide (C).</u> (XXIV, R =  $C_6^{H_5-}$ , R' = H)

Hippuramide was prepared by stirring a suspension of ethyl hippurate in .880 annonia (Conrad, J. pr. Chem., 1880, (2), <u>15</u>, 248).

The hydroxymethyl derivative was prepared similarly to (A) in 86% yield. Attempted recrystallisation from alcohol resulted in decomposition to the amide. The compound was soluble in warm water and warm alcohol; insoluble in benzens; light petroleum, ether, acetone and chloroform.

For the preparation of the derivatives crude hydroxymethyl hippuramide was used.

## N-hydroxymethyl phenylpropionamide (D).

(XXIII,  $R = C_6H_5$ ,  $CH_2$ ,  $CH_2$ -) Frepared in the usual manner in 84, yield, was recrystallised from benzene or ethyl acetate giving colourless prisms m.p. 98°. (Found: C, 67.4; H, 7.0;  $C_{10}H_{13}O_8N$  requires C, 67.1; H, 7.3).

1-phenylacetylglycylamidomethyl-2-naphthol

 $(XXIX, R = C_6H_5.CH_2.CO.NH.CH_2-)$ 

A mixture of hydroxymethyl smide (A), (1 g.),

 $\beta$ -naphthol, (1 g.), absolute alcohol, (10 c.c.) and concentrated hydrochloric scid (0.2 c.c.) was boiled under reflux for twenty minutes. On cooling, the condensation product (1 g.) orystallised and was filtered and washed with alcohol. The crude material melted at 187-189° and recrystallisation from alcohol gave colourless needles m.p. 189°. (Found: C, 72.2; H, 5.7; N, 7.9.  $C_{21}H_{20}O_{3}N_{2}$  requires C, 72.4; H, 5.8; N, 8.1). 1-phenylacetyl-d1-alanylamidomethyl-2-naphthol

 $(XXIX, R = C_{6}H_{5}.CH_{2}.CO.NH.CH(CH_{3}) - ) -$ 

Hydroxymethyl amide (B) was condensed with

(3-naphthol in a similar manner in 68 yield. Recrystallisation from alcohol gave colourless needles m.p. 200°. (Found: C, 72.6; H, 5.9; N, 7.9.  $C_{22}H_{22}O_{3}N_{2}$  requires C, 72.9; H, 6.1; N, 7.7).

1-hippurylamidomethyl-2-nephthol

 $(XXIX, R = C_{6}H_5 \cdot CO \cdot RH \cdot CH_5 - )$ 

This was obtained from hydroxymethyl amide (C) and  $\beta$ -naphthol, after concentration of the solution, in 25, yield, m.p. 185-186°; colourless prisms. (Found: C, 71.6; H, 5.6; N, B.L.  $C_{BO}H_{10}O_{3}N_{2}$  requires C, 71.9; H, 5.4; N, 8.4).

1-phenylpropionamidomethyl-2-naphthol

 $(XXIX, R = C_{g}H_{g}, CH_{g}, CH_{g})$ 

Hydroxymethyl amide (D) condensed with

 $\beta$ -naphthol in 75% yield and the product was recrystallised from alcohol giving colourless primes m.p. 121-122°. (Found: C, 78.3; H, 6.2; N, 5.1.  $C_{20}H_{19}O_{2}N$  requires C, 78.6; H, 6.2; N, 4.6).

## Hydrolysis of 3-naphthol condensation products

The above acylamidomethyl-2-maphthola (0.5 g.) were hydrolysed by boiling for 3 hours in a solution of alcohol (10 c.c.) acidified with concentrated hydrochloric acid (3 c.c.). On standing overnight, 1-aminomethyl-2maphthol (XXX) hydrochloride crystallised in yields varying between 59 and 69. Recrystallisation from water acidified with a drop of concentrated hydrochloric acid gave small pale red prisms, m.p. 220° which was not depressed on mixing with an authentic sample.

## Methylene bis phenylacetylglycyl amide

(XIVI,  $R = C_8H_5.CH_2-$ , R' = H) (1) Thenylacetylglycyl smide (0.5 g.) and a salt hardening liquor (5 o.c.) [a buffer solution at pH 0 containing saturated sodium sulphate (860 o.c.). concentrated sulphuric acid (258 c.c.) and 40, aqueous formaldehyde solution (56 o.c.)] were warmed in a water bath until complete solution had occurred. On cooling the methylene bis emide crystallised. Recrystallisation from glacial scotic acid gave colourless plates (0.1 g.) m.p. 260°. (Found: C, 63.5; H, 6.1; N, 14.2).

(2) A suspension of N-hydroxymethylphenylacetylglycyl amide (0.2 g.) in water (2 c.c.) acidified with concentrated hydrochloric acid (0.1 c.c.) was warmed until complete solution had taken place. On standing overnight, colourless plates separated (0.15 g.), m.p. 230-240°. Recrystallisation from glacial acetic acid raised the melting point to 259° which was not depressed on mixing with a sample from (1). <u>Methylene bis phenylacetyl-dl-alanine amide</u>

 $(XXVI, R = C_{B}H_5, CH_2, R' = CH_3)$ 

Prepared as above from formaldehyde buffer solution at pH 0. The product was washed with benzene and alcohol and recrystallised from glacial soctic acid giving colourless prisms, m.p. 280° with decomposition. (Found: C, 64.9; H, 6.9; N, 13.3.  $C_{23}H_{28}O_4N_4$ requires C, 65.1; H, 6.6; N, 13.2). Methylene bis hippursmide. (XXVI, R =  $C_6H_5$ -, R' = H)

Prepared as above in 28 yield. Recrystallised from glacial acetic acid in colourless plates of m.p. 258°. (Found: C, 610; H, 5.8; N, 15.7.  $C_{19}H_{20}O_{4}N_{4}$  requires C, 62.0; H, 5.5; N, 15.2).

The following ethers were prepared by warming a mixture of hydroxymethyl amide and the appropriate alcohol with a little concentrated hydrochloric acid until solution occurred. On standing and cooling, the product crystallised and was washed with ether and dried. The ethers can also be prepared by allowing the reaction mixture to stand overnight at room temperature, the yields being approximately the same by either method. <u>N-methorymethyl phenylacetylglycyl amide</u>

 $(XXXVIII, R = C_{6}H_{5}, CH_{2}, R' = H, R'' = CH_{3})$ 

Hydroxymethyl amide (A), (0.5 g.), methyl alcohol (5 c.c.) and concentrated hydrobloric acid (0.1 c.c.). The product (0.3 g.) was recrystallised from water in colourless plates, m.p. 146°. (Found: C, 60.9, H, 6.7; N, 11.8. C<sub>12</sub><sup>H</sup> <sup>O</sup> <sup>N</sup> requires C, 61.0; H, 6.8; N, 11.9).

## N-sthoxymethyl phenylagetylglycyl amide

(XXXVIII,  $R = C_5H_5$ ,  $CH_2$ , R' = H,  $R'' = C_2H_5$ ) Frepared similarly from (A), (0.5 g.), ethyl

alcohol (5 c.c.) and concentrated hydrochloric acid (0.1 c.c.). Recrystallised from water in colourless plates (0.3 g.), m.p. 159<sup>o</sup>. (Found: C, 62.2; H, 7.2; N, 11.7. C<sub>13</sub>H<sub>16</sub>O<sub>3</sub>N<sub>2</sub> requires C, 62.4; H, 7.2; N, 11.2).

Soluble in alochol, hot acetone, benzene, chloroform, hot ethyl acetate, pyridine. Fairly soluble in dioxan; sparingly soluble in hot light petroleum. Insoluble in cold acetone, cold light petroleum, carbon tetrachloride and ether.

#### N-n-propogymethyl phenylacetylglycyl amide

 $(XXXVIII, R = C_{R}H_{5}, CH_{2}, R' = H_{2}, R'' = C_{3}H_{7})$ 

Frepared from (A), (0.5 g.), <u>n</u>-propyl alcohol (2 c.o.) and concentrated hydrochloric acid (0.05 c.c.). Recrystallised from water in colourless plates (0.5 g.), m.p. 145°. (Found: C, 63.4; H, 7.3; N, 10.8.  $C_{14}H_{20}O_{3}N_{2}$  requires C, 63.6; H, 7.6; N, 10.6). <u>N-iso-butozymethyl phenylacetylelycyl amide</u>

 $(XXXVIII, R = C_{R}H_{5}, CH_{2}, R' = H, R'' = C_{4}H_{9})$ 

Prepared from (A), (0.5 g.), <u>iso-butyl</u> alcohol (2 o.o.) and concentrated hydrochloric soid (0:05 o.o.). Recrystallised from water in colourless plates (0.25 g.), m.p.120-121°. (Found: C, 64.9; H, 7.9; N, 9.9.  $C_{15}H_{22}O_{3}H_{2}$  requires C, 64.8; H, 7.9; N, 10.1). <u>N-benzoxymethyl</u> phenylacetylglycyl amide

 $(XXXVIII, R = R'' = C_{0}H_{5}, CH_{2}, R'' = H)$ 

Frepared from (A), (0.5 g.), benzyl alcohol (3 o.o.) and concentrated hydrochloric acid (0.1 c.o.). Recrystallised from dilute methylated spirits in colourless leaflets (0.35 g.), m.p. 138°, (Found: C, 68.9; H, 6.2; N, 8.6. C18H20O3N2 requires C, 69.2; H, 6.4; N, 9.0). N-ethoxymethyl phenylacetyl-dl-slanyl amide

(XXXVIII,  $R = C_{6}H_{5}$ ,  $CH_{2}$ ,  $R' = CH_{3}$ ,  $R'' = C_{2}H_{5}$ ) Frepared from (B), (0.3 g.), ethyl alcohol (2 c.o.) and concentrated hydrochloric acid (0.1 c.o.). Recrystallised from water in colourless priams (0.2 g.), m.p. 128°. (Found: C, 63.7; H, 7.5; N, 10.6.  $C_{14}H_{20}O_{3}N_{2}$  requires C, 63.6; H, 7.6; N, 10.6). **E-benzozyme thyl** phenylacetyl-dl-alanyl amide

 $(XXXVIII, R = R'' = C_6H_5, CH_2, R' = CH_3)$ 

Hydroxymethyl amide (B) (0.3 g.), benzyl alcohol (2 c.c.), concentrated hydrochloric acid (0.05 c.c.) were warmed until dissolved. On standing overnight nothing crystallised. The solution was neutralised by adding solid potassium carbonate, concentrated under vacuum, (98°/15 m.m.) and allowed to stand in the refrigerator overnight. The product (0.85 g.), which crystallised, melted at 98-99° after washing with ether. Recrystallisation from methylated spirits gave colourless leaflets, m.p. 101°. (Found: C, 69.8; H, 6.8; N, 6.3.  $C_{19}H_{22}O_{3}N_{2}$ requires C, 69.9; H, 6.6; N, 8.6). <u>B-methorymethyl hippuramide.</u> {XXXVIII, R = C<sub>6</sub>H<sub>5</sub>-. R<sup>\*</sup> = H, R<sup>\*</sup> = CH<sub>3</sub>-)

Prepared by the usual method from hydroxy-

methyl amide (C), (0.4 g.), methyl alcohol (1 c.c.) and concentrated hydrochloric acid (0.1 c.c.). Recrystallisation from water gave colourless plates (0.3 g.), m.p. 138-139°. (Found: C, 59.1; H, 6.1; N, 12.8.  $C_{11}H_{14}O_{3}N_{2}$  requires C, 59.4; H, 6.3; N, 12.6). <u>N-ethoxymethyl hippuramide</u> (XXXVIII, R = C<sub>6</sub>H<sub>5</sub>-, R' = H, R'' = C<sub>6</sub>H<sub>5</sub>-)

Prepared from (C), (0.5 g.), ethyl alcohol

(5 c.c.) and concentrated hydrochloric acid (0.1 c.c.). Recrystallisation from water gave colourless leaflets (0.4 g.), m.p. 165°. (Found: C, 60.7; H, 7.0; N, 11.8.  $C_{12}H_{16}O_{3}H_{2}$  requires C, 61.0; H, 6.8; N, 11.9). <u>H-benzoxymethyl hippuramide</u> (XXXVIII, R =  $C_{6}H_{5}$ -, R' = H, R" =  $C_{6}H_{5}$ -,CH<sub>2</sub>-)

Hydroxymethyl amide (C), (1 g.), benzyl alcohol

(2 c.c.) and concentrated hydrochloric acid (0.1 c.c.). Yield 0.3 g. Ether added to the filtrate precipitated a further quantity (0.2 g.), both fractions melting at 129-131°. Crystallisation from methylated spirits gave colourless leaflets, m.p. 133°. (Found: C, 68.3; H, 6.1; N, 9.8. C<sub>17</sub>H<sub>18</sub>°<sub>3</sub>N<sub>2</sub> requires C, 68.5; H, 6.0; N, 9.4). <u>H-ethoxymethyl benzamide.</u> (XXXVII,  $R = C_6 H_5^-$ ,  $R' = C_2 H_5^-$ )

Could not be isolated owing to its rapid conversion into methylens bis benzamids even under very mild conditions. (Standing at room temperature for a day in N/S alcoholic hydrochloric acid.) <u>N-ethoxymethyl phenylacetemide</u> (XXXVII,  $R = C_6H_5$ .  $CH_2^-$ ,  $R' = C_9H_5^-$ )

A mixture of N-hydroxymethyl phenylacetamide

(0.5 g.), (Haworth, McGillivray and Feacook, J.C.S., <u>1950</u>, 1493), ethyl alcohol (3 c.c.) and concentrated hydrochloric acid (0.05 c.c.) after standing for a day at room temperature was evaporated under reduced pressure at 30°. A colourless tar remained which on recrystallisation from light petroleum (b.p. 60-80°) gave colourless leaflets (0.35 g.), m.p. 55-56°.
(Found: C, 68.8; H, 7.6; N, 7.3. C<sub>11</sub>H<sub>15</sub>0<sub>2</sub>N requires C, 68.4; H, 7.3; N, 7.3).

<u>N-n-butoxymethyl benzemide.</u> (XXXVII,, R =  $C_6H_5$ -, R<sup>+</sup> =  $O_4H_9$ -)

Prepared as above from N-hydroxymethyl benzamide (0.5 g.), (Einhorn, Annalen, 1905, <u>343</u>, 207) n-butyl alcohol (1 c.c.) and 50% butanolic hydrochloric acid (0.05 c.c.). The residue after evaporation was a

liquid which distilled at  $180^{\circ}/3$  m.m. pressure and which changed to methylene <u>bis</u> benzamide on standing in a corked tube over a period of several weeks. (Found: C, 69.3; H, 7.9; N, 7.2.  $C_{12}H_{17}O_{2}N$ requires C, 69.6; H, 8.2; N, 6.8).

<u>N-n-butoxymethyl phenylacetamide.</u> (XXXVII,  $R = C_6H_5$ .  $CH_2$ -)  $R^* = C_4H_9$ -)

Prepared as above from N-hydroxymethyl

phenylacetamide (0.5 g.), n-butyl alcohol (2 c.c.) and 50, butanolic hydrochloric acid (0.05 c.c.). The orystalline residue was recrystallised from light petroleum (b.p. 60-80°) giving colourless leaflets (0.5 g.), m.p. 56°. (Found: C, 70.7; H, 8.4; N, 6.4.  $C_{13}H_{19}O_{2}N$  requires C, 70.6; H, 8.6; N, 6.4). <u>Ather of (A) and N-benzoyl serine ethyl ester.</u> (XXXVIII, R = C<sub>6</sub>H<sub>5</sub>. CH<sub>2</sub>-, R' = H,

 $R'' = -CH_p.CH(NH.CO.C_6H_5).CO_2.C_2H_5)$ 

A mixture of N-benzoyl serine ethyl ester

(1 6.), (Erlenmeyer, Annalen, 1904, <u>337</u>, 251), hydroxymethyl amide (A) (0.8 g.), acetone (4 c.c.) and concentrated hydrochloric acid (0.05 c.c.) was warmed in a water bath until complete solution occurred. On standing overnight a solid crystallised (0.43 g.) which melted over the range 155-220°. Fractional crystallisation yielded the ether;

colourless leaflets, m.p. 182-185<sup>o</sup>. (Found: C, 62.7; H, 6.0; N, 10.2. C<sub>23</sub>H<sub>27</sub>O<sub>6</sub>N<sub>3</sub> requires C, 62.6; H, 6.1; N, 9.5).

Ether of N-hydroxymethyl phenylacetamide and N-benzoyl

serine ethyl ester. (XXXVII,  $R = C_8H_5$ .  $CH_2$ -,  $R' = -CH_2$ .  $CH(NH.CO.C_8H_5).CO_2.C_2H_5$ )

A mixture of N-benzoyl serine ethyl ester

(2 g.) and N-hydroxymethyl phenylacetamide (1.6 g.) was warmed until dissolved with acetone (10 c.c.) acidified with concentrated hydrochloric acid (0.05 c.c.). Removal of the solvent under reduced pressure at room temperature left a greasy solid residue which was recrystallised from dilute alcohol and washed with ether, giving colourless needles (1.05 g.), R.p. 110°. (Found: C, 65.3; H, 6.3; N, 6.9.  $C_{21}H_{24}O_5N_2$  requires C, 65.6; H, 6.3; N, 7.3).

## Alcoholysis of a benzyl ether to an ethyl ether

A mixture of the benayl ether (XXXVIII,  $R = R'' = C_6R_5$ ,  $CH_2$ -, R' = H) (0.2 g.), ethyl elcohol (2 c.c.) and concentrated hydrochloric sold (0.1 c.c.) was warmed until solution occurred. On cooling a solid crystallised (0.1 g.) which was filtered and washed with ether. M.p. 157°, raised to 158° on crystallising from water. This did not depress the melting point of a sample of the ethyl ether (XXXVIII,  $R = C_6H_5$ ,  $CH_2$ ,  $R' = H_1$ ,  $R'' = C_pH_5$ -).

Acid treatment of ethyl ether (XXXVIII,  $R = C_6H_5$ ,  $CH_2$ , R' = H,  $R'' = C_2H_5$ ) in a similar manner to that described for hydroxymethyl phenylacetylglycyl amide (p.80) gave methylene <u>bis</u> phenylacetyl glycyl amide in 50% yield.

## Reaction of the ethers with B-naphthol.

The above ethers condensed with  $\beta$ -naphthol in yields of about 50,5 under the same conditions as for the hydroxymethyl amides (p.77).

## N-ethylthiomethyl phenylacetylglycyl amide.

 $(XXXIX, R = C_{6}H_{5}, CH_{2}, CO, NH, CH_{2}, R' = C_{2}H_{5})$ 

Ethyl mercaptan (5 c.c.), hydroxymethyl amide (A), (1.5 g.) and concentrated hydrochloric acid (0.05 c.c.) were warmed to 60-70° in a sealed tube for fifteen minutes. During this time the solid did not dissolve. After three hours the mixture was filtered and washed with ether. Recrystellisation from water gave colourless plates (1.75 g.) with a faint garlie odour, m.p. 127°. (Found: C, 58.9; H, 6.6; N, 10.7; S, 11.6. C<sub>13</sub>H<sub>18</sub>°<sub>2</sub>N<sub>2</sub>S requires C, 58.6; H, 6.8; N, 10.5; S, 12.0). m-ethylthiomethyl phenylacetyl-al-alanylamide.

(XXXIX,  $R = C_6H_5$ ,  $CH_2$ , CO, NH,  $CH(CH_3)$ -,  $R^* = C_2H_5$ -) A solution of hydroxymethyl amide (B) (0.5 g.) and concentrated hydrochloric acid (0.1 c.c.) in ethyl mercaptan (7 c.c.) was allowed to stand at room temperature for 2 days. After evaporation of excess ethyl mercaptan a solid remained (0.5 g.), m.p. 120-125°, which on recrystallisation from dilute methanol gave colourless prisms m.p. 124-125°. (Found: C, 59.8; H, 7.3; N, 9.6; S, 11.3.  $C_{14}H_{20}O_{2}H_{2}S$  requires C, 60.0; H, 7.1; N, 10.0; S, 11.4). <u>N-ethylthiomethyl benzamide.</u>

 $(XXXIX, R = C_{6}H_{5}, R' = C_{2}H_{5})$ 

Frepared as above from hydroxymethyl benzamide (1 g.), concentrated hydrochloric acid (0.1 c.c.) and ethyl mercaptan (7 c.c.). The product was extracted with ether and on evaporation gave a solid (1 g.), m.p. 57°. Recrystallisation from dilute methanol gave colourless prisms, m.p. 74-75°. (Found: C, 61.6; H, 6.7; N, 7.2; S, 16.3.  $C_{10}H_{13}$ ONS requires C, 61.6; H, 6.7; N, 7.2; S, 16.4).

The thic ethers condensed with  $\beta$ -naphthol to methyl give 1-acylamino-2-naphthols (XXIX) after 3 hours boiling in acidified alcohol.

<u>3-benzamidomethyl-p-crescl.</u> (XXVIII,  $R = C_{e}H_{-}$ ) (1) A solution of N-hydroxymethyl benzamide (0.5 g.) and p-cresol (0.5 g.) in alcohol (2 c.c.) acidified with concentrated hydrochloric acid (0.05 c.c.) was boiled under reflux for 20 minutes. On standing overnight, colourless crystals separated (0.3 g.). . The mother liquors after standing a further 5 days deposited a second crop of crystals (0.1 g.). These were added to the first crop and together recrystallised from methylated spirits, giving colourless prisms m.p. 160°. (Found: C, 74.5; H, 6.0; N, 6.1. C<sub>15</sub>H<sub>15</sub>O<sub>2</sub>N requires C, 74.7; H, 6.2; N, 5.8). Also prepared by warming a mixture of N-hydroxymethyl (2) benzamide (0.5 g.), p-cresol (2 g.) and concentrated hydrochloric acid (0.05 c.c.) until a clear solution was obtained; this was allowed to stand at room temperature overnight. The addition of ether to the solution precipitated colourless crystals (0.5 g.), m.p. 160° undepressed in a mixture with a sample prepared by method (1).

3-phenylacetylglycylamidomethyl-p-oresol.

(XXVIII,  $R = C_{6}H_{5}.CH_{2}.CO.NH.CH_{2}^{-}$ ) (1) A solution of N-hydroxymethyl phenylacetylglycyl amide (0.5 g.) and p-cresol (0.5 g.) in alcohol (1 c.c.) acidified with concentrated hydrochloric acid (0.1 c.c.) was boiled under reflux for 20 minutes. The solution, which on cooling did not deposit any solid material, was distilled in steam until the p-crescol had been completely removed. The residue, an oil, was separated from the aqueous layer, taken up in a little alcohol and allowed to stand at room temperature for a day. The crystals which separated (.35 g.), m.p. 115-140°, gave colourless prisms, m.p. 154-155°, after several recrystallisations from methylated spirits. (Found: C, 68.9; H, 6.3; N, 8.6. C<sub>18</sub>H<sub>20</sub>O<sub>3</sub>Ng requires C, 69.2; H, 6.4; N, 8.9).

(2) Also prepared by warming N-hydroxymethyl phenylacetylglycyl amide (0.2 g.), p-cresol (2 g.) and concentrated hydrochloric acid (0.05 c.c.) until all in solution. The p-cresol was removed by distillation under reduced pressure and the tarry residue (0.2 g.) solidified by scratching and warming with benzene; m.p. 140° raised to 155° by recrystallisation from methylated spirits and not depressed on mixing with a sample from (1).

## Attempted condensations between N-hydroxymethyl amides and N-benzoyl tyrosine.

N-benzoyl tyrosine was prepared as described

by Erlenmeyer and Halsey (Annalen, 1899, <u>307</u>, 138). (1) <u>At room temperature</u>. A solution of N-benzoyl tyrosine (0.2 g.) and N-bydroxymethyl benzamide (0.2 g.) in ethyl alcohol (1 c.c.) acidified with concentrated hydrochloric acid (0.05 c.c.) was left to stand at room temperature for two weeks during which time the solution remained clear. The addition of water (2 c.c.) to the alcoholic solution caused precipitation of an oil which gave a white crystelline material (A) on making alkaline with 2N caustic sode. The crystals (0.15 g.) were removed by filtration and the filtrate made acid to Congo red with 2N hydrochloric acid. This caused an oil to separate which solidified on soratching (B), (0.15 g.)

- (A) Recrystallised from methylated spirits gave colourless needles melting at 210°, undepressed in a mixture with methylene <u>bis</u> benzamide.
- (B) Recrystallisation from water gave colourless prisms m.p. 189<sup>o</sup> which was not depressed on mixing with a sample of N-benzoyl tyrosine.

(2) <u>Boiled for 20 minutes.</u> The above experiment was repeated but the treatment modified to 20 minutes boiling under reflux in place of standing at room temperature. Similar results were obtained.

(3) Boiling for 20 minutes a solution of N-hydroxymethyl phenylacetylglycyl amide (0.5 g.) and N-benzoyl tyrosine (0.5 g.) in alcohol (2 c.c.) acidified with concentrated hydrochloric acid (0.1 c.c.) yielded on cooling a solid which melted over the range 154-230°. Recrystallisation from water yielded an insoluble portion melting at 260° undepressed in a mixture with a sample of methylene bis phenylacetylglycyl amide, and a soluble portion which crystallised on cooling to colourless plates m.p. 159° undepressed on mixing with N-ethoxymethyl phenylacetyl-glycyl amide (XXXVIII,  $R = C_6H_5.CH_2$ , R' = H,  $R'' = C_2H_5$ -).

(4) Boiling for 5 hours a repeat of (3) gave a similar result.

# Treatment of N-benzoyl tyrosine with formaldehyde

(1) The unchanged starting material was recovered after boiling a suspension of N-benzoyl tyrosine (0.2 g.) in a salt hardening liquor (see p.79)
(2 c.c.) for a quarter of a minute and then allowing to stand at room temperature for 24 hours.

(2) A solution of N-benzoyl tyrosine (0.5 g.) and concentrated hydrochloric acid (0.2 c.c.) in methylated spirits (2 c.c.) after boiling for 20 minutes gave no solid material on standing. The unchanged starting material (0.45 g.) was recovered as a tar after evaporation of the solvent and was purified by dissolving in sodium carbonate solution and precipitating with dilute hydrochloric acid.

#### (B) Alkeline solution

N-benzoyl tyrosine (1 g.) was dissolved in a solution of caustic soda (0.2 g.) in water (1 c.c.) and 40% formaldehyde was added. After standing at room temperature for two weeks no solid material had orystallised. Evaporation of the solvent in vacuo over concentrated sulphuric acid left a sticky residue which was taken up in a little water, the solution filtered to remove a trace of solid material, and hydrochloric acid added to the filtrate until sold to Congo red. This caused precipitation of a white solid (0.6 g.), m.p. 160-165° (decomp.). Recrystallisation several times from water gave small plates m.p. 175-176° with decomposition. (Found: C, 62.8; H, 5.5; N, 4.2.  $C_{18}H_{19}O_{6}N$  requires C, 62.6; H, 5.5; N, 4.1).

1

Di-N-benzamidomethyl methylamine.

(XLIII,  $R = C_6H_5$ ,  $R' = CH_3$ -)

N-hydroxymethyl benzamide (5 g.) and a 23. solution of methylamine in glacial acetic acid (5 g.) were dissolved in glacial soctic acid (50 c.c.) and kept at a temperature of 75° for 45 minutes, after which the solvent was removed under reduced pressure at 40°. Water (20 c.c.) was adden to the oily residue and a small amount of insoluble matter removed (0.3 g.); this was shown to be benzamide. The solution was made alkaline to litmus with 2N ceustic soda and stood overnight at 0°, this causing a colourless oil to separate. The oil was taken up in a little alcohol and water added until the solution became turbid. On standing, crystals were deposited (1 g.), m.p. 120-124°. Recrystallisation from dilute alcohol gave long colourless prisms m.p. 127-128°. (Found: C, 68.8; H, 7.0; N, 14.1; molecular wt., 311, (in camphor). C<sub>17</sub>H<sub>19</sub>O<sub>2</sub>N<sub>3</sub> requires C, 68.7; H, 6.4; N, 14.1; molecular wt., 297).

Soluble in acetone, alcohol, benzene, hot carbon tetrachloride, ether and ethyl acetate. Insoluble in light petroleum and water.

Di-N-benzemidomethyl-n-butylemine.

 $(XLIII, R = C_{3}H_{5}, R' = C_{4}H_{9})$ 

(1) Frepared as above from N-hydroxymethyl benzemide
(2 g.) and n-butylemine (1 g.) in glacial acetic acid
(20 c.c.). Caustic soda produced a soft greasy mass
(2.25 g.) which after several recrystallisations from
alcohol gave colourless prisms (0.5 g.), m.p. 115<sup>0</sup>.
(Found: C, 71.1; H, 7.5; N, 12.4. C<sub>20</sub>H<sub>25</sub>O<sub>2</sub>N<sub>3</sub>
requires C, 70.8; H, 7.4; N, 12.4).

(2) A suspension of N-hydroxymethyl benzamide (2 g.) and n-butylamine (0.5 g.) in water (5 c.c.) was heated to 90-100° on a water bath for 12 hours. Throughout this time two phases were present. On standing, the lower oily phase solidified, giving a greasy material (2 g.). Recrystallisation twice from alcohol yielded colourless prisms (0.6 g.), m.p. 114-115° undepressed on mixing with a sample prepared by method (1).

Di-N-phenylacetamidomethyl methylamine.

(XLIII,  $R = C_6 H_5 \cdot C H_2 \cdot R^{\dagger} = C H_3 \cdot P_3$ 

To a 23 solution of methylamine in soctic acid (2 g., were added N-hydroxymethyl phenylacetamide (2 g.) and glacial soctic acid (20 c.c.) and the solution kept at 75° for 45 minutes. Evaporation of the solvent gave a colourless oil which on the addition of water (50 c.c.) yielded a colourless crystalline material (A), (1.2 g.). The crystals were removed and the filtrate made alkaline to litmus with 2N caustic sode. Standing at 0° overnight caused the formation of a crystalline material (B), (0.2 g.) which melted at 140-145°. Recrystallisation from dilute methylated spirits gave colourless prisms, m.p. 144°. (Found: C, 70.3; H, 7.1; N, 13.0.  $C_{19}H_{23}O_2N_3$  requires C, 70.2; H, 7.1; N, 12.9).

Compound (A) melted at 90-95°; recrystallisation from benzene yielded colourless needles, m.p. 98°. (Found: C, 63.8; H, 6.4; N, 7.0; molecular wt., 198 (in camphor).  $C_{11}H_{13}O_3N$  requires C, 63.8; H, 6.3; N, 6.8; molecular wt., 207). <u>N-acetoxymethyl phenylacetamide.</u> (XLIV,  $R = C_6H_5.CH_2$ -) A solution of N-hydroxymethyl phenylacetamide

(2 g.) in glacial acetic acid (20 c.c.) was heated to 75° for 30 minutes. Evaporation of the solvent at 40° under reduced pressure left a colourless oily residue which on the addition of water gave colourless prisms (1.5 g.), m.p. 90-95°. Recrystallisation from benzene raised the melting point to 98° which remained undepressed in a mixture with compound (A) of the previous experiment. Condensation with /3-naphthol under the usual conditions gave 1-phenylacetamidemothyl-2-naphthol in good yield. Di-N-phenylpropionamidomethyl methylamine.

(XLIII,  $R = C_0H_5$ ,  $CH_2$ ,  $CH_2$ ,  $R' = CH_3$ ) This was prepared in a similar manner to the phenylacetyl homologue from the N-hydroxymethyl phenylpropionamide (2 g.), a 20% solution of methylamine in acetic acid (0.86 g.) and acetic acid (20 c.c.). After evaporation, water precipitated solid (A), (1.2 g.). The filtrate on making alkaline gave (B), (0.3 g.), a greasy crystalline solid which on recrystallisation from dilute methylated spirits gave colourless plates melting at 118-119°. (Found: C, 71.2; H, 7.6; N, 12.1.  $C_{21}H_{27}O_{2}H_3$  requires C, 71.4; E, 7.7; N, 11.9).

Compound (A) melted at 55-62° and several orystallisations from a mixture of benzene and cyclohexane gave colourless prisms, m.p. 68-69°. (Found: C, 65.5; H, 6.8; N, 6.5.  $C_{12}H_{15}O_{3}H$  requires C, 65.2; H, 6.9; N, 6.3). This is N-acctoxymethyl phenylpropionamide which may also be prepared by treating hydroxymethyl phenylpropionamide with acctic acid. (LIV R =  $C_{6}H_{5}.CH_{2}.CH_{2}$ -)

All attempts to prepare di-N-phenylacetamidomethyl and di-N-phenylpropionamido methyl-butylamine (XLIII, R = C<sub>6</sub>H<sub>5</sub>.CH<sub>2</sub>-; C<sub>6</sub>H<sub>5</sub>.CH<sub>2</sub>.CH<sub>2</sub>-, R' = C<sub>4</sub>H<sub>9</sub>-) in either aqueous suspension or in acetic acid solution by methods previously described resulted in the isolation of only the free amide and the N-acetoxymethyl derivative. <u>Methylene bis piperidine.</u> (XI,  $-MR_{B} = -N < (CH_{B})_{5}$ )

40, aqueous formaldehyde (0.75 c.c.) was slowly added to piperidine (0.8 c.c.) whilst cooling in water. When the addition was complete, fused potassium carbonate was added which caused an oily layer to separate above the aqueous layer. This was removed, dried over fused potassium carbonate and distilled under reduced pressure giving a pale yellow oil (0.5 g.), b.p. 114°/10 m.m. Braun and Röver (Ber., 1903, <u>36</u>, 1196) give 131°/30 m.m. Ehrenberg (J. pr. Chem., 1887, (2), <u>36</u>, 117) gives 230°/ 760 m.m. (Found: N, 15.0. Calc. for C<sub>11</sub>H<sub>22</sub>N<sub>2</sub>, N, 15.4). <u>Fhenylacetylglycyl amidomethyl piperidine.</u>

(XLVI,  $R = C_{6}H_{5}.CH_{2}.CO.NH.CH_{2}$ ,  $-NR^{*}g = -N \leq (CH_{2})_{5}$ ) (1) 40% aqueous formaldehyde solution (0.3 c.c.) was slowly added to piperidine (0.3 c.c.) cooled in water. To the solution was added phenylacetylglycyl amide (0.5 g.) and alcohol (1.5 c.c.) and the mixture boiled for 4 hours under reflux. On standing overnight the crystalline product separated which was filtered and washed with ether. Recrystallisation from water yielded colourless plates (0.35 g.), m.p. 148<sup>o</sup>. (Found: 0, 66.1; H, 7.8; N, 14.5. 0<sub>16</sub>H<sub>23</sub>O<sub>2</sub>N<sub>3</sub> requires C, 66.4; H, 8.0; N, 14.5).

(2) Also prepared from methylene <u>bis</u> piperidine (0.5 g.) and phenylacetylglycyl amide (0.5 g.) in alcohol (1.5 c.c.) in a similar manner, (0.35 g.); m.p. 148°, undepressed in a mixture with compound prepared by method (1). Benzamidomethyl dibenzylemine.

(XLIV,  $R = C_{6}H_{5}$ ,  $R' = C_{6}H_{5}$ ,  $CH_{2}$ ) Prepared as above from dibenzylamine (2.5 g.), 40% formaldehyde (1.5 g.), benzamide (1 g.) and alcohol (5 o.c.). The orude product was a colourless oil which turned to a semi-solid material (3.2 g.) on soratching and standing in vacuo over concentrated sulphuric acid. Several recrystallisations from methylated spirits gave long colourless prisms (1.3 g.), m.p. 145-146<sup>D</sup>. (Found: C, 80.1; H, 6.8; N, 8.9.  $C_{22}H_{32}ON_{2}$  requires C, 80.0; H, 6.7; N, 8.5).

Phenylacetamidomethyl dibenzylamine.

 $(XLIV, R = R^{\dagger} = C_{6}H_{5}, CH_{2})$ 

Frepared similarly from 40% formaldehyde (0.8 g.), dibenzylamine (2 g.) and phenylacetamide (1 g.) in alcohol (2 c.c.). Greasy crystals (2 g.) were obtained which were recrystallised from methylated spirits as colourless prisms, m.p. 99°. (Found: N, 8.0. C<sub>23</sub>H<sub>24</sub>ON<sub>2</sub> requires N, 8.1).

#### Preparation of model peptides

Phthalylglycyl chloride was prepared using a modification of Gabriel's method. (Ber., 1907, 40, 2648). A suspension of powdered phthalyl glycine (40 g.) and phosphorus pentachloride (40 g.) in dry carbon tetrachloride (300 c.c.) was heated on a steam bath for 30 minutes until the evolution of hydrogen chloride had ceased. The remaining solid, a little phthalyl glycine, was filtered and the filtrate evaporated under vacuum leaving a light brown oil which solidified on cooling. The orude product (37 g.) was orystallised from a mixture of benzene and light petroleum (b.p. 60-80°) giving light brown needles, m.p. 83°. Gabriel (loc. oit.) gives m.p. 84-85°.

<u>Phthalyl-dl-alanyl chloride</u> was prepared by a similar method from phthalyl-dl-alanine (Gabriel, Ber., 1905, <u>38</u>, 634) in 93% yield, m.p. 71-72°. Gabriel (Ber., 1908, 41, 247) gives m.p. 73°.

The following general methods are given by McCillivray (Ph.D. Thesis, Sheffield University, 1951):

#### Phthalylglycyl morpholide

Fowdered phthalylglycyl chloride (29 g.) was added portionwise over a period of 20 minutes to an ice cooled and stirred solution of morpholine (50 g.) in dry carbon tetrachloride (300 c.c.). The contents of the flask were allowed to stand at room temperature for 20 minutes before filtering and washing with water to remove morpholine hydrochloride. The product (29 g.) was recrystallised from methylated spirits, yielding colourless prisms, m.p. 199-200° which was not depressed on mixing with an authentic sample.

Similarly prepared were:

<u>Phthalylglycyl diethylamide</u> from phthalylglycyl chloride (45 g.) and diethylamine (43 g.) in dry carbon tetrachloride (300 c.c.) yielding colourless prisms (21.5 g.) from methylated spirits, m.p. 150° undepressed in a mixture with an authentic sample.
<u>Phthalylglycyl ethylamide</u> from phthalylglycyl chloride (10 g.) and ethylamine (8 g.) in dry carbon tetrachloride (300 c.c.). Recrystallisation from methylated spirits yielded colourless needles (7.3 g.), m.p. 240°.
(Found: C, 62.2; H, 5.0; N, 12.0. C<sub>12</sub>H<sub>12</sub>O<sub>3</sub>N<sub>2</sub> requires C, 62.1; H, 5.2; N, 12.1). Phthalyl-dl-alanyl morpholide from phthalyl-dl-alanyl chloride (10 g.) and morpholine (8 g.) in dry carbon tetrachloride (100 c.c.). Recrystallisation from dilute methylated spirits gave colourless prisms (12.2 g.), m.p. 172<sup>0</sup>. (Found: C, 62.3; H, 5.5; N, 9.9. C<sub>15</sub>H<sub>16</sub>O<sub>4</sub>N<sub>2</sub> requires C, 62.5; H, 5.6; H, 9.7). Inthalyl-dl-alanyl distbylamide

Phthaly1-d1-slanyl chloride (12.4 g.) reacted in the usual manner with disthylamine (11 g.) in dry carbon tetrachloride (100 o.c.) gave a precipitate of disthylamine hydrochloride which was filtered and the filtrate concentrated to small bulk under reduced pressure. Cooling caused the product to orystallise from the solution. Recrystallisation from dilute methylated spirits yielded colourless hexagonal prisms (10 g.) melting at 85°. (Found: C, 65.5; H, 6.2; N, 10.2. C<sub>15</sub>H<sub>18</sub>0<sub>3</sub>N requires C, 65.7; H, 6.5; N, 10.2).

Removal of the phthalyl group was brought about as follows: (Ing & Manske, J.C.S., <u>1926</u>, 2348; Sheehan and Frank, J.A.C.S., 1949, <u>71</u>, 1856.) Glycyl morpholide hydrochloride

A solution of phthalylglycyl morpholide (5.9 g.) and 1.09 N alcoholio hydrazine (90 hydrazine hydrate in absolute alcohol), (21.5 c.c.) in absolute alcohol (100 c.c.) was boiled under reflux for 4g hours. After being allowed to cool to 40° the solvent was removed under reduced pressure, lesving a greasy residue. Acidification of the residue with 2N hydrochloric acid (50 c.c.) caused precipitation of phthalhydrazide, the reaction being completed by warming at a temperature of 50-55° for 10 minutes. On cooling, the white precipitate was removed and the filtrate evaporated to dryness at 45° under reduced pressure. The orude product, which was hygroscopic, was recrystallised from absolute alcohol yielding colourless prisms (2.6 g.), m.p. 103-104°. McGillivray (loc. cit.) gives 106°.

The same method was applied in the following preparations:

#### Glycyl diethylamide hydrochloride

Phthalylglycyl diethylamide (31 g.) and 1.04 N alcoholic hydrazine (135 c.c.) in absolute alcohol (670 c.c.) on boiling for 6 hours gave colourless prisms (17 g.) melting at 97-98°. McGillivray (loc. cit.) gives 101°.

#### Glycyl ethylamide hydrochloride

Inthalylglycyl ethylamide (10 g.) and 1.05 N alcoholic hydrazine (43 c.c.) in alcohol (200 c.c.) after 7 hours boiling gave colourless prisms of glycine ethylamide hydrochloride (4.1 g.), m.p. 128-130° after recrystallisation from alcohol. von Braun and Münch (Ber., <u>60</u>, 350) give m.p. 134°. (Found: Cl., 26.0. Calc. for  $C_4H_{11}$  ON Cl., Cl., 25.6).

#### dl-Alanyl diethylamide hydrochloride

Fbthalyl-dl-alanyl diethylamide (9.8 g.) and 1.05 N alcoholic hydrazine (36 c.c.) in alcohol (100 c.c.) on boiling for 2 hours gave a greasy material which was purified by precipitation with ether from a concentrated alcoholic solution. The product (4.8 g.), colourless needles, melted at 136°. (Found: Cl., 20.5.  $C_{7}H_{17}ON_{2}Cl$  requires Cl., 19.7).

<u>henylacetylglycyl morpholide.</u> (McGillivray, loc. cit.) (LII, R = C<sub>GH5</sub>. CH<sub>2</sub>-, R' = H,  $-N_{D''}^{R''} = -N < (CH<sub>2</sub>)_4 = 0$ )

Thenylacetyl obloride (10.6 g.) was added portionwise over a period of 30 minutes to an ice cooled and stirred mixture of glycyl morpholide hydrochloride (9 g.), magnesium oxide (9 g.) and water (80 o.c.). When the addition was complete the stirring was continued for a further 15 minutes followed by standing at room

106.

temperature for half an hour. The solid material, consisting of excess magnesium oxide and the reaction product, was filtered, stirred with water and the slurry made acid to Congo red with concentrated hydrochloric acid. The insoluble product was removed and washed with water. Recrystallisation from alcohol yielded colourless needles (8.2 g.), m.p. 170°, not depressed on mixing with an authentic sample.

The above method was used for the following model peptides:

Thenylaoetylglycyl diethylamide. (McGillivray, loc. cit.)

(LII,  $R = C_{6}H_{5}$ ,  $CH_{2}$ ,  $R^{*} = H$ ,  $R^{*} = C_{2}H_{5}$ ,  $R^{***}$ )

Glycyl diethylamide hydrochloride (6.2 g.); phenylacetyl chloride (7 g.); magnesium oxide (6 g.); water (30 c.c.). The product (4.8 g.) was recrystallised from dilute methyl alcohol giving colourless prisms, m.p. 87-89° which was not depressed on mixing with an authentic sample.

### Phenylacetylglycyl ethylamide.

(LII,  $R = C_{6}H_{5}, CH_{2}, R' = R'' = H, R''' = C_{2}H_{5}$ )

Phenylacetyl chloride (4.3 g.); glycyl ethylamide hydrochloride (3.6 g.); magnesium oxide (3.2 g.); water (25 c.c.). The product (5.6 g.) was reorystallised from dilute methyl alcohol, giving colourless plates, m.p. 170°. (Found: C, 65.2; H, 7.3; N, 12.5. C<sub>12</sub>H<sub>16</sub>O<sub>2</sub>N<sub>2</sub> requires C, 65.5; H, 7.3; N, 12.7).

Phenylacetyl-dl-alanyl diethylemide.

(LII,  $R = C_{6}H_{5}$ ,  $CH_{2}$ ,  $R' = CH_{3}$ ,  $R'' = R''' = C_{2}H_{5}$ ) Phenylaoetyl chloride (4 c.c.); dl-aldnyl diethylamide hydrochloride (4.3 g.); magnesium oxide (3 g.); water (25 o.c.). The product (5.7 g.) was recrystallised from dilute methyl alcohol in colourless prisms, m.p. 116°. (Found: C, 68.7; H, 8.5; N, 10.3.  $C_{15}H_{22}O_{2}N_{2}$  requires C, 68.7; H, 8.4; N, 10.7). Benzoylglyeyl morpholide. (LII,  $R = C_{6}H_{5}$ -, R' = H,  $-N(R'')R''' = -N \leq (CH_{2})_{4} \geq 0$ )

A mixture of glycyl morpholide hydrochloride (2.3 g.); benzoyl chloride (2.8 g.) and sodium bicarbonate (42 g.) in water (25 o.c.) was stirred until a solid material separated. The product was recrystallised from dilute methanol in colourless needles (1 g.), m.p. 150°. (Found: C, 63.2; H, 6.6; N, 10.9. C<sub>13</sub>H<sub>16</sub>O<sub>3</sub>N<sub>2</sub> requires C, 62.9; H, 6.5; N, 11.3). Treatment of model peptides with formaldehyde

(1) Aqueous potassium carbonate.

Conditions which gave hydroxymethyl primary amides (Einhorn, Annalen, 1905, <u>343</u>, 207) had no effect on the model peptides.

### (2) Potassium carbonate in dioxan.

A solution of phenylacetylglycyl morpholide (0.5 g.) and potassium carbonate (0.2 g.) in 40% aqueous formaldehyde (3 c.c.) and dioxan (4 c.c.) was kept in a water bath at 60° for half an hour. After standing for 9 hours at room temperature no solid material had crystallised. Concentration under vacuum yielded the starting product.

(3) Aqueous hydrochloric acid.

A suspension of phenylacetylglycyl morpholide (0.5 g.) in 40% formaldehyde (1 c.c.), water (2 c.c.) and concentrated hydrochloric acid (0.2 c.c.) was warmed in a water bath. After 5 minutes some undissolved material was filtered and the filtrate on cooling deposited colourless crystals. Evaporation of the mother liquors under reduced pressure gave a third crop. Each fraction was found to be the starting material.

. .

## (4) Alcoholic hydrochloric acid.

A solution of phenylacetylglycyl morpholide (0.5 g.) in 40% formaldehyde (3 c.c.), absolute alcohol (4 o.c.) and concentrated hydrochloric acid (0.2 c.c.) was kept at 60° for 5 hours. On standing overnight, orystals of the starting material were deposited. Evaporation of the mother liquors to dryness gave a small quantity of a light brown oil from which a solid separated. The solid on washing with alcohol was found to be a further quantity of starting material; the oil smalt strongly of phenyl acetic acid and when dissolved in 2N caustic soda, had the odour of an amine.

(5) A similar treatment to (4) using dry dioxan in place of alcohol, gave the same result. In some cases the solid material formed as a gelatinous mass which had to be separated by centrifuge. Increasing the quantity of formaldehyde up to five times had no effect on the result.

(6) Formic acid.

 $40_p$  aqueous formaldehyde (1.2 g.) at  $60^\circ$  was added to a solution of phenylacetylglycyl morpholide (0.5 g.) in formic acid (3 g.) also at  $60^\circ$  and the mixture kept at that temperature for 1½ hours. The clear solution was then poured into water (25 c.c.) which on standing did not deposit any solid material. Concentration under vacuum at 40° produced, on standing overnight, a crop of crystals (0.45 g.) which was found to be the pure starting material.

#### (7) Treatment with polyoxymethylene in pyridine.

Phenylacetylglycyl morpholide (0.5 g.) was heated in an open tube with polyoxymethylene (0.1 g.) and pyridine (1.5 c.c.) to 120-130° for 30 minutes. On cooling, a solid separated which was removed and washed with ether. Addition of ether to the mother liquors gave a second fraction. A third fraction was obtained after removal of the ether by making the pyridine solution acid to Congo red with dilute hydrochloric acid and concentrating under reduced pressure. The solid which separated was filtered and washed with ether. Mixed melting points showed these three fractions to be the starting material (total weight, 0.48 g.).

The same material was recovered even after boiling under reflux for 5 hours.

(8) <u>Alkaline treatment followed by (3-naphthol.</u> Containing os, model PEPTIDE The solution from (1), after warming, was treated with (3-naphthol (0.5 g.) and concentrated hydrochloric soid (0.2 c.c.) and the mixture boiled in alcohol (3 c.c.) for 20 minutes. On cooling, two layers separated and the top layer was removed. Further standing caused solids to orystallise from both layers. Top layer (A); bottom layer (B).

- (A) Recrystallisation from alcohol gave the starting material. Water on the mother liquors produced a crystalline solid melting at 190°, undepressed in a mixture with methylene <u>bis</u> (3-naphthol.
- (B) Recrystallisation from alcohol gave the starting . material and water on the filtrate gave methylene <u>bis</u> (3-naphthol.
- (9) Alkaline treatment followed by 3-nephthol, hydrolysis and treatment with p-toluene sulphonyl obloride.

Repeated as for experiment (8) up to boiling with  $\beta$ -naphthol. On cooling, a dark red oil separated which solidified on standing overnight. The dark red crystals were dissolved in alcohol (5 c.c.), concentrated hydrochloric sold (2 c.c.) was added and the solution boiled for 3 hours. Cooling caused a further dark red oil to separate which, on standing overnight, solidified to a glass. (Solid A). The supernatant liquid was decanted and diluted with water; this precipitated an oil which solidified on standing. (Solid B). The supernatant liquid was again decanted and the addition of 2N caustic soda to the acid solution did not produce a precipitate. p-Toluene sulphonyl chloride (0.5 g.) in a few c.c. acetone was now added and the solution warmed in a water bath for a minute and kept alkaline to litmus by the addition of 2N caustic soda. Standing a day caused a few needle-like crystals of p-toluene sulphonyl chloride to separate; acidification produced no further material.

- <u>Solid A.</u> Dissolved in 2N caustic soda and re-precipitated with acid. Sodium fusion test on the solid gives negative result for nitrogen. The acid filtrate was treated with p-toluene sulphonyl chloride but yielded no derivative.
- Solid B. Treated in a similar way to Solid A likewise gave a negative result.

(10) Experiments (1) to (6) were performed on other model peptides which included: phenylacetylglycyl diethylamide, phenylacetylglycyl ethylamide and phenylacetyl-dl-alanyl diethylamide. In no case was any positive evidence of reaction obtained.

(11) Experiments (1), (8) and (9) were repeated using N-ethyl benzamide in place of phenyleoctylglycyl morpholide, also with negative results.

# Estimation of free formaldehyde present after treatment

of model peptides.

In acid solution. The model peptide (0.5 g.) was dissolved in water (about 50 c.c.) by warming. To the cooled solution was added standard aqueous formaldehyde (10 c.c., containing 0.1905 g. formaldehyde) and concentrated hydrochloric acid (5 c.c.) and the volume made up to 100 c.c. with water. Samples (10 c.c.) were analysed periodically for free formaldehyde using Brady's reagent (see p.116).

In alkaline solution. To a solution of the model peptide (0.5 g.) in water (about 80 c.c.) was added standard formaldehyde solution (10 c.c., containing 0.1905 g. formaldehyde) and potassium carbonate (0.02 g.) and the volume made up to 100 c.o. Aliquot portions (10 c.c.) were analysed as before for formaldehyde after various time intervals.

Compounds treated in this way included ethyl benzamide and phenylacetylglycyl diethylamide and in neither case was there any uptake of formaldehyde detected even after having stood in contact at room temperature for 21 days.

## Stability of formaldehyde derivatives.

Brady's reagent (Brady, J.C.S., <u>1931</u>, 757) was prepared by dissolving 2:4-dinitrophenyl hydrazine (4 g.) in warm 2N hydrochloric acid (1 litre). On cooling, a trace of formaldehyde was added to give a slight precipitate of the 2:4-dinitrophenyl hydrazone (D.N.F.). The reagent was allowed to stand at room temperature for 24 hours and after removal of the solid matter, was ready for use.

Determinations of the rate of precipitation of the D.N.P. by 0.2% formaldehyde (10 c.c.) from Brady's reagent (50 c.c.) showed that after being in contact for 15 minutes 99.9% of the total formaldehyde obtainable after 24 hours was precipitated as theD.N.P., hence it was considered that 15 minutes would be sufficient time to allow for precipitation in the following determinations.

It was found that prolonged contact (7 days) of a 0.2, formaldehyde solution with 2N hydrochloric acid or a 0.08, solution of potassium carbonate had no effect on the amount of D.N.P. precipitated after 15 minutes. In the presence of N caustic soda, a decrease in the formaldehyde detectable is observed after 48 hours. It was also found that the solubility of the D.N.P. in 2N hydrochloric acid at room temperature is 0.5 m.g./10 c.c., hence errors due to solubility will be negligible.

# Dissociation of formaldehyde derivatives in alkali. (1) Hydroxymethyl amides.

A weighed sample of hydroxymethyl amide (0.5 g.) was dissolved in water (40 c.c.) by warming. After cooling, potassium carbonate (0.02 g.) was added and the volume made up to 50 c.c. Aliquot samples (10 c.c.) were periodically removed and analysed for free formaldehyde with Brady's reagent. The precipitated D.N.P. was allowed to stand for 15 minutes, then filtered in a sintered glass crucible and dried at 80° to constant weight. Free formaldehyde was expressed as a percentage of the total available and the equilibrium constant was calculated from the amount present at equilibrium.

The following is a sample result for hydroxymethyl benzamide:

Weight of	hydroxymethyl amide	#	0.5429 g.
Weight of	potassium carbonate	=	0.02 8.
Volume of	solution	8	50 0.0.
Samples te	ken	2	10 c.c.

116.

Time after mixing (hrs.)	5	17	51	120	15 days
Wt. of D.N.F. precipitated (g.)	0.0387	0.0624	0.0709	0.0731	0.0734
% Totel formaldehyde	23.6	38.1	43.3	44.5	44.8

l g. D.N.P. = 0.1316 g. formaldehyde

% formaldehyde =

Wt. of D.N.P. X	0.1316 ×	molecular wt. hydroxymethyl	
amide in solution		molecular wt. formaldehyde	10

Equilibrium constant 
$$K_0 = \frac{1}{V} \cdot \frac{\frac{W_f^2}{MW_f^2}}{\frac{W_a}{MW_f}} = \frac{\frac{2.8 \times 10^{-5}}{2.8 \times 10^{-5}}$$

Where V = volume of sample (10 c.c.)

Wr = wt. of formaldehyde in equilibrium mixture.

"a = wt. of hydroxymethyl amide originally in sample.

MW, = molecular wt. of formaldshyde.

MM = molecular wt. of hydroxymethyl amide.

# (2) Ethers and this ethers of hydroxymethyl mides and

## N-acetoxymethyl phenylacetamide.

A weighed quantity of material (0.3 - 0.5 g.)

was suspended in N caustic soda (50 c.c.) and the suspension shaken periodically. Aliquot samples (10 c.c.) were made acid with concentrated hydrochloric acid, then analysed for free formaldehyde in the usual manner. Owing to the insolubility of the derivatives and the occurrence of the Cannizzaro reaction of formaldehyde at this pH, the above method will only give a rough comparison of the stability of the compounds used.

(3) Alkali has no effect on cyclic methyleneimines, methylene <u>bis</u> secondary amines and amine-hydroxymethyl amide condensation products since complete recovery of the above compounds was obtained after having been in contact with N caustic soda at room temperature for 3 days.

# Uptake of formaldehyde by amides in alkaline solution.

To a solution of an amide (0.5 g.) and potassium carbonate (0.02 g.) in water (about 80 c.c.) was added standard formaldehyde solution (10 c.c. containing 0.255 g. formaldehyde as estimated by Brady's reagent) and the total volume made up to 100 c.c.. Samples (10 c.c.) were taken after varying intervals and analysed for free formaldehyde as before. From the value obtained when the solution had reached equilibrium, the reciprocal of the equilibrium constant was calculated.

$$\frac{1}{R_{0}} = \frac{1}{V} \cdot \frac{w_{f} \cdot \left[\frac{w_{f}}{MW_{f}} - \left(\frac{w_{f} \cdot \dots \cdot w_{f} \cdot \cdots}{MW_{f}}\right)\right]}{w_{f} \cdot \dots \cdot w_{f} \cdot \cdots}$$

Where V = volume of sample (10 c.c.)

w = wt. of amide originally in sample.
 w i = wt. of formaldehyde originally in sample.
 w i = wt. of free formaldehyde in sample.
 Mw = molecular wt. of amide.
 Mw = molecular wt. of formaldehyde.

## Dissociation of formaldehyde derivatives in soid.

# (1) Hydroxymethyl amides and acetoxymethyl

#### phenylacetamide.

A solution (50 c.c.) of hydroxymethyl amide

(0.5 g.) was made up in 2N hydrochloric acid and aliquot samples (10 c.c.) were analysed for formaldehyde as previously described. The estimation was complicated by precipitation of the methylene <u>bis</u> amide which was filtered before sampling. A freshly prepared acid solution was heated for 15 minutes on a water bath with Brady's reagent and the D.N.F. which crystallised on cooling was weighed. This gave a value of about 90, of the total formaldehyde available.

The determination at room temperature was repeated with acctoxymethyl phenylacetamide which took about 3 hours to completely dissolve and which precipitated only a trace of methylene <u>bis</u> amide even after 16 days.

# (2) Methylene bis amines, cyclic methyleneimines and hydroxymethyl amide-amine condensation products.

(A) To a weighed sample (0.1 g.), 2N hydrochloric acid was rapidly added and after standing for a specified time period, Brady's reagent was added (50 c.c.) and free formaldehyde determined.

(B) To a weighed sample (0.1 g.) suspended in water (10 c.c.), 2 equivalents of hydrochloric acid (10 c.c.) were added dropwise over a period of 30 minutes followed by Brady's reagent (50 c.c.). Free formaldehyde was estimated as the D.N.P. as usual. Dissociation of formaldehyde derivatives in neutral

#### solution.

Ethers, acetoxy derivatives and secondary amine

derivatives of hydroxymethyl amides do not give formaldehyde detectable with Brady's reagent on boiling with water. Hydroxymethyl amide-primary amine derivatives rapidly release formaldehyde on boiling with water.

# Results

Dissociation of hydroxymethyl amides in alkaline solution.

Hydroxymethyl amide	5 hrs.	17 hrs.	51 hrs.	120 hrs.	212 hrs.	15 days	Ko
Benzemide	23.6	38.1	43.3	44.5	-	44.8	2.8 x 10 <sup>-5</sup>
Benzamide (0.04 g. K <sub>2</sub> CO <sub>3</sub> )	33.5	39.9	40.4	42.3	-	42.2	-
Phonyl- acetamide	-	37.7	-	42.5	42.2	-	2.3 x 10 <sup>-5</sup>
	54	98	142	21		Y	

age (	of '	tot	al f	ormal	dø	hyde

	54 hrs.	98 hrs.	142 hrs.	21 days	Ko
Fhenylacetyl glycyl amide	56.1	59.5	59.8	59.5	8.1 x 10 <sup>-5</sup>
Fhenylacetyl alanyl amide	49.5	53.3	53.8	53.2	7.3 x 10 <sup>-5</sup>
	26 hrs.	-	115 hra.	21 days	]
Succinamide	6.8	9,4	9.9	10.0	

Amides and formaldehyde in alkaline solution

	Time taken to reach equilibrium	1 Ka
Benzamide	48 hrs.	$1.6 \times 10^{-5}$
Fhenylacetyl- glycyl amide	70 hrs.	4.5 x 10 <sup>-5</sup>

# In suspension at room temperature with caustic soda

	48 hrs.	9 days
R.CO.NH.CH2.O.CO.CH3 (N. NaOH)	19.1	22.3
R'.CO.NH.CH2.O.C2H5 (N. NBOH)	14.9	55.8
R'.CO.NH.CH2.S.C2H5 (N. NaOH)	none	19.0
R'. CO. NH. CH2. S. C2H5 (2N. NaOH)	15.1	

# In acid solution

١

氰

H

Æ

麗

Hydroxymethyl amide	20 hrs.	50 hrs.	112 hrs.	250 hrs.	16 days	21 days	Heating
Benzam1 de	18.3	35.4	41.6	43.1	-	-	91.2
Phenylacetyl glycyl amide	8.8	-	30.4	40.7	-	-	91.8
Succinamide	10.1	19.1	24.5	-	-	37.8	-
Acetoxymethyl phenyl- acetamide	13.8	24.3	44.8	65.0	73.0	-	-

R = C<sub>6</sub>H<sub>5</sub>.CH<sub>2</sub>-

R' = C6H5.CH2.CO.NH.CH2-

122.

		2N cochlo l rapi		2 equivalents
	5 mins.	l hr.	5 hrs.	of hydrochloric acid over 30 minutes
(C6H5.CH2.N=CH2)3	18.3	27.4	-	59.5
[(C <sub>6</sub> H <sub>5</sub> . CH <sub>2</sub> ) <sub>2</sub> N] <sub>2</sub> CH <sub>2</sub>	-	20.5	-	86.4
(C6H5.CO.NH.CH2)2N.C4H9	none	-	16.5	none
C <sub>6</sub> H <sub>5</sub> .CO.NH.CH <sub>2</sub> .N.(C <sub>7</sub> H <sub>7</sub> ) <sub>2</sub>	none	•	none	none